Halifax Harbour Water Quality Monitoring Program Quarterly Report #8 (21 March 2006 to 13 June 2006)

Prepared for:

# **Jacques Whitford Limited**

Prepared by:

AMEC Earth & Environmental 32 Troop Ave. Dartmouth, Nova Scotia B3B 1Z1 Ph: (902) 468-2848 Fax: (902)

30 April 2009

#### DISCLAIMER

In conducting this study and preparing this report, AMEC has applied due diligence commensurate with normal scientific undertaking of a similar nature. In no event shall the consultant, its directors, officers, employees or agents be liable for any special, indirect or consequential damages, including property damage or loss of life, arising out of the use, interpretation or implementation of the data or any information enclosed in the report by any party, including without limitation, loss of profit, loss of production, loss of use, costs of financing, and liability to others for breach of contract.

#### PREFACE

The Halifax Harbour Water Quality Monitoring Project (HHWQMP) is an ongoing project, part of the Halifax Harbour Solutions Project (HRM and JWEL, 2002). It commenced in June 2004, before any of the proposed sewage treatment changes were put into effect, and is slated to continue for a year following the commission of the final plant (June 2009). The project is based on weekly sampling at over 30 sites located from the Bedford Basin to the Outer Halifax Harbour. Water samples taken at 1 m and 10 m depths are analyzed for a range of parameters. In addition, continuous profiles of basic hydrographic properties (salinity, temperature and density), dissolved oxygen and fluorescence are collected. The sample and profile data are presented in weekly reports along with ancillary data including water level, wind, rainfall and other parameters. The weekly reports are generated as inserts into a binder (JWEL and COA, 2004). The detailed datasets are also archived to CD and provided to the client. A detailed description of the program is contained in the introduction section of the report binder.

The weekly data sets are reviewed on a quarterly basis (13 weeks). The main objective of the quarterly reports is to summarize and evaluate the weekly data sets in terms of water quality objectives and concerns. The quarterly report also provides an opportunity to review the effectiveness of various aspects of the program and recommend changes that will improve the program. Project reports and data are available on the Halifax Regional Municipality (HRM) website: <u>http://www.halifax.ca/harboursol/waterqualitydata.html</u>

The HHWQMP program involves an extensive network of personnel including boat operators, field technicians, laboratory technicians and their associated equipment and procedures. The study team also includes managers, oceanographers and water quality experts. The routines, procedures, report and data archive formats are evolving as the project proceeds. These are documented in the project report binder. i

# **Table of Contents**

| L | ist of F   | igures                                 | iv  |
|---|------------|--|-----|
| L | ist of T   | ables                                  | vi  |
| 1 | Intr       | oduction                               | .1  |
| 2 | Wee        | ekly Reporting                         | .1  |
| 3 | San        | pling Program                          | . 1 |
|   | 3.1        | Sampling Order                         | . 2 |
|   | 3.2        | Sampling Bias                          | . 6 |
|   | 3.2.       | 1 Time of Day                          | . 6 |
|   | 3.2.2      | 2 Water Levels                         | . 7 |
|   | 3.2.       | 3 Precipitation                        | 11  |
|   | 3.3        | Program Changes                        | 12  |
|   | 3.4        | Supplemental Samples                   | 12  |
|   | 3.5        | Sampling Protocol                      | 12  |
| 4 | Wat        | ter Quality Results and Discussion     | 12  |
|   | 4.1        | Fecal Coliform                         | 12  |
|   | 4.1.       |  |     |
|   | 4.1.       |  |     |
|   | 4.2        | Ammonia Nitrogen                       |     |
|   | 4.3        | Carbonaceous Biochemical Oxygen Demand |     |
|   | 4.4        | Total Suspended Solids                 |     |
|   | 4.5        | Total Oils and Grease                  |     |
|   | 4.6        | Metals                                 |     |
|   | 4.7        | Profile Data                           |     |
|   | 4.7.       |  |     |
|   | 4.7.2      | 1 0                                    |     |
|   | 4.7.       |  |     |
|   | 4.8        | Supplemental Samples                   |     |
| 5 | Ann        | ual Summary                            | 32  |
|   | 5.1        | Hydrographic Data                      | 37  |
|   | 5.1<br>5.2 | Fluorescence                           |     |
|   | 5.2        | Dissolved Oxygen                       |     |
|   | 5.3.       |  |     |
|   | 5.3.       |  |     |
|   | 5.4        | Fecal Coliform                         |     |
|   | 5.5        | Ammonia Nitrogen                       |     |
|   | 0.0        |  | 51  |

|   | 5.6 | Total Suspended Solids   |  |
|---|-----|--------------------------|--|
|   | 5.7 | Metals                   |  |
| 6 | Su  | mmary and Action Items   |  |
|   | 6.1 | Reporting                |  |
|   | 6.2 | Sampling Program         |  |
|   | 6.3 | Water Quality Parameters |  |
| 7 | Re  | ferences                 |  |

# List of Figures

| Figure 1.  | Halifax Inlet Sample Locations  |
|------------|---|
| Figure 2.  | Temporal sampling distribution by site over entire program. Red markers denote points from 21 March 2006 to 13 June 20067 |
| Figure 3.  | Probability distribution of water levels in Halifax, March to June 2006   |
| Figure 4.  | Water level distribution at each site during sampling 21 March 2006 to 13 June 2006. Note: MS = Missed samples            |
| Figure 5.  | Probability distribution of cumulative 72 hour rainfall, 21 March 2006 to 13<br>June 2006                                 |
| Figure 6.  | Fecal coliform geometric means (cfu/100mL), 21 March 2006 to 13 June 2006.  |
| Figure 7.  | Mean and maximum value of ammonia nitrogen (X10 mg/L) over all eighth quarter samples                                     |
| Figure 8.  | Mean and maximum values of total suspended solids (mg/L) over all eighth quarter samples                                  |
| Figure 9.  | Comparison of BBPMP and HHWQMP temperature data from Station G2 (1 January 2006 to 13 June 2006)                          |
| Figure 10. | . Comparison of BBPMP and HHWQMP salinity data from Station G2 (1<br>January 2006 to 13 June 2006)                        |
| Figure 11. | . Comparison of BBPMP and HHWQMP fluorescence data from Station G2 (1 January 2006 to 13 June 2006)                       |
| Figure 12. | . HHWQMP dissolved oxygen data from Station G2 (1 January 2006 to 13 June 2006)   |
| Figure 13  | . HHWQMP temperature and salinity data from Station G2 (21 June 2005 to 13 June 2006)                                     |
| Figure 14  | . HHWQMP dissolved oxygen and florescence data from Station G2 (21 June 2005 to 13 June 2006)                             |
| Figure 15. | . HHWQMP dissolved oxygen data from Station G2 (June 21, 2005 to June 13, 2006)   |
| Figure 16  | . Fecal coliform geometric means (cfu/100mL), 21 June 2005 to 13 June 2006.   |
| Figure 17  | . Fecal coliform geometric means (cfu/100mL), summer 2005 (21 June 2005 to 14 September 2005)                             |
| Figure 18  | . Fecal coliform geometric means (cfu/100mL), fall 2005 (20 September 2005 to 13 December 2005)                           |

| Figure 19 | . Fecal coliform geometric means (cfu/100mL), winter 2006 (20 December 2005 to 14 March 2006)                                     |
|-----------|---|
| Figure 20 | <ul> <li>Fecal coliform geometric means (cfu/100mL), spring 2006 (21 March 2006 to 13 June 2006). Duplicate of Figure 6</li></ul> |
| Figure 21 | . HHWQMP Bedford Basin Fecal Coliform Concentration (21 June 2005 to 13<br>June 2006)   |
| Figure 22 | . HHWQMP Inner Harbour Fecal Coliform Concentration (21 June 2005 to 13<br>June 2006)   |
| Figure 23 | . HHWQMP Northwest Arm Fecal Coliform Concentration (21 June 2005 to 13<br>June 2006)   |
| Figure 24 | . HHWQMP Outer Harbour Fecal Coliform Concentration (21 June 2005 to 13<br>June 2006)   |

# List of Tables

| Table 1. | Summary of measured parameters as of 13 June 2006  | 4  |
|----------|--|----|
| Table 2. | Sample collection order (green sites are CTD only, blue indicates no CTD da red indicates sample only) |    |
| Table 3. | 30 day geometric mean (number of samples) of 1 m fecal coliform concentrations (CFU/100 ml)            | 16 |
| Table 4. | 30 day geometric mean (number of samples) of 10 m fecal coliform concentrations (CFU/100 mL).          | 17 |
| Table 5. | Ammonia Nitrogen summary (mg/L)  | 19 |
| Table 6. | Summary of TSS Data (mg/L)   | 21 |
| Table 7. | 30 day geometric mean (number of samples) of 1 m fecal coliform concentrations (MPN/100 ml)            | 45 |
| Table 8. | 30 day geometric mean (number of samples) of 10 m fecal coliform concentrations (MPN/100 mL).          | 46 |
| Table 9. | Annual Summary of 1 m Ammonia Nitrogen   | 51 |
| Table 10 | Annual Summary of 10 m Ammonia Nitrogen  | 52 |
| Table 11 | . Annual summary of 1 m TSS values   | 53 |
| Table 12 | Annual summary of 10 m TSS values  | 54 |
| Table 13 | . Zinc levels in quarters five and six (until 23 November 2006)  | 56 |
| Table 14 | . Manganese levels in quarters five and six (until 23 November 2006)                                   | 57 |
| Table 15 | . Chromium levels in quarters five and six (until 23 November 2006)                                    | 57 |
| Table 16 | . Cadmium levels in quarters five and six (until 23 November 2006)                                     | 58 |
| Table 17 | . Copper levels in quarters five and six (until 23 November 2006)                                      | 58 |
| Table 18 | . Lead levels in quarters five and six (until 23 November 2006)  | 58 |
| Table 19 | . Nickel levels in quarters five and six (until 23 November 2006)                                      | 58 |
| Table 20 | . High resolution Copper analysis (30 August 2005)   | 58 |
|          |  |    |

### 1 Introduction

This quarterly report is a summary of Halifax Harbour Water Quality Monitoring Project (HHWQMP) data collected from 21 March 2006 to 13 June 2006 (weekly reports 92 to 104). The data for the period are discussed in terms of compliance/exceedence of applicable water quality guidelines (Halifax Harbour Task Force, 1990), and how they affect recommendations for program modification. An emphasis in this report is a continued assessment of the efficacy of the sampling program and of the potential introduction of systematic sampling bias in the data. This is a necessary step in the more detailed statistical analysis of the data that can occur subsequently. In this report, the data from the center of Bedford Basin (Station G2) is also compared with data collected at a nearby site by the Bedford Basin Phytoplankton Monitoring Program (BBPMP), a project involving scientists with the Department of Fisheries and Oceans at Bedford Institute of Oceanography. This report discusses the eighth quarter, but includes an annual summary. Every fourth quarterly report includes an annual summary of data and trends over the previous four quarters. In the interest of making the quarterly reports useful as a stand alone document, there is a significant amount of repetition of background information among the quarterly reports.

# 2 Weekly Reporting

The basic weekly report format is discussed in detail in the introduction of the project report binder and in Quarterly Report #1 (QR1, JWL and COA, 2004). Slight modifications and enhancements to the weekly reports continue to be made as experience dictates. In this quarter there have been no changes to the weekly reports.

From time to time, errors are discovered in the weekly reports after they have been issued. In addition, the sampling program is modified periodically, necessitating changes in the weekly reports. An Errata/Changes section is included in the Introduction section of the report binder and is updated on a quarterly basis. This documents any issues which could affect the interpretation of the data, as well as documenting changes in the data collection or analysis.

# 3 Sampling Program

Survey sampling is conducted on a weekly basis from one of several vessels, operated by Connors Diving Services Ltd., based at the Armdale Yacht Club. The details of the sampling program are discussed in the introduction section of the project report binder and QR#1. The locations of the 34 regular sampling sites are included for reference in Figure 1. These sites are a combination of historically occupied sites (Jordan, 1972), some project specific sites and identified recreational (yacht club/beach) sites. Sampling involves the collection of continuous profile data and discrete water samples at 1 and 10 m water depth. The level of analysis varies from site to site: CTD only (CTD only sites);

CTD and coliform bacteria (Coliform stations); or CTD, Bacteria, and additional contaminant analysis (Chemistry stations). The additional sampling at the Chemistry sites occurs on a bi-weekly basis. In addition to the regular sites, Figure 1 includes a sample site in Dartmouth Cove, established in response to public concern. At this site, a 1 m water sample and profile data are obtained. The water sample is analyzed for the full suite of parameters. This site is sampled once a month during the summer. A summary of the sampling and analysis schedules and relevant established criteria in place at the end of eighth quarter (13 June 2006) are in Table 1. There have been no changes to the sampling for this quarter. This table indicates that there are several analyses, including TOG and metals, which are now performed only for "supplemental samples". The "supplemental sample" procedure that has been established allows water samples to be taken at additional sites, based on visual observations, at the discretion of the field team. During this quarter, no chemistry stations were missed, six bacteria stations were missed (1 and 10 m depths), for a total of twelve missed bacterial samples and five CTD profiles were missed. The bacteria stations were missed due to environmental conditions (i.e. fog and waves), and on one occasion due to the sampler breaking down. The CTD profiles were missed due to user and/or instrument error. The specifics of the missed stations are described in the weekly reports. During this quarter, four stations (DYC, F2, HC, and SYC) were sampled for Winkler titration for a total of seven samples. (How do I know this)

#### 3.1 Sampling Order

Sampling generally occurs on Tuesday, with Wednesday and Thursday as contingency days. Every week the sampling order is varied to minimize biasing the collected data with respect to known diurnal variations in sewage load and sunlight. A variable circuit is used that results in 'quasi' random sampling, subject to certain operational constraints. This procedure is discussed in QR#1. The sampling order for each week in the eighth quarter is presented in Table 2.

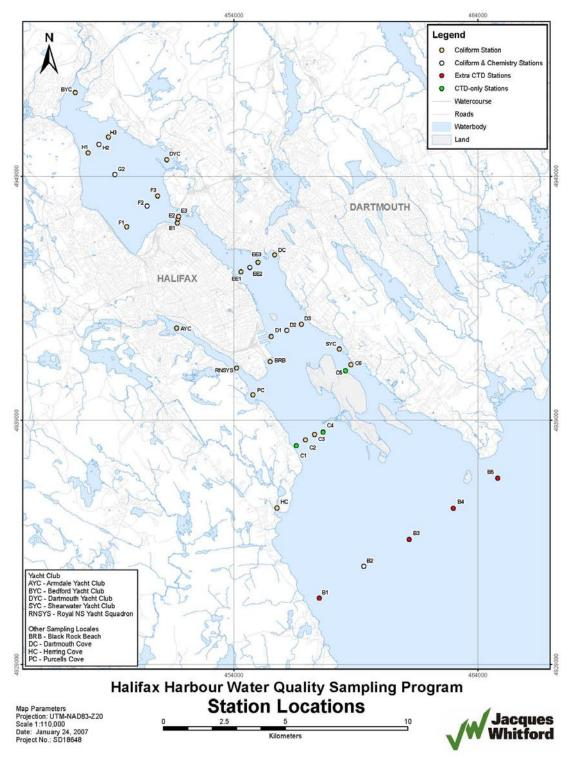


Figure 1. Halifax Inlet Sample Locations

|                      | E       | QL                | Harbour<br>Task    |                       | Sampling                      |                       |
|----------------------|---------|-------------------|--------------------|-----------------------|-------------------------------|-----------------------|
|                      | value   | units             | Force<br>Guideline | Water Use<br>Category | Stations<br>(refer to Fig. 1) | Sampling<br>frequency |
| Profile Data         |         |                   |                    |                       | All                           | weekly                |
| Salinity             | n/a     | PSU               | n/a                | n/a                   | 7.11                          | Weekly                |
| Temperature          | n/a     | C°                | n/a                | n/a                   |                               |                       |
| Chlorophyll a        | n/a     | mg/m <sup>3</sup> | n/a                | n/a                   |                               |                       |
| ernerepriyir a       | n/ a    | ing/iii           | 8                  | SA                    |                               |                       |
| Dissolved Oxygen     | n/a     | mg/L              | 7                  | SB                    |                               |                       |
| 55                   |         | 5                 | 6                  | SC                    |                               |                       |
| Secchi depth         | n/a     | m                 | n/a                | n/a                   |                               |                       |
| Bacteria Samples     |         |                   |                    |                       | Bacteria +<br>Chemical        | weekly                |
| Fecal Coliform       | 0       | cfu/              | 14                 | SA                    |                               |                       |
| recal comorti        | 0       | 100mL             | 200                | SB                    |                               |                       |
|                      |         |                   |                    |                       |                               |                       |
| Chemical Samples     |         |                   |                    |                       | Supplemental                  |                       |
| CBOD                 | 5       | mg/L              | none               |                       | sites                         | unscheduled           |
| Ammonia Nitrogen     | 0.05    | mg/L              | none               |                       | Chemical sites                | bi-weekly             |
| r annorma ruta ogori | 0.00    |                   | <10%               |                       |                               | 2. Hooning            |
|                      |         |                   | backgroun          |                       |                               |                       |
| TSS                  | 2.0     | mg/L              | d                  | all                   | Chemical sites                | bi-weekly             |
|                      | _       |                   | 4.0                |                       | Supplemental                  |                       |
| Total Oil and Grease | 5       | mg/L              | 10                 | all                   | sites                         | unscheduled           |
|                      |         |                   |                    |                       | Supplemental                  |                       |
| Metal scan           |         |                   |                    |                       | sites                         | unscheduled           |
| Cadmium              | 3       | ug/L              | 9.3                | all                   |                               |                       |
| Chromium             | 20      | ug/L              | 50.0               | all                   |                               |                       |
| Copper               | 20      | ug/L              | 2.9                | all                   |                               |                       |
| Lead                 | 5       | ug/L              | 5.6                | all                   |                               |                       |
| Manganese            | 20      | ug/L              | 100.0              | all                   |                               |                       |
| Nickel               | 20      | ug/L              | 8.3                | all                   |                               |                       |
| Zinc                 | 50      | ug/L              | 86.0               | all                   |                               |                       |
| Aluminum             | 100     | ug/L              | none               |                       |                               |                       |
| Antimony             | 20      | ug/L              | none               |                       |                               |                       |
| Arsenic              | 20      | ug/L              | none               |                       |                               |                       |
| Barium               | 50      | ug/L              | none               |                       |                               |                       |
| Beryllium            | 20      | ug/L              | none               |                       |                               |                       |
| Bismuth              | 20      | ug/L              | none               |                       |                               |                       |
| Boron                | 500     | ug/L              | none               |                       |                               |                       |
| Cobalt               | 10      | ug/L              | none               |                       |                               |                       |
| Lithium              | 20      | ug/L              | none               |                       |                               |                       |
| Iron                 | 500     | ug/L              | none               |                       |                               |                       |
| Molybdenum           | 20      | ug/L              | none               |                       |                               |                       |
| Selenium             | 50      | ug/L              | none               |                       |                               |                       |
| Strontium            | 50      | ug/L              | none               |                       |                               |                       |
| Thallium             | 1       | ug/L              | none               |                       |                               |                       |
| Tin<br>Titanium      | 20      | ug/L              | none               |                       |                               |                       |
| Titanium             | 20      | ug/L              | none<br>none       |                       |                               |                       |
| Uranium<br>Vanadium  | 1<br>20 | ug/L              | none               |                       |                               |                       |
| vandululli           | 20      | ug/L              | TIONE              | I                     |                               |                       |

Table 1. Summary of measured parameters as of 13 June 2006.

| Date         | 21-Mar-06 | 28-Mar-06 | 4-Apr-06 | 11-Apr-06 | 18-Apr-06         | 25-Apr-06 | 2-May-06 | 9-May-06 | 16-May-06 | 23-May-06 | 30-May-06 | 6-Jun-06 | 13-Jun-06 |
|--------------|-----------|-----------|----------|-----------|-------------------|-----------|----------|----------|-----------|-----------|-----------|----------|-----------|
| Survey       | 92        | 93        | 94       | 95        | 96                | 97        | 98       | 99       | 100       | 101       | 102       | 103      | 104       |
| 1            | AYC       | AYC       | AYC      | D1        | <b>C</b> 2        | AYC       | AYC      | AYC      | BRB       | C1        | BRB       | D1       | D1        |
| 2            | RNSYS     | RNSYS     | RNSYS    | EE1       | <b>C</b> 1        | RNSYS     | RNSYS    | RNSYS    | D2        | C2        | D1        | EE1      | D2        |
| 3            | BRB       | PC        | PC       | E1        | C3                | PC        | PC       | PC       | D1        | B2        | D2        | E1       | EE2       |
| 4            | D1        | BRB       | EE1      | F1        | C5                | C1        | C4       | C4       | EE2       | HC        | EE2       | F1       | EE1       |
| 5            | D2        | D1        | D1       | G2        | C6                | C2        | C3       | C3       | EE1       | C3        | EE1       | G2       | E2        |
| 6            |           | D2        | BRB      | H1        | SYC               | HC        | B2       | B2       | E2        | C4        | E2        | H1       | E1        |
| 7            | EE1       | C5        | C2       | BYC       | D3                | B2        | HC       | HC       | E1        | C5        | E1        | BYC      | F2        |
| 8            | F2        | C6        | C1       | H2        | EE3               | C3        | C1       | C1       | F2        | C6        | F2        | H2       | F1        |
| 9            |           | SYC       | HC       |           |                   | C4        | C2       | C2       | F1        | SYC       | F1        | H3       | G2        |
| 10           |           | D3        | B2       |           | F3                | C5        | BRB      | BRB      | G2        | D3        | G2        | DYC      | H1        |
| 11           |           | EE1       | C3       | F3        | DYC               | C6        | D1       | D1       | H2        | D2        | H1        | F3       | H2        |
| 12           |           | E1        | C4       |           |                   | SYC       | D2       | EE1      | H1        | EE3       | H2        | F2       | BYC       |
| 13           |           | F1        | C5       |           | BYC               | D3        | EE2      | E1       | BYC       | EE2       | BYC       | E3       | H3        |
| 14           |           | G2        | C6       | E2        |                   | EE3       | EE1      | F1       | H3        | E3        | H3        | E2       | DYC       |
| 15           |           | DYC       | SYC      | EE3       | H1                | E3        | E2       | G2       | DYC       | E2        | DYC       | EE3      | F3        |
| 16           |           |           | D3       | EE2       | G2                | F3        | E1       | H1       | F3        | F2        | F3        | EE2      | E3        |
| 17           |           | H2        | D2       |           |                   | DYC       | F2       | BYC      | E3        | F1        | E3        | D3       | EE3       |
| 18           |           | BYC       | EE2      |           | F2                | H3        | F1       | H2       | EE3       | G2        | EE3       | D2       | D3        |
| 19           |           | H3        | EE3      |           |                   | BYC       | G2       | H3       | D3        | H1        | D3        | SYC      | SYC       |
| 20           |           | F2        | E3       | C6        | E2                |           | H1       | DYC      | SYC       | H2        | SYC       | C6       | C6        |
| 21           |           | F3        | E2       |           |                   |           | H2       | F3       | C6        | BYC       | C6        | C5       | C5        |
| 22           |           | E3        | F2       |           |                   | G2        | BYC      | F2       | C5        | H3        | C5        | BRB      | BRB       |
| 23           |           | E2        | F3       |           |                   | F1        | H3       | E3       | C4        | DYC       | C4        | C4       | C4        |
| 24           |           | EE3       | DYC      | B2        | D1                | F2        | DYC      | E2       | C3        | F3        | C3        | C3       | C3        |
| 25           | C4        |           | H3       | -         |                   | E1        | F3       | EE3      | HC        | E1        | B2        | B2       | B2        |
| 26           | C3        |           | H2       |           |                   | E2        | E3       | EE2      | C2        | EE1       | HC        | HC       | HC        |
| 27           | B2        | C3        | BYC      |           |                   | EE1       | EE3      | D2       | C1        | D1        | C1        | C1       | C1        |
| 28           |           |           | H1       | BRB       |                   | EE2       | D3       | D3       | PC        | BRB       | C2        | C2       | C2        |
| 29           |           | HC        | G2       | PC        |                   | D1        | SYC      | SYC      | RNSYS     | PC        | PC        | PC       | PC        |
| 30           | C2        |           | F1       | RNSYS     |                   | D2        | C6       | C6       | AYC       | RNSYS     | RNSYS     | RNSYS    | RNSYS     |
| 31           | PC        | C1        | E1       | AYC       |                   | BRB       | C5       | C5       |           | AYC       | AYC       | AYC      | AYC       |
| No<br>sample |           |           |          |           | B2, HC,<br>PC, C4 |           | EE1      |          | B2        |           |           |          |           |

Table 2. Sample collection order (green sites are CTD only, blue indicates no CTD data, red indicates sample only)

#### 3.2 Sampling Bias

There are two issues regarding potential bias in the dataset. The first is the relative bias between sites—whether the statistics from one site can be compared with those from another site. The second is the absolute bias with respect to the environmental forcing, or how well the dataset represents typical conditions in the Harbour. Our sampling has operational constraints which introduce a morning/early afternoon bias to the entire dataset. It is impractical to address this fully, except to document it. The following section is a first look at potential bias with respect to time of day, water level, and rainfall during the seventh quarter.

#### 3.2.1 Time of Day

Sewage flows have significant regular diurnal variations, which can affect the water quality in the Harbour on short timescales. In addition to variations in sewage load, the most obvious diurnal variation is in sunlight. Sunlight is perhaps the major contributor to the die off of bacteria, and can have effects on other parameters, particularly chlorophyll (fluorescence) and dissolved oxygen. The short term variation in sewage load is primarily an issue in the Inner Harbour, relatively close to the outfalls, however sunlight affects the entire Harbour. In Halifax there is also a significant diurnal tidal component affecting water levels. This is considered in the subsequent section.

Figure 2 represents the sampling time at each site since the start of the program in June 2004. The data from the eighth quarter are shown in red. In this figure the sample sites are generally sorted from north to south. There are a few patterns that emerge, which have been documented previously. The stations at the north end of Bedford Basin have a smaller range of sampling times. This is because logistics dictates that the surveys never start or end in the Basin. In general, the range of sampling times increases with distance south, a function of travel time from the Armdale Yacht club in the Northwest Arm. Even if a site is sampled first, it still takes time to travel there. Given that sampling begins at the same time every week, these effects are unavoidable. Given the necessary operational constraints, the sampling scheme has resulted in a reasonably uniform distribution in the Inner Harbour (Section D through Section E), where diurnal fluctuations would likely be greatest.

The diagram also indicates that overall there has been an early morning bias in the Outer Harbour Stations, a result of weather conditions. Each week, a primary and an alternate sampling route are provided to the field team. If the primary route has the Outer Harbour sampled early in the day, the alternate route will have it sampled late in the program. The decision on which route to take is made between the field team and the boat operator considering the weather forecast for the day. Wind, waves and visibility can limit operations in the Outer Harbour and since the wind and wave conditions tend to be worse in the afternoon, a morning bias is introduced. Unusually, in this quarter, the sampling is

quite balanced. The diurnal variations in conditions in the Outer Harbour are expected to be the least of any harbour region, so this bias is less significant.

In this quarter, there were some additional trends. Due to transit time considerations, the Arm is now sampled either first or last. This quarter, of the thirteen surveys, there were six that started in the Arm. Therefore the morning/afternoon sampling is nearly balanced, but there is no mid-day sampling. Also, due to delays in the 18 April survey, there were sites in the Basin, Inner Harbour and NW Arm sampled later than has previously been done. All sites are fairly uniformly sampled.

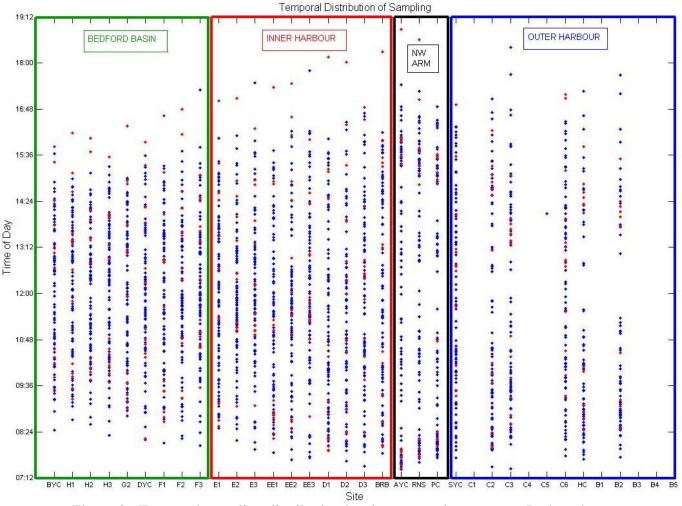


Figure 2. Temporal sampling distribution by site over entire program. Red markers denote points from 21 March 2006 to 13 June 2006.

### 3.2.2 Water Levels

The water level at the time of sampling can affect the results. The two most obvious considerations are whether a particular sample was taken upstream or downstream (based on flood/ebb direction) from the nearest outfall, and the variation in initial dilution,

caused by variations in submergence depth, from shallow outfalls. These are both issues primarily in the Inner Harbour.

Water level variations in the Harbour are caused by the tides and meteorological forcing. The meteorologically-induced changes are of longer period and, except in extreme storms, are much smaller in magnitude than the tides. Because of their longer duration their effect on Harbour flushing can be significant and their impact on water quality may warrant investigation in the future. Note that the tidal currents in the Harbour are, for the most part, not that strong and may be over ridden by local/regional meteorological effects (Hurlbut et al., 1990). This means, for example, that the surface current may not always be going out on a falling tide. However, the occurrence of surges is relatively random and the possibility of inducing a systematic sampling bias is small compared with that of the very regular higher frequency tides. The tides in Halifax Harbour are classified as semidiurnal, meaning that there are two high and two low tides in a day.

There is also a potential bias introduced by regular weekly sampling. Sampling which occurs on the same day every second week (i.e. the chemistry sampling) could occur at the same point in the fortnightly tidal cycle (i.e. the same tidal range). An initial assessment of the tidal signal in Halifax Harbour indicates that the fortnightly cycle is sufficiently irregular (i.e. the tides are sufficiently "mixed"), that this problem is unlikely, particularly given the variation in sampling day (Tuesday or Wednesday, sometimes Thursday). This issue will be monitored and may be revisited more rigorously at a later time.

The probability distribution of water level (above chart datum) as derived from the tide gauge at the Naval Dockyard in Halifax (CHS station 490) for the period March 2006 to June 2006 is shown in Figure 3. The red line connecting the bars is the baseline, recreated in each panel of Figure 4, against which water levels during sampling are compared. The overall water level distribution is slightly bi-modal. The central minimum probability roughly corresponds to the mean tide level. However the distribution is actually relatively flat, between 0.6 m and 1.6 m. In an ideal situation each site would be sampled in a distribution similar to the overall distribution.

Figure 4 shows the distribution of water levels at each site at the time of sampling (blue bars) compared to the overall water level distribution for the quarter, as described above (red line). The sampling distributions show that given the relatively small number of samples, a relatively full range of water levels has been sampled at each site. There are some minor discrepancies. The mid water levels appear to be somewhat under-sampled in Bedford Basin and the Inner Harbour. This is unlikely an issue, as tidal currents in the Basin are very low (i.e. tidal excursions are small), and there are no large shallow water outfalls. The exception to this is the Fairview Cove Combined Sewer Overflow (CSO) which flows during large storms. The NW Arm, and the C and B2 section samples are under-sampled for the 1.2 m level.

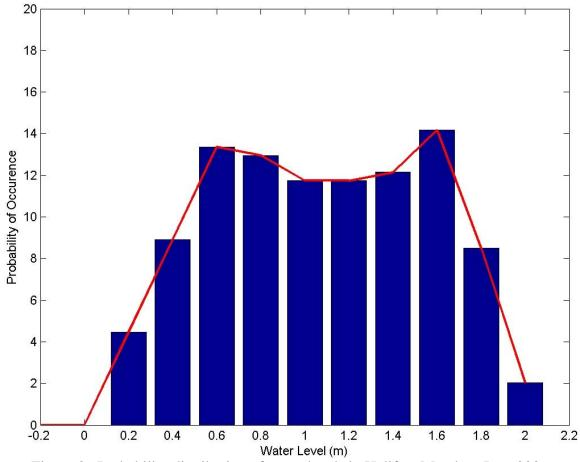


Figure 3. Probability distribution of water levels in Halifax, March to June 2006.

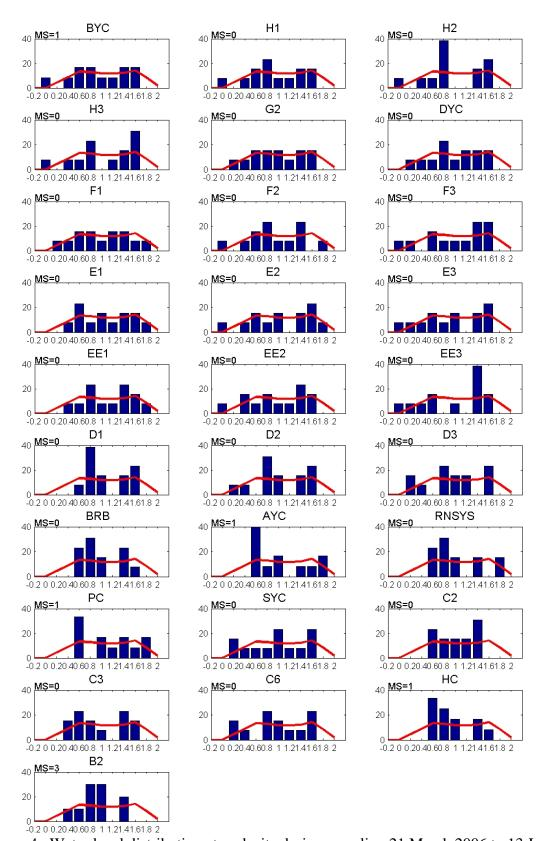


Figure 4. Water level distribution at each site during sampling 21 March 2006 to 13 June 2006. Note: MS = Missed samples

#### 3.2.3 Precipitation

Rainfall affects both the sewage loads and the dynamics of the Harbour. Following a rain event, effluent flow increases in a combined sewage system; collected material in the sewage pipes can be flushed; and the Harbour, in response to the increased fresh water input, can become more stratified, enhancing estuarine circulation. The combination of increased flow and stratification can have a great effect on the near field behaviour of the plumes from the outfalls. These effects lag the rainfall and persist for a period after the rain stops. The duration of the impact, of course, depends on the magnitude of the rain event and the condition of the watershed. For purposes of discussion we have, somewhat arbitrarily, selected a three day (72 hour) precipitation window for our analysis. The red line in Figure 5 depicts the probability distribution of precipitation integrated over the current and previous two days for this quarter (21 March 2006 to 13 June 2006). The blue bars on this plot represent a similar analysis performed for sampling days only. The plot indicates that our sampling has been reasonably representative with respect to precipitation, though there have been some large rainfall events missed. Over the entire period, about 38% of days had precipitation less than 5 mm in the 72 hour window and the sampling day distribution includes all of these "dry days". We have under-sampled days with moderate precipitation (20-25 mm) and had no sampling days in the few high precipitation days between 30 and 50 mm. However, there was sampling at 55 mm of precipitation, on survey 100 (16 May 2006).

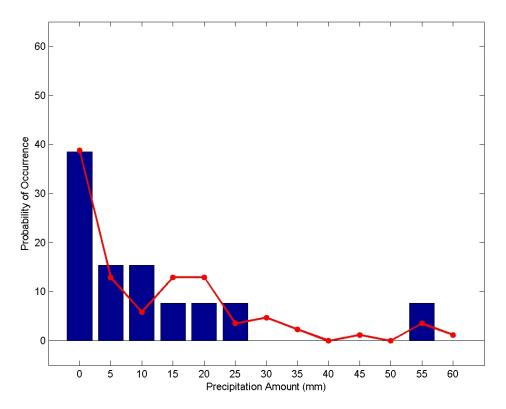


Figure 5. Probability distribution of cumulative 72 hour rainfall, 21 March 2006 to 13 June 2006.

# 3.3 Program Changes

There have been no program changes this quarter.

# 3.4 Supplemental Samples

Based on recommendations from QR#2, a supplemental sample protocol has been instituted to take opportunistic samples of visible water quality features in the Harbour. These samples are acquired on a discretionary and exploratory basis when an interesting feature, such as a visible front or plume, is encountered. It is anticipated that these samples will have lower water quality than most normal samples. As such, the samples are processed for the full range of parameters specified at the beginning of the program, including parameters which have been eliminated from normal sampling due to lack of detection. During this quarter there were no supplemental samples, but four stations (DYC 16 may, F2, HC, and SYC 30 may) were sampled for Winkler titration for a total of seven samples.

# 3.5 Sampling Protocol

Sampling protocol/sample handling has been dictated by experience and specific lab directions. CTD casts are performed according to the manufacturer's recommendation and data analysis follows standard procedures. These protocols are documented in the project binder with weekly and quarterly reports.

# 4 Water Quality Results and Discussion

Results of the water quality sampling are discussed in the following sections with emphasis on compliance with water quality guidelines, and any need for modifications to the program.

# 4.1 Fecal Coliform

The Guidelines for Canadian Recreational Water Quality (GCRWQ) (Health and Welfare Canada, 1992) evaluate the compliance with bacterial water quality criteria based on geometric mean. The geometric mean, G, of n values is defined as:

$$G(x_{1,}x_{2,}x_{3},...,x_{n}) = (x_{1}\cdot x_{2}\cdot x_{3}\cdot...\cdot x_{n})^{1/n}$$

To compute geometric mean, some adjustments to the data are required. Zeros are not valid in the calculation, so ones (1's) are substituted for all zero values. The result of this is that there will be no zero counts reported at any site. An appropriate interpretation of a reported mean value of one, then, is that it is equivalent to "less than or equal to" one. Out of range values are reported by the lab as >10,000 in the units reflective of the

resolution of the analysis being performed (see Out of Range Values section below and in QR#1). For statistical purposes, these values are, relatively arbitrarily, replaced by 14,999. This is simply a number >10,000 which is easily identified.

Maps representing the geometric mean values over all samples for the eighth quarter are presented in Figure 6. In this figure, values in red exceed swimming guidelines (200 cfu/100 mL); values in blue exceed shellfishing guidelines (14 CFU/100 mL); and values in green indicate suitability for either activity. Separate maps are presented for the 1 and 10 m samples. In the following discussion, it is helpful to refer to the station map in Figure 1.

For the 1 m samples, and to a lesser extent, the 10 m samples, the geometric mean coliform values are high in the Inner Harbour. This is similar to the last quarter. The magnitude of these values, however are slightly lower than the last quarter. The spatial distributions at both depths are centered on the EE section, suggesting that the net effect of two layer flow in the Inner Harbour is not significant in this quarter. South of the Narrows, the maximum values at any site are in the 1 m sample, except at AYC and B2 where they are very similar, while north of the Narrows the highest values are in the 10 m sample (except BYC, at the mouth of the Sackville River, where they are very similar). This relatively familiar distribution suggests a net "estuarine" flow with contaminated Inner Harbour water flowing in a lower layer into the Basin. The values in the Narrows (section E) are similar at both depths, again suggesting that the effect of the implied two layer flow is less in the Inner Harbour in this quarter than it has been in some others.

The geometric mean values exceeding the swimming guidelines occur in much of the Inner Harbour at 1 m, which is classified SC, with no bacteria guidelines, and extend into the edges of adjacent "class SB" areas of the Outer Harbour and the Northwest Arm, where swimming levels are desired. At 10 m only EE section has values exceeding the swimming guidelines. Significantly, there were low, but quite consistently detectable levels all the way out to site B2. A more rigorous discussion of guideline exceedence follows.

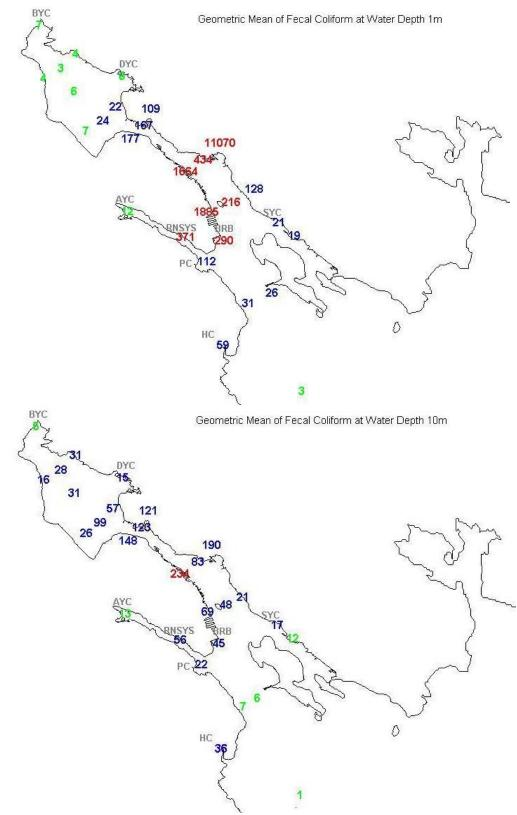


Figure 6. Fecal coliform geometric means (cfu/100mL), 21 March 2006 to 13 June 2006.

### 4.1.1 Guideline Exceedance

As presented in QR#1, the Harbour Task Force fecal coliform guidelines (Harbour Task Force, 1990) are interpreted using the methodology presented in the Guidelines for Canadian Recreational Water Quality (Health and Welfare Canada, 1992). The guidelines specify that in swimming areas, the geometric mean of at least five fecal coliform values taken within 30 days should not exceed 200 cfu/100mL, and any sample with values >400 cfu/100mL should trigger re-sampling. Our weekly sampling regime generally meets the criteria of five samples within 30 days.

Interpreting this procedure in our context results in a weekly assessment, at three levels:

1. ACCEPTABLE, defined as a geometric mean <200 cfu/100mL

2. QUESTIONABLE, geometric mean <200 cfu/100mL but one or more samples >400 cfu/100mL

3. UNACCEPTABLE, geometric mean >200 cfu/100mL.

If there are missed samples within the 30 day period, the analysis uses a reduced number of samples, rather than extending the time beyond thirty days. Tables 3 and 4 show the results of the analysis for the 1 m and 10 m samples respectively. The tables represent the floating 30 day geometric mean and, in parentheses, the number of samples (max 5) used in the average. The values are colour coded to represent acceptable (green), questionable (yellow) and unacceptable (red) levels.

As seen in the tables below, for this quarter, the near surface water (1 m) at D1 and all the EE section in Inner Harbour would be deemed unacceptable for primary body contact essentially all of the time. The distribution of sites with the highest fecal coliform counts reflects their proximity to major sewage outfalls: the EE section to the Peace Pavillion outfall, Historic Properties outfall, and many other smaller outfalls along the waterfront; site D1 to the Pier A outfall. Two of the largest outfalls in the Harbour are the Duffus St. and Tufts Cove outfalls on opposite sides of the Narrows 1-2 km south of the E section. While these are large sources quite close to the E sites, the effect of these outfalls on the E section depends greatly on the complex dynamics in the Narrows. As discussed above, in this quarter the overall geometric mean values (Figure 6) in the E section are not particularly high and are similar in both the 1 m and 10 m samples. Tables 3 and 4 indicate, however, that the probability of exceeding swimming guidelines at E3 is greater in the 1 m samples than the 10 m samples.

In the Inner Harbour, the mean values at 10 m have a similar spatial distribution to those in the 1 m samples, i.e. higher values at D1 and the EE section, but with somewhat lower values overall. At 10 m the swimming guidelines are exceeded for over half the time at EE1 and EE3. As discussed above, in the Basin the vertical situation is reversed, with higher values in the 10 m samples. Of the yacht club and beach sites sampled, the recreational guidelines were exceeded in the 1 m sample for 9, 7 and 4 of the 13 weeks at RNSYS, Black Rock Beach and Purcells Cove respectively. The guidelines were not exceeded at the other recreational sites.

| Г         | Outer Harbour         |                        |                        |                      |                       |                        |                   |                       |                   |                        |             |                      |                        |                  |                        |                        |
|-----------|-----------------------|------------------------|------------------------|----------------------|-----------------------|------------------------|-------------------|-----------------------|-------------------|------------------------|-------------|----------------------|------------------------|------------------|------------------------|------------------------|
| -         |                       |                        |                        |                      | Easter                |                        |                   | larbour               |                   |                        |             |                      |                        |                  |                        |                        |
| -         | B2                    | HC                     | C2                     | C3                   | C6                    | SYC                    | BRE               | D1                    | D2                | D3                     | EE1         | EE2                  | EE3                    | E1               | E2                     | E3                     |
| Survey92  | 1<br>(5)              | <b>34</b><br>(5)       | 53<br>(5)              | <b>29</b><br>(5)     | <b>15</b><br>(5)      | <b>19</b><br>(5)       | 98<br>(4)         | 1645<br>(4)           | 153<br>⑸          | <b>88</b><br>(5)       | <b>1470</b> | <b>300</b><br>(5)    | <b>29565</b><br>⑸      | 92<br>⑸          | 130<br>(5)             | 92<br>(5)              |
| Survey93  | <b>1</b><br>(5)       | 29<br>(5)              | 28<br>(5)              | 21<br>(5)            | 14<br>(5)             | 23<br>(5)              | <b>71</b> (4)     | 2738<br>(4)           | 175<br>(5)        | 93<br>(5)              | 1082<br>(5) | 289<br>(5)           | 22920                  | <mark>78</mark>  | 107<br>(5)             | <mark>59</mark><br>(5) |
| Survey94  | <b>1</b><br>(5)       | 15<br>(5)              | 26<br>(5)              | <b>14</b><br>(5)     | 14<br>(5)             | <b>15</b><br>(5)       | 139<br>(4)        | 2968<br>(5)           | 180<br>(5)        | 66<br>(5)              | 1172<br>(5) | 215<br>(5)           | 5648                   | 112<br>(5)       | 229<br>(5)             | 104<br>⑸               |
| Survey95  | <b>1</b><br>(5)       | <b>17</b><br>(5)       | 25<br>(5)              | <b>15</b><br>(5)     | <b>10</b><br>(5)      | <b>15</b><br>(5)       | 155<br>(4)        | <b>1047</b><br>(5)    | 122<br>(5)        | <b>49</b><br>(5)       | 837<br>⑸    | 125<br>(5)           | 6648                   | <b>70</b><br>(5) | 163<br>(5)             | <mark>62</mark><br>(5) |
| Survey96  | <b>1</b><br>(4)       | 12<br>(4)              | 36<br>(5)              | 26<br>(5)            | <b>21</b><br>(5)      | <b>39</b><br>(5)       | 191<br>(5)        | 3045<br>(5)           | 230<br>(5)        | 78<br>(5)              | 786<br>⑸    | 96<br>(5)            | 5402<br>(5)            | <b>47</b><br>(5) | 112<br>(5)             | <mark>56</mark><br>⑸   |
| Survey97  | <b>2</b> (4)          | 26<br>(4)              | 29<br>(5)              | <b>15</b><br>(5)     | <b>19</b><br>(5)      | <b>19</b><br>(5)       | 196<br>(5)        | 2958<br>(5)           | 147<br>(5)        | 90<br>(5)              | 892         | 95<br>(5)            | 5875<br>⑸              | <b>45</b><br>(5) | 73<br>(5)              | 60<br>(5)              |
| Survey98  | <b>2</b><br>(4)       | <b>21</b><br>(4)       | 22<br>(5)              | <b>14</b><br>(5)     | <b>17</b><br>(5)      | <b>10</b><br>(5)       | 273<br>(5)        | 1898<br>(5)           | <b>129</b><br>(5) | <mark>81</mark><br>(5) | 1213<br>(4) | 203<br>(5)           | 5875<br>(5)            | <b>214</b>       | <mark>86</mark><br>(4) | 92<br>(5)              |
| Survey99  | <b>2</b><br>(4)       | <mark>61</mark><br>(4) | <b>12</b><br>(5)       | <b>12</b><br>(5)     | 8<br>(5)              | 6<br>(5)               | 246<br>(5)        | 1565<br>(4)           | <b>89</b><br>(5)  | <b>80</b><br>(5)       | 1476<br>(4) | 276<br>⑸             | <b>10443</b><br>⑸      | <b>275</b>       | 131<br>(4)             | 154<br>⑸               |
| Survey100 | 2<br>(3)              | 96<br>(4)              | 13<br>(5)              | <b>8</b><br>(5)      | <b>14</b><br>(5)      | <b>12</b><br>(5)       | 451<br>(5)        | 2258<br>(4)           | 123<br>(5)        | <b>89</b><br>(5)       | 1943<br>(4) | 682<br>(5)           | 13577<br>⑸             | 609<br>⑸         | 282<br>(4)             | <b>436</b><br>⑸        |
| Survey101 | <mark>8</mark><br>(4) | 129<br>(5)             | 17<br>(5)              | 11<br>(5)            | <b>16</b><br>(5)      | 14<br>(5)              | <b>377</b><br>(5) | <b>747</b> (4)        | 110<br>(5)        | 104<br>(5)             | 2228<br>(4) | 783<br>⑸             | <b>19194</b><br>⑸      | <b>457</b>       | 122<br>(4)             | 292                    |
| Survey102 | <mark>5</mark><br>(4) | 114<br>(5)             | 17<br>(5)              | 21<br>(5)            | 26<br>(5)             | 17<br>(5)              | 652<br>(5)        | 1210<br>(4)           | 184<br>(5)        | 87<br>(5)              | 2315<br>(4) | 1118<br>⑸            | 11412<br>⑸             | <b>457</b><br>⑸  | 153<br>(4)             | <b>302</b>             |
| Survey10  | <mark>8</mark><br>(4) | 161<br>⑸               | 35<br>(5)              | <b>45</b><br>(5)     | <b>31</b><br>(5)      | <b>40</b><br>(5)       | 645<br>(5)        | 1159<br>(4)           | 261<br>⑸          | 190<br>(5)             | 2225<br>⑸   | 996                  | 15317<br>⑸             | <b>201</b>       | 178<br>(5)             | 230                    |
| Survey104 | 12<br>(4)             | 187<br>⑸               | <mark>62</mark><br>(5) | <mark>79</mark><br>⑸ | <b>59</b><br>(5)      | <mark>87</mark><br>(5) | <b>542</b><br>(5) | 1265<br>(5)           | <b>722</b><br>(5) | <b>394</b><br>⑸        | <b>2772</b> | 1642<br>(5)          | <b>17013</b><br>⑸      | <b>343</b><br>⑸  | 164<br>(5)             | <mark>61</mark><br>(5) |
|           | Bedt                  | ord Bas                | sin                    |                      |                       |                        |                   |                       |                   |                        |             |                      | Northw                 | est Arr          | n                      |                        |
|           | F1                    | F                      |                        | F3                   | DYC                   | G                      | 2                 | H1                    | H2                | н                      | 3           | BYC                  | PC                     | RN               | ISYS                   | AYC                    |
| Survey9   | 2 <mark>7</mark>      | <b>1</b><br>(5)        |                        | <b>7</b><br>(5)      | <b>7</b> (2)          | 5<br>(5)               |                   | 3<br>(5)              | 5<br>(5)          | 5<br>(5)               |             | <b>14</b><br>4)      | 93<br>(4)              | <b>24</b><br>(5) | 1                      | <b>4</b><br>(5)        |
| Survey9   | 3 <mark>11</mark>     | <b>1</b><br>(5)        |                        | 8<br>(5)             | <b>4</b><br>(3)       | 6<br>(5)               |                   | <b>4</b><br>(5)       | 3<br>(5)          | 5<br>(5)               |             | 11<br>5)             | 55<br>(4)              | 11:<br>(5)       | 2                      | 5<br>(5)               |
| Survey9   | 1 7<br>(5)            | 2<br>(5)               | 7                      | <b>12</b><br>(5)     | <b>4</b><br>(4)       | 5<br>(5)               |                   | <b>2</b><br>(5)       | 2<br>(5)          | <b>4</b><br>(5)        |             | 5)<br>5)             | <mark>69</mark><br>(4) | 31<br>(5)        | 3                      | 6<br>(5)               |
| Survey9   | 5 <mark>11</mark>     | 2<br>(5)               | 7                      | <b>19</b><br>(5)     | 3<br>(5)              | <b>7</b><br>(5)        |                   | 3<br>(5)              | 2<br>(5)          | <b>4</b><br>(5)        |             | 5<br>5)              | 62<br>(4)              | 22<br>(5)        | 8                      | 6<br>(5)               |
| Survey9   | 6 <mark>13</mark>     | 2<br>(5)               |                        | <b>30</b><br>(5)     | 3<br>(5)              | 12<br>(5)              |                   | 6<br>(5)              | 3<br>(5)          | 6<br>(5)               |             | <b>4</b><br>5)       | 62<br>(4)              | 62<br>(5)        |                        | 5<br>(5)               |
| Survey9   | 7 <mark>13</mark>     | 23<br>(5)              |                        | 51<br>⑸              | <b>4</b><br>(5)       | 12<br>(5)              |                   | <mark>5</mark><br>(5) | <b>4</b><br>(5)   | 6<br>(5)               |             | 7<br>5)              | <b>277</b><br>(4)      | 18<br>(5)        | 7                      | 13<br>⑸                |
| Survey9   | 3 <mark>13</mark>     | <b>4</b> ;<br>(5)      | 3                      | <mark>81</mark><br>⑸ | 5<br>(5)              | 17<br>(5)              |                   | <b>4</b><br>(5)       | <b>4</b><br>(5)   | <b>4</b><br>(5)        |             | 7<br>5)              | 200<br>(4)             | <b>48</b><br>(5) | 9                      | 23<br>(5)              |
| Survey9   | 9 11<br>(5)           | <b>4</b> :<br>(5)      | 2                      | 86<br>(5)            | 7<br>(5)              | 10<br>(5)              |                   | <b>4</b><br>(5)       | <b>4</b><br>(5)   | 2<br>(5)               |             | 7<br>5)              | 217<br>(4)             | <b>43</b><br>(5) | 1                      | 53<br>(5)              |
| Survey1   | <b>)08</b><br>(5)     | 79<br>(5)              | 9                      | 130<br>⑸             | 6<br>(5)              | 7<br>(5)               |                   | 3<br>(5)              | <b>4</b><br>(5)   | 2<br>(5)               |             | 6<br>5)              | 258<br>(4)             | 67<br>(5)        | 7                      | 61<br>⑸                |
| Survey1   | 014<br>(5)            | 5<br>(5)               |                        | <mark>62</mark><br>⑸ | 6<br>(5)              | 3<br>(5)               |                   | <b>2</b><br>(5)       | 2<br>(5)          | 2<br>(5)               |             | <mark>3</mark><br>5) | 185<br>⑸               | <b>48</b><br>(5) | 2                      | <b>41</b><br>(5)       |
| Survey1   | 0 <b>23</b><br>(5)    | 31<br>(5)              | В                      | 24<br>(5)            | 5<br>(5)              | 2<br>(5)               |                   | <b>1</b><br>(5)       | 1<br>(5)          | 2<br>(5)               |             | 2<br>5)              | 76<br>(5)              | 31<br>(5)        | 0                      | 12<br>(5)              |
| Survey1   | 034<br>(5)            | 31<br>(5)              | 0                      | <b>17</b><br>(5)     | 6<br>(5)              | 3<br>(5)               |                   | <b>4</b><br>(5)       | 3<br>(5)          | <b>4</b><br>(5)        |             | <b>4</b><br>5)       | 99<br>(5)              | 17<br>(5)        | 8                      | 9<br>(5)               |
| Survey1   | 0 <b>46</b><br>⑸      | <b>1</b><br>(5)        | В                      | <b>11</b><br>⑸       | <mark>8</mark><br>(5) | <b>4</b><br>(5)        |                   | <b>7</b><br>(5)       | 5<br>(5)          | <b>7</b><br>(5)        |             | <b>B</b><br>5)       | 58<br>(5)              | <b>29</b><br>(5) | 5                      | <b>7</b><br>(5)        |

Table 3. 30 day geometric mean (number of samples) of 1 m fecal coliform concentrations (CFU/100 ml).

Note: Red indicates exceedance of swimming criteria (geometric mean >200). Yellow denotes "questionable" water quality, resampling is indicated (mean < 200, but one or more samples >400). Green indicates compliance with criteria.

|  | con  | concentrations (CFU/1   |   |   |  |  |   |   |  |   |            |   |   |  |   |  |
|--|--|---|---|---|--|--|---|---|--|---|------------|---|---|--|---|--|
|  | -  | larbour   |   |   |  | n Pass.  |   | Harbour   |  |   |            |   |   |  |   | 1  |
|  | B2   | HC  | C2  | C3  | C6   | SYC  | BRE   | D1  | D2   | D3  | EE1        | EE2   | EE3   | E1   | E2  | E3   |
| Survey92   | 2 <mark>2</mark><br>(5)  | <b>16</b><br>(5)  | <b>17</b><br>(5)  | <b>10</b><br>(5)  | 20<br>(5)  | <b>58</b><br>(5)   | 67<br>(4)   | 152<br>(5)  | 106<br>(5)   | 86<br>(5)   | 559<br>(5) | 142<br>(5)  | 336<br>⑸  | <b>78</b><br>(5)   | 192<br>(5)  | 105<br>(5)   |
| Survey93   | 3 <mark>1</mark><br>(5)  | 23<br>(5)   | <b>16</b><br>(5)  | <b>13</b><br>(5)  | 22<br>(5)  | <b>92</b><br>(5)   | <b>73</b><br>(4)  | 276<br>(5)  | <b>124</b><br>(5)  | 96<br>(5)   | 681<br>⑸   | 224<br>(5)  | <b>410</b><br>(5)   | 60<br>(5)  | 164<br>(5)  | <b>85</b><br>(5)   |
| Survey94   | 4 1<br>(5)   | <b>17</b><br>(5)  | 13<br>(5)   | <b>10</b><br>(5)  | 15<br>(5)  | <b>54</b><br>(5)   | 106<br>(4)  | 285<br>(5)  | 97<br>(5)  | <b>54</b><br>(5)  | 547<br>(5) | 190<br>(5)  | 263<br>⑸  | 109<br>(5)   | 286<br>(5)  | <b>106</b><br>(5)  |
| Survey95   | 5 <b>1</b><br>(5)  | <b>18</b><br>(5)  | 9<br>(5)  | 12<br>(5)   | <b>7</b><br>(5)  | 35<br>(5)  | 64<br>(4)   | 156<br>(5)  | 66<br>(5)  | 31<br>(5)   | 342<br>(5) | 188<br>(5)  | 188<br>⑸  | 75<br>(5)  | 97<br>(5)   | <b>117</b><br>(5)  |
| Survey96   | 6 <b>1</b><br>(4)  | <b>16</b><br>(4)  | 13<br>(5)   | <b>22</b><br>(5)  | 16<br>(5)  | 55<br>(5)  | 92<br>(5)   | 234<br>(5)  | 124<br>⑸   | 50<br>(5)   | 371<br>(5) | 134<br>(5)  | <b>76</b><br>(5)  | <mark>61</mark><br>(5)   | 78<br>(5)   | 115<br>(5)   |
| Survey97   | 7 <mark>1</mark><br>(4)  | 33<br>(4)   | 8<br>(5)  | <b>12</b><br>(5)  | 15<br>(5)  | 31<br>(5)  | <b>79</b><br>(5)  | 195<br>(5)  | 95<br>(5)  | <b>44</b><br>(5)  | 391<br>(5) | 139<br>(5)  | 83<br>(5)   | <mark>79</mark><br>(5)   | 66<br>(5)   | 95<br>(5)  |
| Survey98   | <b>3</b> 1<br>(4)  | <b>12</b><br>(4)  | 6<br>(5)  | <b>7</b><br>(5)   | 13<br>(5)  | <b>18</b><br>(5)   | 61<br>(5)   | 123<br>(5)  | <mark>89</mark><br>(5)   | <b>43</b><br>(5)  | 342<br>(4) | 135<br>(5)  | <b>88</b><br>(5)  | 231<br>(5)   | 116<br>(5)  | 137<br>(5)   |
| Survey99   | 9 <mark>1</mark><br>(4)  | <b>24</b><br>(4)  | 6<br>(5)  | 6<br>(5)  | 11<br>(5)  | <b>12</b><br>(5)   | 52<br>(5)   | 136<br>(5)  | 109<br>(5)   | 24<br>(5)   | 302<br>(4) | 152<br>(5)  | <b>122</b><br>(5)   | 171<br>(5)   | 102<br>(5)  | <b>135</b><br>(5)  |
| Survey10   | 001<br>(3)   | 32<br>(4)   | <b>4</b><br>(5)   | <b>4</b><br>(5)   | 15<br>(5)  | 11<br>(5)  | 51<br>(5)   | 123<br>(5)  | <b>89</b><br>(5)   | 24<br>(5)   | 338<br>(4) | 127<br>(5)  | <b>146</b><br>(5)   | 253<br>(5)   | 211<br>(5)  | <b>174</b><br>(5)  |
| Survey10   | 011<br>(4)   | <b>36</b><br>(5)  | 3<br>(5)  | 2<br>(5)  | 7<br>(5)   | 6<br>(5)   | 21<br>(5)   | <b>42</b><br>(5)  | <b>46</b><br>(5)   | 8<br>(5)  | 147<br>(4) | 85<br>(5)   | <b>306</b><br>⑸   | 369<br>(5)   | 148<br>(5)  | 130<br>(5)   |
| Survey10   | 02 <mark>1</mark>  | <mark>60</mark><br>(5)  | 5<br>(5)  | 3<br>(5)  | 9<br>(5)   | <b>8</b><br>(5)  | <b>19</b><br>(5)  | 36<br>(5)   | 35<br>(5)  | <b>7</b><br>(5)   | 131<br>(4) | 67<br>(5)   | 212<br>(5)  | 382<br>(5)   | 144<br>(5)  | 166<br>(5)   |
| Survey10   | <b>031</b><br>(4)  | <mark>81</mark><br>(5)  | 5<br>(5)  | <b>4</b><br>(5)   | <b>7</b><br>(5)  | 6<br>(5)   | 24<br>(5)   | 13<br>(5)   | 18<br>(5)  | 5<br>(5)  | 118<br>(5) | 39<br>(5)   | 231<br>⑸  | 210<br>(5)   | <b>76</b><br>(5)  | 119<br>(5)   |
| Survey10   | 04 <u>1</u>  | 110   | 4   | <b>4</b><br>(5)   | <b>10</b><br>(5)   | 8<br>(5)   | 17  | 8   | 9  | <b>7</b><br>(5)   | 81<br>(5)  | 24<br>(5)   | 247<br>(5)  | 255<br>(5)   | 65  | 114<br>(5)   |
|  |  |   |   |   | (*)  | (3)  | (5)   | (5)   | (5)  | (3)   | (0)        | (9)   | (0)   | (0)  | (5)   | (0)  |
| Γ  | A  |   | (0)   | x-7   | (9)  | (3)  | (5)   | [ (5)   | (5)  | (3)   | (0)        | (5)   |   | 1980401  | 1.2016  |  |
|  | Bedford<br>F1  |   | F   |   | DYC  | G2   |   | -11   | H2   | H3  |            | BYC   | North<br>PC   | west /   | 1.2016  | AYC  |
| Survey92   | Bedford<br>F1  | Basin   |   | 3   |  |  | ŀ   | +1<br>:0  |  | 1   | 3          |   | North   | west /<br>F  | Arm   |  |
| Survey92<br>Survey93   | Bedford<br>F1<br>19  | Basin<br>F2<br>47   | F   | 3   | DYC<br>6   | G2<br>21<br>(5)<br>15  | <br> <br>   | H1<br>10<br>11  | H2<br>21   | H3<br>18  | 3          | BYC   | North<br>PC<br>43<br>(4)<br>48  | west /<br>F  | Arm<br>RNSYS  | AYC<br>8   |
| Survey92<br>Survey93<br>Survey94   | Bedford<br>F1<br>19<br>(5)<br>16<br>(5)  | Basin<br>F2<br>47<br>(5)<br>71  | F   | 3   | DYC<br>6<br>(2)<br>9   | G2<br>21<br>(5)<br>15<br>(5)<br>13   | ۲<br>د<br>د<br>د  | H1<br>20<br>21  | H2<br>21<br>(5)<br>21<br>(5)<br>14   | H3<br>18<br>(5)<br>21   | 3          | BYC<br>15<br>10   | North<br>PC<br>43   | west #   | Arm<br>RNSYS<br>106<br>5)   | AYC<br>8<br>(5)<br>7   |
| Survey92<br>Survey93<br>Survey94<br>Survey95   | Bedford<br>F1<br>19<br>(5)<br>16<br>(5)<br>15<br>(5)   | Basin<br>F2<br>47<br>(5)<br>71<br>(5)<br>123  | F<br>24<br>(5)<br>38<br>(5)   | 3   | DYC<br>6<br>(2)<br>9<br>(3)<br>10<br>(4)<br>13   | G2<br>21<br>(5)<br>15<br>(5)<br>13<br>(5)<br>21  | ۲<br>دی<br>دی<br>دی<br>دی<br>دی<br>دی   | H1<br>20<br>20<br>21<br>21<br>30<br>4<br>31   | H2<br>21<br>(5)<br>21<br>(5)<br>14<br>(5)<br>14  | H3<br>18<br>(5)<br>21<br>(5)<br>17<br>(5)<br>19   | 3          | BYC<br>15<br>4)<br>10<br>5)<br>3<br>5)  | North<br>PC<br>43<br>(4)<br>48<br>(4)<br>76<br>(4)<br>54  | 1<br>1<br>0<br>1<br>0<br>1<br>0<br>0<br>1<br>0<br>0<br>1   | Arm<br>RNSYS<br>106<br>5)<br>122<br>5)<br>115<br>5)   | AYC<br>8<br>(5)<br>7<br>(5)<br>10<br>(5)<br>13   |
| Survey92<br>Survey93<br>Survey94<br>Survey95<br>Survey96   | Bedford<br>F1<br>19<br>(5)<br>16<br>(5)<br>15<br>(5)<br>18<br>(5)  | Basin<br>F2<br>47<br>(5)<br>71<br>(5)<br>123<br>(5)<br>136<br>(5)<br>102  | F<br>24<br>(5)<br>38<br>(5)<br>49<br>(5)<br>57  | 3   | DYC<br>6<br>(2)<br>9<br>(3)<br>10<br>(4)<br>13<br>(5)<br>18  | G2<br>21<br>(5)<br>15<br>(5)<br>13<br>(5)<br>21<br>(5)<br>25   | +<br>2<br>(5)<br>2<br>(5)<br>(5)<br>(5)<br>(5)<br>(5)<br>(5)<br>(5)<br>(5)<br>(5)<br>(5)  | H1<br>20<br>21<br>21<br>30<br>4<br>30<br>9  | H2<br>21<br>(5)<br>21<br>(5)<br>14<br>(5)<br>14<br>(5)<br>19   | H3<br>18<br>(5)<br>21<br>(5)<br>17<br>(5)<br>19<br>(5)<br>32  | 3          | BYC<br>15<br>10<br>5)<br>3<br>5)<br>4<br>5)   | North<br>PC<br>43<br>(4)<br>48<br>(4)<br>76<br>(4)<br>54<br>(4)<br>54   | West /<br>F<br>1<br>0<br>1<br>0<br>0<br>1<br>0<br>0<br>0<br>0<br>0<br>0<br>0<br>0<br>0<br>0<br>0<br>0<br>0   | Arm<br>RNSYS<br>106<br>50<br>122<br>50<br>115<br>50<br>103<br>50  | AYC<br>8<br>(5)<br>7<br>(5)<br>10<br>(5)<br>13<br>(5)<br>12  |
| Survey92<br>Survey93<br>Survey94<br>Survey95<br>Survey96<br>Survey97   | Bedford<br>F1<br>19<br>(5)<br>16<br>(5)<br>15<br>(5)<br>18<br>(5)<br>25<br>(5)   | Basin<br>F2<br>47<br>(5)<br>71<br>(5)<br>123<br>(5)<br>136<br>(5)<br>136<br>(5)<br>102<br>(5)<br>117  | F<br>24<br>(5)<br>38<br>(5)<br>55<br>(5)<br>55<br>(5)<br>(5)<br>12  | 3<br>4<br>3<br>9<br>7<br>9<br>27  | DYC<br>6<br>2<br>9<br>3<br>10<br>4<br>13<br>5<br>18<br>5<br>28   | G2<br>21<br>(5)<br>15<br>(5)<br>13<br>(5)<br>21<br>(5)<br>25<br>(5)<br>40  | +<br>2<br>(5<br>(5)<br>(5)<br>(5)<br>(5)<br>(5)<br>(5)<br>(5)<br>(5)<br>(5)   | 4<br>9<br>9<br>9<br>0   | H2<br>21<br>(5)<br>221<br>(5)<br>14<br>(5)<br>14<br>(5)<br>19<br>(5)<br>36   | H3<br>18<br>(5)<br>21<br>(5)<br>17<br>(5)<br>19<br>(5)<br>32<br>(5)<br>56   | 3          | BYC<br>15<br>4)<br>10<br>5)<br>4<br>5)<br>4<br>5)<br>5<br>5)<br>4   | North<br>PC<br>43<br>(4)<br>48<br>(4)<br>76<br>(4)<br>54<br>(4)<br>54<br>(4)<br>55  | vvest /<br>F<br>1<br>()<br>1<br>()<br>()<br>()<br>()<br>()<br>()<br>()<br>()<br>()<br>()<br>()<br>()<br>()   | Arm<br>RNSYS<br>106<br>122<br>115<br>115<br>103<br>103<br>103<br>144  | AYC<br>8<br>5<br>7<br>5<br>10<br>(5)<br>13<br>(5)<br>12<br>(5)<br>18   |
| Survey92<br>Survey93<br>Survey94<br>Survey95<br>Survey95<br>Survey97<br>Survey98                                       | Bedford<br>F1<br>19<br>(5)<br>16<br>(5)<br>15<br>(5)<br>18<br>(5)<br>25<br>(5)<br>33<br>(5)  | Basin<br>F2<br>47<br>(5)<br>71<br>(5)<br>123<br>(5)<br>136<br>(5)<br>102<br>(5)   | F<br>24<br>(5)<br>38<br>(5)<br>49<br>(5)<br>57<br>(5)<br>59<br>(5)  | 3<br>4<br>3<br>9<br>7<br>9<br>27<br>16  | DYC<br>6<br>(2)<br>9<br>(3)<br>10<br>(4)<br>13<br>(5)<br>18<br>(5)<br>28<br>(5)  | G2<br>21<br>(5)<br>15<br>(5)<br>13<br>(5)<br>21<br>(5)<br>25<br>(5)<br>40<br>(5)<br>54   | H<br>2<br>(5)<br>2<br>(5)<br>(5)<br>(5)<br>(5)<br>(5)<br>(5)<br>(5)   | H1<br>1<br>1<br>9<br>8  | H2<br>21<br>(5)<br>24<br>(5)<br>14<br>(5)<br>14<br>(5)<br>19<br>(5)  | H3<br>18<br>(5)<br>21<br>(5)<br>17<br>(5)<br>19<br>(5)<br>32<br>(5)   | 3  <br>    | BYC<br>15<br>4)<br>10<br>5)<br>4<br>5)<br>5<br>5)<br>5)   | North<br>PC<br>43<br>(4)<br>48<br>(4)<br>76<br>(4)<br>54<br>(4)<br>54<br>(4)  | West / /<br>F<br>1<br>0<br>0<br>1<br>0<br>0<br>0<br>1<br>0<br>0<br>0<br>0<br>0<br>0<br>0<br>0<br>0<br>0<br>0   | Arm<br>RNSYS<br>106<br>50<br>115<br>50<br>103<br>50<br>52<br>50   | AYC<br>8<br>(5)<br>7<br>(5)<br>10<br>(5)<br>13<br>(5)<br>12<br>(5)   |
| Survey92<br>Survey93<br>Survey94<br>Survey95<br>Survey96<br>Survey97<br>Survey98<br>Survey99                           | Bedford<br>F1<br>19<br>(5)<br>16<br>(5)<br>15<br>(5)<br>18<br>(5)<br>25<br>(5)<br>33<br>(5)<br>33<br>(5)<br>38<br>(5)<br>45  | Basin<br>F2<br>47<br>(5)<br>71<br>(5)<br>123<br>(5)<br>136<br>(5)<br>102<br>(5)<br>117<br>(5)<br>111  | F:<br>24<br>(5)<br>38<br>(5)<br>55<br>(5)<br>55<br>(5)<br>(5)<br>(5)<br>(5)<br>(5)<br>(5)<br>(  | 3<br>4<br>3<br>9<br>7<br>9<br>27<br>16<br>06  | DYC<br>6<br>(2)<br>9<br>(3)<br>10<br>(4)<br>13<br>(5)<br>18<br>(5)<br>28<br>(5)<br>23<br>(5)<br>29   | G2<br>21<br>(5)<br>15<br>(5)<br>21<br>(5)<br>25<br>(5)<br>40<br>(5)<br>54<br>(5)<br>80   | +<br>2<br>2<br>(5<br>(5)<br>(5)<br>(5)<br>(5)<br>(5)<br>(5)<br>(5)<br>(5)<br>(5)  | H1<br>1<br>1<br>9<br>8<br>5   | H2<br>21<br>(5)<br>14<br>(5)<br>19<br>(5)<br>36<br>(5)<br>34<br>(5)<br>58  | H3<br>18<br>(5)<br>21<br>(5)<br>17<br>(5)<br>32<br>(5)<br>566<br>(5)<br>49<br>(5)<br>69   | 3          | BYC<br>15<br>10<br>5<br>5<br>5<br>5<br>5<br>5<br>5<br>5<br>5<br>5<br>5<br>5<br>5  | North<br>PC<br>43<br>(4)<br>48<br>(4)<br>54<br>(4)<br>54<br>(4)<br>59<br>(4)<br>42<br>(4)<br>27   | West J         F           1         0           0         1   | Arm<br>RNSYS<br>106<br>5<br>122<br>5<br>115<br>5<br>103<br>5<br>5<br>2<br>5<br>14<br>5<br>5<br>14<br>5<br>5<br>2  | AYC<br>8<br>(5)<br>7<br>(5)<br>10<br>(5)<br>13<br>(5)<br>12<br>(5)<br>13<br>(5)<br>13<br>(5)<br>13<br>(5)<br>13<br>(5)<br>13<br>(5)<br>13<br>(5)<br>13<br>(5)<br>13<br>(5)<br>13<br>(5)<br>14<br>14<br>14<br>14<br>14<br>14<br>14<br>14<br>14<br>14  |
| Survey92<br>Survey93<br>Survey94<br>Survey95<br>Survey96<br>Survey97<br>Survey98<br>Survey99                           | Bedford<br>F1<br>19<br>(5)<br>16<br>(5)<br>15<br>(5)<br>18<br>(5)<br>25<br>(5)<br>33<br>(5)<br>33<br>(5)<br>38<br>(5)<br>45<br>(5)   | Basin<br>F2<br>47<br>(5)<br>123<br>(5)<br>136<br>(5)<br>102<br>(5)<br>117<br>(5)<br>170<br>(5)  | F<br>22<br>(5)<br>33<br>(5)<br>55<br>(5)<br>55<br>(5)<br>55<br>(5)<br>12<br>(5)<br>11<br>(5)<br>11<br>(5)   | 3<br>4<br>3<br>3<br>3<br>3<br>7<br>7<br>3<br>3<br>7<br>7<br>3<br>9<br>27<br>7<br>16<br>00<br>00   | DYC<br>6<br>(2)<br>9<br>(3)<br>10<br>(4)<br>13<br>(5)<br>18<br>(5)<br>28<br>(5)<br>23<br>(5)   | G2<br>21<br>(5)<br>15<br>(5)<br>13<br>(5)<br>21<br>(5)<br>25<br>(5)<br>40<br>(5)<br>54<br>(5)  | +         - | H1<br>0<br>1<br>1<br>9<br>9<br>0<br>8<br>8<br>0<br>0<br>0<br>0<br>0<br>0<br>0<br>0<br>0<br>0<br>0<br>0<br>0 | H2<br>21<br>(5)<br>21<br>(5)<br>14<br>(5)<br>14<br>(5)<br>19<br>(5)<br>36<br>(5)<br>34<br>(5)  | H3<br>18<br>(5)<br>21<br>(5)<br>17<br>(5)<br>32<br>(5)<br>56<br>(5)<br>49<br>(5)  |            | BYC<br>15<br>4)<br>10<br>5<br>5<br>5<br>5<br>5<br>5<br>4<br>5<br>5<br>5<br>5<br>5<br>5<br>5<br>5<br>5<br>5<br>5<br>5<br>5 | North<br>PC<br>43<br>(4)<br>48<br>(4)<br>76<br>(4)<br>54<br>(4)<br>59<br>(4)<br>42<br>(4)   | West /<br>F<br>1<br>0<br>0<br>1<br>0<br>0<br>0<br>0<br>0<br>0<br>0<br>0<br>0<br>0<br>0<br>0<br>0<br>0<br>0   | Arm<br>RNSYS<br>106<br>50<br>122<br>50<br>115<br>50<br>50<br>50<br>50<br>50<br>50<br>50<br>50<br>50<br>50<br>50<br>50<br>50   | AYC<br>8<br>(5)<br>7<br>(5)<br>10<br>(5)<br>13<br>(5)<br>12<br>(5)<br>18<br>(5)<br>13<br>(5)   |
| Survey92<br>Survey93<br>Survey94<br>Survey95<br>Survey96<br>Survey97<br>Survey98<br>Survey99                           | Bedford<br>F1<br>19<br>(5)<br>16<br>(5)<br>15<br>(5)<br>25<br>(5)<br>33<br>(5)<br>33<br>(5)<br>38<br>(5)<br>45<br>(5)<br>61<br>(5)   | Basin<br>F2<br>47<br>(5)<br>123<br>(5)<br>136<br>(5)<br>102<br>(5)<br>117<br>(5)<br>1170<br>(5)<br>1111<br>(5)<br>152<br>(5)  | F<br>24<br>(5)<br>338<br>(5)<br>49<br>(5)<br>55<br>55<br>55<br>(5)<br>12<br>(5)<br>11<br>(5)<br>11<br>(5)<br>11<br>(6)<br>66  | 3<br>4<br>3<br>9<br>7<br>9<br>7<br>9<br>7<br>9<br>7<br>16<br>16<br>16<br>16<br>10<br>16<br>10<br>16<br>10<br>16<br>10<br>16<br>10<br>16<br>10<br>10<br>10<br>10<br>10<br>10<br>10<br>10<br>10<br>10 | DYC<br>6<br>(2)<br>9<br>(3)<br>10<br>(4)<br>13<br>(5)<br>18<br>(5)<br>28<br>(5)<br>23<br>(6)<br>29<br>(5)<br>32<br>(6)<br>21   | G2<br>21<br>(3)<br>15<br>(5)<br>13<br>(3)<br>21<br>(5)<br>25<br>(3)<br>40<br>(5)<br>54<br>(5)<br>80<br>98<br>(5)<br>80                                   | +         - | H1<br>1<br>9<br>9<br>8<br>8<br>5<br>0<br>1<br>1<br>1<br>1<br>1<br>1<br>1<br>1<br>1<br>1<br>1<br>1<br>1      | H2<br>21<br>(5)<br>21<br>(5)<br>14<br>(5)<br>14<br>(5)<br>36<br>(5)<br>36<br>(5)<br>34<br>(5)<br>88<br>(6)<br>42   | H3<br>18<br>(3)<br>21<br>(5)<br>17<br>(5)<br>19<br>(5)<br>56<br>(5)<br>49<br>(5)<br>69<br>(5)<br>87<br>(5)<br>87<br>(5)<br>49   |            | BYC<br>15<br>4<br>10<br>5<br>5<br>5<br>5<br>5<br>5<br>5<br>5<br>5<br>5<br>5<br>5<br>5                                     | North<br>PC<br>43<br>(4)<br>48<br>(4)<br>76<br>(4)<br>54<br>(4)<br>54<br>(4)<br>59<br>(4)<br>42<br>(4)<br>27<br>(4)<br>18<br>(4)<br>10                    | Image: second | Arm<br>RNSYS<br>106<br>50<br>1222<br>50<br>115<br>50<br>52<br>50<br>52<br>50<br>54<br>50<br>52<br>50<br>52<br>50<br>52<br>50<br>52<br>50<br>52<br>50<br>52<br>50<br>52<br>50<br>52<br>50<br>52<br>50<br>52<br>50<br>52<br>50<br>52<br>50<br>52<br>50<br>52<br>50<br>52<br>50<br>52<br>52<br>50<br>52<br>52<br>52<br>52<br>52<br>52<br>52<br>52<br>52<br>52<br>52<br>52<br>52  | AYC<br>8<br>(5)<br>7<br>(5)<br>10<br>(5)<br>13<br>(5)<br>12<br>(5)<br>13<br>(5)<br>13<br>(5)<br>14<br>(5)<br>13<br>(5)<br>14<br>(5)<br>13<br>(5)<br>13<br>(5)<br>13<br>(5)<br>13<br>(5)<br>13<br>(5)<br>13<br>(5)<br>13<br>(5)<br>13<br>(5)<br>13<br>(5)<br>13<br>(5)<br>13<br>(5)<br>13<br>(5)<br>13<br>(5)<br>13<br>(5)<br>13<br>(5)<br>13<br>(5)<br>13<br>(5)<br>13<br>(5)<br>13<br>(5)<br>13<br>(5)<br>13<br>(5)<br>13<br>(5)<br>13<br>(5)<br>13<br>(5)<br>13<br>(5)<br>13<br>(5)<br>13<br>(5)<br>13<br>(5)<br>13<br>(5)<br>13<br>(5)<br>13<br>(5)<br>13<br>(5)<br>13<br>(5)<br>13<br>(5)<br>13<br>(5)<br>13<br>(5)<br>13<br>(5)<br>13<br>(5)<br>13<br>(5)<br>13<br>(5)<br>13<br>(5)<br>13<br>(5)<br>13<br>(5)<br>13<br>(5)<br>13<br>(5)<br>13<br>(5)<br>13<br>(5)<br>13<br>(5)<br>13<br>(5)<br>13<br>(5)<br>13<br>(5)<br>13<br>(5)<br>13<br>(5)<br>13<br>(5)<br>13<br>(5)<br>13<br>(5)<br>13<br>(5)<br>13<br>(5)<br>13<br>(5)<br>13<br>(5)<br>13<br>(5)<br>13<br>(5)<br>13<br>(5)<br>13<br>(5)<br>13<br>(5)<br>13<br>(5)<br>13<br>(5)<br>13<br>(5)<br>13<br>(5)<br>13<br>(5)<br>14<br>(5)<br>13<br>(5)<br>13<br>(5)<br>13<br>(5)<br>14<br>(5)<br>13<br>(5)<br>13<br>(5)<br>14<br>(5)<br>13<br>(5)<br>13<br>(5)<br>14<br>(5)<br>13<br>(5)<br>15<br>(5)<br>15<br>(5)<br>15<br>(5)<br>15<br>(5)<br>15<br>(5)<br>15<br>(5)<br>15<br>(5)<br>15<br>(5)<br>15<br>(5)<br>15<br>(5)<br>15<br>(5)<br>15<br>(5)<br>15<br>(5)<br>15<br>(5)<br>15<br>(5)<br>15<br>(5)<br>15<br>(5)<br>15<br>(5)<br>15<br>(5)<br>15<br>(5)<br>15<br>(5)<br>15<br>(5)<br>15<br>(5)<br>15<br>(5)<br>15<br>(5)<br>15<br>(5)<br>15<br>(5)<br>15<br>(5)<br>15<br>(5)<br>15<br>(5)<br>15<br>(5)<br>15<br>(5)<br>15<br>(5)<br>15<br>(5)<br>15<br>(5)<br>15<br>(5)<br>15<br>(5)<br>15<br>(5)<br>15<br>(5)<br>15<br>(5)<br>15<br>(5)<br>15<br>(5)<br>15<br>(5)<br>15<br>(5)<br>15<br>(5)<br>15<br>(5)<br>15<br>(5)<br>15<br>(5)<br>15<br>(5)<br>15<br>(5)<br>15<br>(5)<br>15<br>(5)<br>15<br>(5)<br>15<br>(5)<br>15<br>(5)<br>15<br>(5)<br>15<br>(5)<br>15<br>(5)<br>15<br>(5)<br>15<br>(5)<br>15<br>(5)<br>15<br>(5)<br>15<br>(5)<br>15<br>(5)<br>15<br>(5)<br>15<br>(5)<br>15<br>(5)<br>15<br>(5)<br>15<br>(5)<br>15<br>(5)<br>15<br>(5)<br>15<br>(5)<br>15<br>(5)<br>15<br>(5)<br>15<br>(5)<br>15<br>(5)<br>15<br>(5)<br>15<br>(5)<br>15<br>(5)<br>15<br>(5)<br>15<br>(5)<br>15<br>(5)<br>15<br>(5)<br>15<br>(5)<br>15<br>(5)<br>15<br>(5)<br>15<br>(5)<br>15<br>(5)<br>15<br>(5)<br>15<br>(5)<br>15<br>(5)<br>15<br>(5)<br>15<br>(5)<br>15<br>(5)<br>15<br>(5)<br>15<br>(5)<br>15<br>(5)<br>15<br>(5)<br>15<br>(5)<br>15<br>(5)<br>15<br>(5)<br>15<br>(5)<br>15<br>(5)<br>(5)<br>(5)<br>(5)<br>(5)<br>(5)<br>(5)<br>(5)<br>(5)<br>(5)  |
| Survey92<br>Survey93<br>Survey94<br>Survey95<br>Survey96<br>Survey97<br>Survey98<br>Survey99<br>Survey100              | Bedford<br>F1<br>19<br>(3)<br>16<br>(5)<br>15<br>(3)<br>18<br>(5)<br>25<br>(3)<br>33<br>(5)<br>33<br>(5)<br>33<br>(5)<br>33<br>(5)<br>33<br>(5)<br>33<br>(5)<br>33<br>(5)<br>33<br>(5)<br>45<br>(5)<br>(5)<br>45<br>(5)<br>45<br>(5)<br>45<br>(5)<br>45<br>(5)<br>45<br>(5)<br>45<br>(5)<br>45<br>(5)<br>45<br>(5)<br>45<br>(5)<br>45<br>(5)<br>45<br>(5)<br>45<br>(5)<br>45<br>(5)<br>45<br>(5)<br>45<br>(5)<br>45<br>(5)<br>45<br>(5)<br>45<br>(5)<br>45<br>(5)<br>45<br>(5)<br>45<br>(5)<br>45<br>(5)<br>45<br>(5)<br>45<br>(5)<br>45<br>(5)<br>45<br>(5)<br>45<br>(5)<br>45<br>(5)<br>45<br>(5)<br>45<br>(5)<br>45<br>(5)<br>45<br>(5)<br>45<br>(5)<br>45<br>(5)<br>45<br>(5)<br>45<br>(5)<br>45<br>(5)<br>45<br>(5)<br>45<br>(5)<br>45<br>(5)<br>45<br>(5)<br>45<br>(5)<br>45<br>(5)<br>45<br>(5)<br>45<br>(5)<br>45<br>(5)<br>45<br>(5)<br>45<br>(5)<br>45<br>(5)<br>45<br>(5)<br>45<br>(5)<br>45<br>(5)<br>45<br>(5)<br>45<br>(5)<br>45<br>(5)<br>45<br>(5)<br>45<br>(5)<br>45<br>(5)<br>45<br>(5)<br>45<br>(5)<br>45<br>(5)<br>45<br>(5)<br>45<br>(5)<br>45<br>(5)<br>45<br>(5)<br>45<br>(5)<br>45<br>(5)<br>45<br>(5)<br>45<br>(5)<br>45<br>(5)<br>45<br>(5)<br>45<br>(5)<br>45<br>(5)<br>45<br>(5)<br>45<br>(5)<br>45<br>(5)<br>45<br>(5)<br>45<br>(5)<br>45<br>(5)<br>45<br>(5)<br>45<br>(5)<br>45<br>(5)<br>45<br>(5)<br>45<br>(5)<br>45<br>(5)<br>45<br>(5)<br>45<br>(5)<br>45<br>(5)<br>45<br>(5)<br>45<br>(5)<br>45<br>(5)<br>45<br>(5)<br>45<br>(5)<br>45<br>(5)<br>45<br>(5)<br>45<br>(5)<br>45<br>(5)<br>45<br>(5)<br>45<br>(5)<br>45<br>(5)<br>45<br>(5)<br>45<br>(5)<br>45<br>(5)<br>45<br>(5)<br>45<br>(5)<br>45<br>(5)<br>45<br>(5)<br>45<br>(5)<br>45<br>(5)<br>45<br>(5)<br>(5)<br>(5)<br>(5)<br>(5)<br>(5)<br>(5)<br>(5)<br>(5)<br>(5   | Basin<br>F2<br>47<br>(5)<br>123<br>(5)<br>136<br>(5)<br>102<br>(5)<br>117<br>(5)<br>117<br>(5)<br>1111<br>(5)<br>152<br>(5)<br>136<br>(5)<br>136<br>(5)<br>136<br>(5)<br>136<br>(5)<br>136<br>(5)<br>136<br>(5)<br>136<br>(5)<br>136<br>(5)<br>136<br>(5)<br>136<br>(5)<br>137<br>(5)<br>136<br>(5)<br>136<br>(5)<br>137<br>(5)<br>136<br>(5)<br>136<br>(5)<br>136<br>(5)<br>136<br>(5)<br>136<br>(5)<br>136<br>(5)<br>136<br>(5)<br>136<br>(5)<br>136<br>(5)<br>136<br>(5)<br>136<br>(5)<br>136<br>(5)<br>136<br>(5)<br>136<br>(5)<br>136<br>(5)<br>136<br>(5)<br>136<br>(5)<br>136<br>(5)<br>137<br>(5)<br>136<br>(5)<br>136<br>(5)<br>137<br>(5)<br>136<br>(5)<br>136<br>(5)<br>137<br>(5)<br>136<br>(5)<br>137<br>(5)<br>137<br>(5)<br>136<br>(5)<br>137<br>(5)<br>136<br>(5)<br>137<br>(5)<br>137<br>(5)<br>137<br>(5)<br>136<br>(5)<br>137<br>(5)<br>137<br>(5)<br>137<br>(5)<br>137<br>(5)<br>137<br>(5)<br>137<br>(5)<br>136<br>(5)<br>137<br>(5)<br>137<br>(5)<br>137<br>(5)<br>137<br>(5)<br>137<br>(5)<br>137<br>(5)<br>137<br>(5)<br>137<br>(5)<br>137<br>(5)<br>137<br>(5)<br>137<br>(5)<br>137<br>(5)<br>137<br>(5)<br>137<br>(5)<br>137<br>(5)<br>137<br>(5)<br>137<br>(5)<br>137<br>(5)<br>137<br>(5)<br>137<br>(5)<br>137<br>(5)<br>137<br>(5)<br>137<br>(5)<br>137<br>(5)<br>137<br>(5)<br>137<br>(5)<br>137<br>(5)<br>137<br>(5)<br>137<br>(5)<br>137<br>(5)<br>137<br>(5)<br>137<br>(5)<br>137<br>(5)<br>137<br>(5)<br>137<br>(5)<br>137<br>(5)<br>137<br>(5)<br>137<br>(5)<br>137<br>(5)<br>137<br>(5)<br>137<br>(5)<br>137<br>(5)<br>137<br>(5)<br>137<br>(5)<br>137<br>(5)<br>137<br>(5)<br>137<br>(5)<br>137<br>(5)<br>137<br>(5)<br>137<br>(5)<br>137<br>(5)<br>137<br>(5)<br>137<br>(5)<br>137<br>(5)<br>137<br>(5)<br>137<br>(5)<br>137<br>(5)<br>137<br>(5)<br>137<br>(5)<br>137<br>(5)<br>137<br>(5)<br>137<br>(5)<br>137<br>(5)<br>137<br>(5)<br>137<br>(5)<br>137<br>(5)<br>137<br>(5)<br>137<br>(5)<br>137<br>(5)<br>137<br>(5)<br>137<br>(5)<br>137<br>(5)<br>137<br>(5)<br>137<br>(5)<br>137<br>(5)<br>137<br>(5)<br>137<br>(5)<br>137<br>(5)<br>137<br>(5)<br>137<br>(5)<br>137<br>(5)<br>137<br>(5)<br>137<br>(5)<br>137<br>(5)<br>137<br>(5)<br>137<br>(5)<br>137<br>(5)<br>137<br>(5)<br>137<br>(5)<br>137<br>(5)<br>137<br>(5)<br>137<br>(5)<br>137<br>(5)<br>137<br>(5)<br>137<br>(5)<br>137<br>(5)<br>137<br>(5)<br>137<br>(5)<br>137<br>(5)<br>137<br>(5)<br>137<br>(5)<br>137<br>(5)<br>137<br>(5)<br>137<br>(5)<br>137<br>(5)<br>137<br>(5)<br>137<br>(5)<br>137<br>(5)<br>137<br>(5)<br>137<br>(5)<br>137<br>(5)<br>137<br>(5)<br>137<br>(5)<br>137<br>(5)<br>137<br>(5)<br>137<br>(5)<br>137<br>(5)<br>137<br>(5)<br>137<br>(5)<br>137<br>(5)<br>137<br>(5)<br>137<br>(5)<br>137<br>(5)<br>137<br>(5)<br>137<br>(5)<br>137<br>(5)<br>137<br>(5)<br>137<br>(5)<br>137<br>(5)<br>137<br>(5)<br>137<br>(5)<br>137<br>(5)<br>137<br>(5)<br>137<br>(5)<br>137<br>(5)<br>137<br>(5)<br>137<br>(5)<br>137<br>(5)<br>137<br>(5)<br>137<br>(5)<br>137<br>(5)<br>137<br>(5)<br>137<br>(5)<br>137<br>(5)<br>137<br>(5)<br>137<br>(5)<br>137<br>(5)<br>137<br>(5)<br>137<br>(5)<br>137<br>(5)<br>137<br>(5)<br>137<br>(5)<br>137<br>(5)<br>137<br>(5)<br>137<br>(5)<br>137<br>(5)<br>137<br>(5)<br>137<br>(5)<br>137<br>(5)<br>137<br>(5)<br>137<br>(5)<br>137<br>(5)<br>137<br>(5)<br>137<br>(5)<br>137<br>(5)<br>137<br>(5)<br>137<br>(5)<br>137<br>(5)<br>137<br>(5)<br>137<br>(5)<br>137<br>(5)<br>137<br>(5)<br>137<br>(5)<br>137<br>(5)<br>137<br>(5)<br>137<br>(5)<br>137<br>(5)<br>137<br>(5)<br>137<br>(5)<br>137<br>(5)<br>137<br>(5)<br>137<br>(5)<br>137<br>(5)<br>137<br>(5)<br>137<br>(5)<br>137<br>(5)<br>137<br>(5)<br>137<br>(5)<br>137<br>(5)<br>137<br>(5)<br>137<br>( | F<br>24<br>(5)<br>(5)<br>55<br>(5)<br>(5)<br>(5)<br>(5)<br>(5)<br>(5)<br>(5)  | 3<br>4<br>3<br>9<br>7<br>9<br>7<br>9<br>27<br>16<br>06<br>00<br>6<br>3  | DYC<br>6<br>(2)<br>9<br>(3)<br>10<br>(4)<br>13<br>(5)<br>28<br>(5)<br>23<br>(5)<br>29<br>(5)<br>32<br>(5)<br>21<br>(6)<br>13   | G2<br>21<br>(5)<br>15<br>(5)<br>21<br>(5)<br>21<br>(5)<br>21<br>(5)<br>25<br>(5)<br>40<br>(5)<br>54<br>(5)<br>80<br>(5)<br>80<br>(5)<br>30               | +           2           (6)           2           (6)           1           (5)           1           (5)           2           (6)           2           (6)           2           (6)           2           (6)           (7)           (8)           (9)           (10)           (10)           (10)           (10)           (10)  | H1<br>1<br>3<br>4<br>3<br>4<br>3<br>5<br>5<br>5<br>5<br>5<br>5<br>6   | H2<br>21<br>(5)<br>21<br>(6)<br>14<br>(5)<br>14<br>(5)<br>36<br>(6)<br>36<br>(6)<br>36<br>(6)<br>34<br>(5)<br>58<br>(6)<br>42<br>(6)<br>16                           | H3<br>18<br>(5)<br>21<br>(5)<br>17<br>(5)<br>19<br>19<br>(5)<br>566<br>(5)<br>49<br>(5)<br>69<br>(5)<br>87<br>(5)<br>87<br>(5)<br>19<br>19<br>19<br>19<br>19<br>19<br>50<br>50<br>17<br>(5)<br>17<br>50<br>17<br>50<br>17<br>50<br>17<br>50<br>17<br>50<br>17<br>50<br>17<br>50<br>17<br>50<br>17<br>50<br>17<br>50<br>17<br>50<br>17<br>50<br>17<br>50<br>17<br>50<br>50<br>50<br>50<br>50<br>50<br>50<br>17<br>50<br>50<br>50<br>50<br>50<br>50<br>50<br>50<br>50<br>50   |            | BYC<br>15<br>4<br>4<br>5<br>5<br>5<br>5<br>5<br>5<br>5<br>5<br>5<br>5<br>5<br>5<br>5                                      | North<br>PC<br>43<br>(4)<br>48<br>(4)<br>76<br>(4)<br>54<br>(4)<br>55<br>(4)<br>55<br>(4)<br>27<br>(4)<br>27<br>(4)<br>18<br>(4)<br>10<br>(5)<br>7        |  | Arm<br>RNSYS<br>106<br>50<br>122<br>50<br>115<br>50<br>52<br>55<br>52<br>55<br>144<br>50<br>144<br>50<br>144<br>50<br>144<br>50<br>144<br>50<br>15<br>50<br>106<br>106<br>106<br>106<br>106<br>106<br>106<br>10   | AYC<br>8<br>(5)<br>7<br>(5)<br>10<br>(5)<br>13<br>(5)<br>13<br>(5)<br>13<br>(5)<br>14<br>(5)<br>13<br>(5)<br>13<br>(5)<br>13<br>(5)<br>13<br>(5)<br>13<br>(5)<br>13<br>(5)<br>13<br>(5)<br>13<br>(5)<br>13<br>(5)<br>13<br>(5)<br>13<br>(5)<br>13<br>(5)<br>13<br>(5)<br>13<br>(5)<br>13<br>(5)<br>13<br>(5)<br>13<br>(5)<br>13<br>(5)<br>13<br>(5)<br>13<br>(5)<br>13<br>(5)<br>13<br>(5)<br>13<br>(5)<br>13<br>(5)<br>13<br>(5)<br>13<br>(5)<br>13<br>(5)<br>13<br>(5)<br>13<br>(5)<br>13<br>(5)<br>13<br>(5)<br>13<br>(5)<br>13<br>(5)<br>13<br>(5)<br>13<br>(5)<br>13<br>(5)<br>13<br>(5)<br>13<br>(5)<br>13<br>(5)<br>13<br>(5)<br>13<br>(5)<br>13<br>(5)<br>13<br>(5)<br>13<br>(5)<br>13<br>(5)<br>13<br>(5)<br>13<br>(5)<br>13<br>(5)<br>13<br>(5)<br>13<br>(5)<br>13<br>(5)<br>13<br>(5)<br>13<br>(5)<br>13<br>(5)<br>13<br>(5)<br>13<br>(5)<br>13<br>(5)<br>12<br>(5)<br>13<br>(5)<br>13<br>(5)<br>12<br>(5)<br>13<br>(5)<br>13<br>(5)<br>13<br>(5)<br>12<br>(5)<br>13<br>(5)<br>13<br>(5)<br>12<br>(5)<br>13<br>(5)<br>12<br>(5)<br>13<br>(5)<br>12<br>(5)<br>13<br>(5)<br>12<br>(5)<br>13<br>(5)<br>12<br>(5)<br>13<br>(5)<br>12<br>(5)<br>12<br>(5)<br>12<br>(5)<br>12<br>(5)<br>12<br>(5)<br>12<br>(5)<br>12<br>(5)<br>12<br>(5)<br>12<br>(5)<br>12<br>(5)<br>12<br>(5)<br>12<br>(5)<br>12<br>(5)<br>12<br>(5)<br>12<br>(5)<br>12<br>(5)<br>12<br>(5)<br>12<br>(5)<br>12<br>(5)<br>12<br>(5)<br>12<br>(5)<br>12<br>(5)<br>12<br>(5)<br>12<br>(5)<br>12<br>(5)<br>12<br>(5)<br>12<br>(5)<br>12<br>(5)<br>12<br>(5)<br>12<br>(5)<br>12<br>(5)<br>12<br>(5)<br>12<br>(5)<br>12<br>(5)<br>12<br>(5)<br>12<br>(5)<br>12<br>(5)<br>12<br>(5)<br>12<br>(5)<br>12<br>(5)<br>12<br>(5)<br>12<br>(5)<br>12<br>(5)<br>12<br>(5)<br>12<br>(5)<br>12<br>(5)<br>12<br>(5)<br>12<br>(5)<br>12<br>(5)<br>12<br>(5)<br>12<br>(5)<br>12<br>(5)<br>12<br>(5)<br>12<br>(5)<br>12<br>(5)<br>12<br>(5)<br>12<br>(5)<br>12<br>(5)<br>12<br>(5)<br>12<br>(5)<br>12<br>(5)<br>12<br>(5)<br>12<br>(5)<br>12<br>(5)<br>12<br>(5)<br>12<br>(5)<br>12<br>(5)<br>12<br>(5)<br>12<br>(5)<br>12<br>(5)<br>12<br>(5)<br>12<br>(5)<br>12<br>(5)<br>12<br>(5)<br>12<br>(5)<br>12<br>(5)<br>12<br>(5)<br>12<br>(5)<br>12<br>(5)<br>12<br>(5)<br>12<br>(5)<br>12<br>(5)<br>12<br>(5)<br>12<br>(5)<br>12<br>(5)<br>12<br>(5)<br>12<br>(5)<br>12<br>(5)<br>12<br>(5)<br>12<br>(5)<br>12<br>(5)<br>12<br>(5)<br>12<br>(5)<br>12<br>(5)<br>12<br>(5)<br>12<br>(5)<br>12<br>(5)<br>12<br>(5)<br>12<br>(5)<br>12<br>(5)<br>12<br>(5)<br>12<br>(5)<br>12<br>(5)<br>12<br>(5)<br>12<br>(5)<br>12<br>(5)<br>12<br>(5)<br>12<br>(5)<br>12<br>(5)<br>12<br>(5)<br>12<br>(5)<br>12<br>(5)<br>12<br>(5)<br>12<br>(5)<br>12<br>(5)<br>12<br>(5)<br>12<br>(5)<br>12<br>(5)<br>12<br>(5)<br>12<br>(5)<br>12<br>(5)<br>12<br>(5)<br>12<br>(5)<br>12<br>(5)<br>12<br>(5)<br>12<br>(5)<br>12<br>(5)<br>12<br>(5)<br>12<br>(5)<br>12<br>(5)<br>12<br>(5)<br>12<br>(5)<br>12<br>(5)<br>12<br>(5)<br>12<br>(5)<br>12<br>(5)<br>12<br>(5)<br>12<br>(5)<br>12<br>(5)<br>12<br>(5)<br>12<br>(5)<br>12<br>(5)<br>12<br>(5) |
| Survey92<br>Survey93<br>Survey94<br>Survey95<br>Survey96<br>Survey97<br>Survey98<br>Survey99<br>Survey100<br>Survey10  | Bedford<br>F1<br>19<br>(5)<br>16<br>(5)<br>15<br>(5)<br>18<br>(5)<br>25<br>(5)<br>33<br>(5)<br>33<br>(5)<br>38<br>(5)<br>25<br>(5)<br>33<br>(5)<br>25<br>(5)<br>33<br>(5)<br>25<br>(5)<br>25<br>(5)<br>25<br>(5)<br>23<br>(5)<br>23<br>(5)<br>23<br>(5)<br>23<br>(5)<br>23<br>(5)<br>25<br>(5)<br>25<br>(5)<br>25<br>(5)<br>25<br>(5)<br>25<br>(5)<br>25<br>(5)<br>25<br>(5)<br>25<br>(5)<br>25<br>(5)<br>25<br>(5)<br>25<br>(5)<br>25<br>(5)<br>25<br>(5)<br>25<br>(5)<br>25<br>(5)<br>25<br>(5)<br>25<br>(5)<br>25<br>(5)<br>25<br>(5)<br>25<br>(5)<br>25<br>(5)<br>25<br>(5)<br>25<br>(5)<br>25<br>(5)<br>25<br>(5)<br>25<br>(5)<br>25<br>(5)<br>25<br>(5)<br>25<br>(5)<br>25<br>(5)<br>25<br>(5)<br>25<br>(5)<br>25<br>(5)<br>25<br>(5)<br>25<br>(5)<br>25<br>(5)<br>25<br>(5)<br>25<br>(5)<br>25<br>(5)<br>25<br>(5)<br>25<br>(5)<br>25<br>(5)<br>25<br>(5)<br>25<br>(5)<br>25<br>(5)<br>25<br>(5)<br>25<br>(5)<br>25<br>(5)<br>25<br>(5)<br>25<br>(5)<br>25<br>(5)<br>25<br>(5)<br>25<br>(5)<br>25<br>(5)<br>25<br>(5)<br>25<br>(5)<br>25<br>(5)<br>25<br>(5)<br>25<br>(5)<br>25<br>(5)<br>25<br>(5)<br>25<br>(5)<br>25<br>(5)<br>25<br>(5)<br>25<br>(5)<br>25<br>(5)<br>25<br>(5)<br>25<br>(5)<br>25<br>(5)<br>25<br>(5)<br>25<br>(5)<br>25<br>(5)<br>25<br>(5)<br>25<br>(5)<br>25<br>(5)<br>25<br>(5)<br>25<br>(5)<br>25<br>(5)<br>25<br>(5)<br>25<br>(5)<br>25<br>(5)<br>25<br>(5)<br>25<br>(5)<br>25<br>(5)<br>25<br>(5)<br>25<br>(5)<br>25<br>(5)<br>25<br>(5)<br>25<br>(5)<br>25<br>(5)<br>25<br>(5)<br>25<br>(5)<br>25<br>(5)<br>25<br>(5)<br>25<br>(5)<br>25<br>(5)<br>25<br>(5)<br>25<br>(5)<br>25<br>(5)<br>25<br>(5)<br>25<br>(5)<br>25<br>(5)<br>25<br>(5)<br>25<br>(5)<br>25<br>(5)<br>25<br>(5)<br>25<br>(5)<br>25<br>(5)<br>25<br>(5)<br>25<br>(5)<br>25<br>(5)<br>25<br>(5)<br>25<br>(5)<br>25<br>(5)<br>25<br>(5)<br>25<br>(5)<br>25<br>(5)<br>25<br>(5)<br>25<br>(5)<br>25<br>(5)<br>25<br>(5)<br>25<br>(5)<br>(5)<br>25<br>(5)<br>(5)<br>25)<br>(5)<br>(5)<br>(5)<br>(5)<br>(5)<br>(5)<br>(5)<br>(5)<br>(5)<br>(  | Basin<br>F2<br>47<br>(5)<br>123<br>(5)<br>136<br>(5)<br>102<br>(5)<br>117<br>(5)<br>117<br>(5)<br>1111<br>(5)<br>1111<br>(5)<br>150<br>(5)<br>136<br>(5)<br>92  | F<br>24<br>(5)<br>(5)<br>55<br>(5)<br>(5)<br>(5)<br>(5)<br>(5)<br>(5)<br>(5)  | 3<br>4<br>3<br>9<br>7<br>9<br>27<br>16<br>06<br>00<br>5<br>3<br>1   | DYC<br>6<br>(2)<br>9<br>(3)<br>10<br>(4)<br>13<br>(5)<br>28<br>(5)<br>23<br>(5)<br>23<br>(5)<br>23<br>(5)<br>23<br>(5)<br>23<br>(5)<br>23<br>(5)<br>23<br>(5)<br>23<br>(5)<br>21<br>(5)<br>21<br>(5)<br>23<br>(5)<br>21<br>(5)<br>21<br>(5)<br>23<br>(5)<br>21<br>(5)<br>21<br>(5)<br>21<br>(5)<br>21<br>(5)<br>21<br>(5)<br>21<br>(5)<br>21<br>(5)<br>21<br>(5)<br>21<br>(5)<br>21<br>(5)<br>21<br>(5)<br>21<br>(5)<br>21<br>(5)<br>21<br>(5)<br>21<br>(5)<br>21<br>(5)<br>21<br>(5)<br>21<br>(5)<br>21<br>(5)<br>21<br>(5)<br>21<br>(5)<br>21<br>(5)<br>21<br>(5)<br>21<br>(5)<br>21<br>(5)<br>21<br>(5)<br>21<br>(5)<br>21<br>(5)<br>21<br>(5)<br>21<br>(5)<br>21<br>(5)<br>21<br>(5)<br>21<br>(5)<br>21<br>(5)<br>21<br>(5)<br>21<br>(5)<br>21<br>(5)<br>21<br>(5)<br>21<br>(5)<br>21<br>(5)<br>21<br>(5)<br>21<br>(5)<br>21<br>(5)<br>21<br>(5)<br>21<br>(5)<br>21<br>(5)<br>21<br>(5)<br>21<br>(5)<br>21<br>(5)<br>21<br>(5)<br>21<br>(5)<br>21<br>(5)<br>21<br>(5)<br>21<br>(5)<br>21<br>(5)<br>21<br>(5)<br>21<br>(5)<br>21<br>(5)<br>21<br>(5)<br>21<br>(5)<br>21<br>(5)<br>21<br>(5)<br>21<br>(5)<br>21<br>(5)<br>21<br>(5)<br>21<br>(5)<br>21<br>(5)<br>21<br>(5)<br>21<br>(5)<br>21<br>(5)<br>21<br>(5)<br>21<br>(5)<br>21<br>(5)<br>21<br>(5)<br>21<br>(5)<br>(5)<br>(5)<br>(5)<br>(5)<br>(5)<br>(5)<br>(5) | G2<br>21<br>(5)<br>15<br>(5)<br>21<br>(5)<br>21<br>(5)<br>225<br>(5)<br>40<br>(6)<br>54<br>(5)<br>80<br>(6)<br>98<br>(5)<br>80<br>(5)<br>30<br>(5)<br>36 | +         - | H1<br>1<br>1<br>9<br>9<br>1<br>1<br>1<br>1<br>1<br>1<br>1<br>1<br>1<br>1<br>1<br>1<br>1                     | H2<br>21<br>(5)<br>21<br>(5)<br>14<br>(5)<br>14<br>(5)<br>14<br>(5)<br>36<br>(5)<br>36<br>(5)<br>36<br>(5)<br>36<br>(5)<br>36<br>(5)<br>36<br>(5)<br>16<br>(6)<br>22 | H3<br>18<br>(5)<br>21<br>(5)<br>17<br>(5)<br>19<br>(5)<br>32<br>(5)<br>566<br>(5)<br>49<br>(5)<br>69<br>(5)<br>87<br>(5)<br>87<br>(5)<br>16<br>16<br>17<br>(5)<br>19<br>19<br>(5)<br>56<br>(5)<br>19<br>19<br>(5)<br>56<br>(5)<br>56<br>(5)<br>56<br>(5)<br>56<br>(5)<br>56<br>(5)<br>56<br>(5)<br>56<br>(5)<br>56<br>(5)<br>56<br>(5)<br>56<br>(5)<br>56<br>(5)<br>56<br>(5)<br>56<br>(5)<br>56<br>(5)<br>56<br>(5)<br>56<br>(5)<br>56<br>(5)<br>56<br>(5)<br>56<br>(5)<br>56<br>(5)<br>56<br>(5)<br>56<br>(5)<br>56<br>(5)<br>56<br>(5)<br>56<br>(5)<br>56<br>(5)<br>56<br>(5)<br>56<br>(5)<br>56<br>(5)<br>56<br>(5)<br>56<br>(5)<br>56<br>(5)<br>56<br>(5)<br>56<br>(5)<br>56<br>(5)<br>56<br>(5)<br>56<br>(5)<br>56<br>(5)<br>56<br>(5)<br>56<br>(5)<br>87<br>(5)<br>87<br>(5)<br>87<br>(5)<br>87<br>(5)<br>87<br>(5)<br>87<br>(5)<br>87<br>(5)<br>87<br>(5)<br>87<br>(5)<br>87<br>(5)<br>87<br>(5)<br>87<br>(5)<br>87<br>(5)<br>87<br>(5)<br>87<br>(5)<br>87<br>(5)<br>87<br>(5)<br>87<br>(5)<br>87<br>(5)<br>87<br>(5)<br>87<br>(5)<br>87<br>(5)<br>87<br>(5)<br>87<br>(5)<br>87<br>(5)<br>87<br>(5)<br>87<br>(5)<br>87<br>(5)<br>87<br>(5)<br>87<br>(5)<br>87<br>(5)<br>87<br>(5)<br>87<br>(5)<br>87<br>(5)<br>87<br>(5)<br>87<br>(5)<br>87<br>(5)<br>87<br>(5)<br>87<br>(5)<br>87<br>(5)<br>87<br>(5)<br>87<br>(5)<br>87<br>(5)<br>87<br>(5)<br>87<br>(5)<br>87<br>(5)<br>87<br>(5)<br>87<br>(5)<br>87<br>(5)<br>87<br>(5)<br>87<br>(5)<br>87<br>(5)<br>87<br>(5)<br>87<br>(5)<br>87<br>(5)<br>87<br>(5)<br>87<br>(5)<br>87<br>(5)<br>87<br>(5)<br>87<br>(5)<br>87<br>(5)<br>87<br>(5)<br>87<br>(5)<br>87<br>(5)<br>87<br>(5)<br>87<br>(5)<br>87<br>(5)<br>87<br>(5)<br>87<br>(5)<br>87<br>(5)<br>87<br>(5)<br>87<br>(5)<br>87<br>(5)<br>87<br>(5)<br>87<br>(5)<br>87<br>(5)<br>87<br>(5)<br>87<br>(5)<br>87<br>(5)<br>87<br>(5)<br>87<br>(5)<br>87<br>(5)<br>87<br>(5)<br>87<br>(5)<br>87<br>(5)<br>87<br>(5)<br>87<br>(5)<br>87<br>(5)<br>87<br>(5)<br>87<br>(5)<br>87<br>(5)<br>87<br>(5)<br>87<br>(5)<br>87<br>(5)<br>87<br>(5)<br>87<br>(5)<br>87<br>(5)<br>87<br>(5)<br>87<br>(5)<br>87<br>(5)<br>87<br>(5)<br>87<br>(5)<br>87<br>(5)<br>87<br>(5)<br>87<br>(5)<br>87<br>(5)<br>87<br>(5)<br>87<br>(5)<br>87<br>(5)<br>87<br>(5)<br>87<br>(5)<br>87<br>(5)<br>87<br>(5)<br>87<br>(5)<br>87<br>(5)<br>87<br>(5)<br>87<br>(5)<br>87<br>(5)<br>87<br>(5)<br>87<br>(5)<br>87<br>(5)<br>87<br>(5)<br>87<br>(5)<br>87<br>(5)<br>87<br>(5)<br>87<br>(5)<br>87<br>(5)<br>87<br>(5)<br>87<br>(5)<br>87<br>(5)<br>87<br>(5)<br>87<br>(5)<br>(5)<br>87<br>(5)<br>(5)<br>(5)<br>(5)<br>(5)<br>(5)<br>(5)<br>(5)<br>(5)<br>(5)  |            | BYC<br>15<br>4<br>10<br>5<br>5<br>5<br>5<br>5<br>5<br>5<br>5<br>5<br>5<br>5<br>5<br>5                                     | North<br>PC<br>43<br>(4)<br>76<br>(4)<br>54<br>(4)<br>55<br>(4)<br>42<br>(4)<br>27<br>(4)<br>42<br>(4)<br>27<br>(4)<br>10<br>(5)<br>7<br>(5)<br>55        | West /   | Arm<br>RNSYS<br>106<br>50<br>1222<br>50<br>115<br>50<br>103<br>50<br>52<br>50<br>144<br>50<br>52<br>50<br>144<br>50<br>52<br>50<br>144<br>50<br>52<br>50<br>144<br>50<br>52<br>50<br>52<br>50<br>52<br>50<br>52<br>50<br>52<br>50<br>52<br>50<br>52<br>50<br>52<br>50<br>52<br>50<br>52<br>50<br>52<br>50<br>52<br>50<br>52<br>50<br>52<br>50<br>52<br>50<br>52<br>50<br>52<br>50<br>52<br>50<br>52<br>50<br>52<br>50<br>52<br>50<br>52<br>50<br>52<br>50<br>52<br>50<br>52<br>50<br>52<br>50<br>52<br>50<br>52<br>50<br>52<br>50<br>52<br>50<br>52<br>50<br>52<br>50<br>52<br>50<br>52<br>50<br>52<br>50<br>52<br>50<br>52<br>50<br>52<br>50<br>52<br>50<br>52<br>50<br>52<br>50<br>52<br>50<br>52<br>50<br>52<br>50<br>52<br>50<br>52<br>50<br>52<br>50<br>52<br>50<br>52<br>50<br>52<br>50<br>52<br>50<br>52<br>50<br>52<br>50<br>52<br>50<br>52<br>50<br>52<br>50<br>52<br>50<br>52<br>50<br>52<br>50<br>52<br>50<br>52<br>50<br>52<br>50<br>52<br>50<br>52<br>50<br>52<br>50<br>52<br>50<br>52<br>50<br>52<br>50<br>52<br>50<br>52<br>50<br>52<br>50<br>52<br>50<br>52<br>50<br>52<br>50<br>52<br>50<br>52<br>50<br>52<br>50<br>52<br>50<br>52<br>50<br>52<br>50<br>52<br>50<br>52<br>50<br>52<br>50<br>52<br>50<br>52<br>50<br>52<br>50<br>52<br>50<br>52<br>50<br>52<br>50<br>52<br>50<br>52<br>50<br>52<br>50<br>52<br>50<br>52<br>50<br>52<br>50<br>52<br>50<br>52<br>50<br>52<br>50<br>52<br>50<br>52<br>50<br>50<br>50<br>50<br>50<br>50<br>50<br>50<br>50<br>50 | AYC<br>8<br>(5)<br>7<br>(5)<br>10<br>(5)<br>13<br>(6)<br>13<br>(6)<br>14<br>(6)<br>13<br>(6)<br>13<br>(6)<br>12<br>(6)<br>13<br>(6)<br>13<br>(6)<br>13<br>(7)<br>13<br>(6)<br>13<br>(6)<br>13<br>(6)<br>13<br>(6)<br>13<br>(6)<br>13<br>(6)<br>13<br>(6)<br>13<br>(6)<br>13<br>(6)<br>13<br>(6)<br>13<br>(6)<br>13<br>(6)<br>13<br>(6)<br>13<br>(6)<br>13<br>(6)<br>13<br>(6)<br>13<br>(6)<br>13<br>(6)<br>13<br>(6)<br>13<br>(6)<br>13<br>(6)<br>13<br>(6)<br>13<br>(6)<br>13<br>(6)<br>13<br>(6)<br>13<br>(6)<br>13<br>(6)<br>13<br>(6)<br>13<br>(6)<br>13<br>(6)<br>13<br>(6)<br>13<br>(6)<br>13<br>(6)<br>13<br>(6)<br>13<br>(6)<br>13<br>(6)<br>13<br>(6)<br>13<br>(6)<br>13<br>(6)<br>13<br>(6)<br>13<br>(6)<br>13<br>(6)<br>13<br>(6)<br>13<br>(6)<br>13<br>(6)<br>13<br>(6)<br>13<br>(6)<br>13<br>(6)<br>13<br>(6)<br>13<br>(6)<br>13<br>(6)<br>13<br>(6)<br>13<br>(6)<br>13<br>(6)<br>13<br>(6)<br>13<br>(6)<br>13<br>(6)<br>12<br>(6)<br>13<br>(6)<br>12<br>(6)<br>13<br>(6)<br>12<br>(6)<br>13<br>(6)<br>12<br>(6)<br>13<br>(6)<br>12<br>(6)<br>13<br>(6)<br>17<br>(7)<br>17<br>(7)<br>17<br>(7)<br>17<br>(7)<br>17<br>(7)<br>17<br>(7)<br>17<br>(7)<br>17<br>(7)<br>17<br>(7)<br>17<br>(7)<br>17<br>(7)<br>17<br>(7)<br>17<br>(7)<br>17<br>(7)<br>17<br>(7)<br>17<br>(7)<br>17<br>(7)<br>17<br>(7)<br>17<br>(7)<br>17<br>(7)<br>17<br>(7)<br>17<br>(7)<br>17<br>(7)<br>17<br>(7)<br>17<br>(7)<br>17<br>(7)<br>17<br>(7)<br>17<br>(7)<br>17<br>(7)<br>17<br>(7)<br>17<br>(7)<br>17<br>(7)<br>17<br>(7)<br>17<br>(7)<br>17<br>(7)<br>17<br>(7)<br>17<br>(7)<br>17<br>(7)<br>17<br>(7)<br>17<br>(7)<br>17<br>(7)<br>17<br>(7)<br>17<br>(7)<br>17<br>(7)<br>17<br>(7)<br>17<br>(7)<br>17<br>(7)<br>17<br>(7)<br>17<br>(7)<br>17<br>(7)<br>17<br>(7)<br>17<br>(7)<br>17<br>(7)<br>17<br>(7)<br>17<br>(7)<br>17<br>(7)<br>17<br>(7)<br>17<br>(7)<br>17<br>(7)<br>17<br>(7)<br>17<br>(7)<br>17<br>(7)<br>17<br>(7)<br>17<br>(7)<br>17<br>(7)<br>17<br>(7)<br>17<br>(7)<br>17<br>(7)<br>17<br>(7)<br>17<br>(7)<br>17<br>(7)<br>17<br>(7)<br>17<br>(7)<br>17<br>(7)<br>17<br>(7)<br>17<br>(7)<br>17<br>(7)<br>17<br>(7)<br>17<br>(7)<br>17<br>(7)<br>17<br>(7)<br>17<br>(7)<br>17<br>(7)<br>17<br>(7)<br>17<br>(7)<br>17<br>(7)<br>17<br>(7)<br>17<br>(7)<br>17<br>(7)<br>17<br>(7)<br>17<br>(7)<br>17<br>(7)<br>17<br>(7)<br>17<br>(7)<br>17<br>(7)<br>17<br>(7)<br>17<br>(7)<br>17<br>(7)<br>17<br>(7)<br>17<br>(7)<br>17<br>(7)<br>17<br>(7)<br>17<br>(7)<br>17<br>(7)<br>17<br>(7)<br>17<br>(7)<br>17<br>(7)<br>17<br>(7)<br>17<br>(7)<br>17<br>(7)<br>17<br>(7)<br>17<br>(7)<br>17<br>(7)<br>17<br>(7)<br>17<br>(7)<br>17<br>(7)<br>17<br>(7)<br>17<br>(7)<br>17<br>(7)<br>17<br>(7)<br>(7)<br>(7)<br>(7)<br>(7)<br>(7)<br>(7)<br>(7)<br>(7)<br>(7)  |
| Survey92<br>Survey93<br>Survey94<br>Survey95<br>Survey96<br>Survey97<br>Survey99<br>Survey99<br>Survey100<br>Survey100 | Bedford<br>F1<br>19<br>(5)<br>16<br>(5)<br>15<br>(5)<br>25<br>(5)<br>33<br>(6)<br>33<br>(5)<br>45<br>(5)<br>61<br>(5)<br>61<br>(5)<br>23<br>3<br>(5)<br>23<br>3<br>(5)<br>23<br>3<br>(5)<br>23<br>3<br>(5)<br>23<br>3<br>(5)<br>23<br>3<br>(5)<br>23<br>3<br>(5)<br>23<br>(5)<br>23<br>(5)<br>23<br>(5)<br>23<br>(5)<br>23<br>(5)<br>23<br>(5)<br>23<br>(5)<br>23<br>(5)<br>23<br>(5)<br>25<br>(5)<br>25<br>(5)<br>25<br>(5)<br>25<br>(5)<br>25<br>(5)<br>25<br>(5)<br>25<br>(5)<br>25<br>(5)<br>25<br>(5)<br>25<br>(5)<br>25<br>(5)<br>25<br>(5)<br>25<br>(5)<br>25<br>(5)<br>25<br>(5)<br>25<br>(5)<br>25<br>(5)<br>25<br>(5)<br>25<br>(5)<br>25<br>(5)<br>25<br>(5)<br>25<br>(5)<br>25<br>(5)<br>25<br>(5)<br>25<br>(5)<br>25<br>(5)<br>25<br>(5)<br>25<br>(5)<br>25<br>(5)<br>25<br>(5)<br>25<br>(5)<br>25<br>(5)<br>25<br>(5)<br>25<br>(5)<br>25<br>(5)<br>25<br>(5)<br>25<br>(5)<br>25<br>(5)<br>25<br>(5)<br>25<br>(5)<br>25<br>(5)<br>25<br>(5)<br>25<br>(5)<br>25<br>(5)<br>25<br>(5)<br>25<br>(5)<br>25<br>(5)<br>25<br>(5)<br>25<br>(5)<br>25<br>(5)<br>25<br>(5)<br>25<br>(5)<br>25<br>(5)<br>25<br>(5)<br>25<br>(5)<br>25<br>(5)<br>25<br>(5)<br>25<br>(5)<br>25<br>(5)<br>25<br>(5)<br>25<br>(5)<br>25<br>(5)<br>25<br>(5)<br>25<br>(5)<br>25<br>(5)<br>25<br>(5)<br>25<br>(5)<br>25<br>(5)<br>25<br>(5)<br>25<br>(5)<br>25<br>(5)<br>25<br>(5)<br>25<br>(5)<br>25<br>(5)<br>25<br>(5)<br>25<br>(5)<br>25<br>(5)<br>25<br>(5)<br>25<br>(5)<br>25<br>(5)<br>25<br>(5)<br>25<br>(5)<br>25<br>(5)<br>25<br>(5)<br>25<br>(5)<br>25<br>(5)<br>25<br>(5)<br>25<br>(5)<br>25<br>(5)<br>25<br>(5)<br>25<br>(5)<br>25<br>(5)<br>25<br>(5)<br>25<br>(5)<br>25<br>(5)<br>25<br>(5)<br>25<br>(5)<br>25<br>(5)<br>25<br>(5)<br>25<br>(5)<br>25<br>(5)<br>25<br>(5)<br>25<br>(5)<br>25<br>(5)<br>25<br>(5)<br>25<br>(5)<br>25<br>(5)<br>25<br>(5)<br>25<br>(5)<br>25<br>(5)<br>25<br>(5)<br>25<br>(5)<br>25<br>(5)<br>25<br>(5)<br>25<br>(5)<br>25<br>(5)<br>25<br>(5)<br>25)<br>25<br>(5)<br>25<br>(5)<br>25<br>(5)<br>25<br>(5)<br>25<br>(5)<br>25<br>(5)<br>25<br>(5)<br>25<br>(5)<br>25<br>(5)<br>25<br>(5)<br>25<br>(5)<br>25<br>(5)<br>25<br>(5)<br>25<br>(5)<br>25<br>(5)<br>25<br>(5)<br>25<br>(5)<br>(5)<br>25<br>(5)<br>(5)<br>(5)<br>(5)<br>(5)<br>(5)<br>(5)<br>(5)<br>(5)<br>(5 | Basin<br>F2<br>47<br>(5)<br>123<br>(5)<br>136<br>(5)<br>102<br>(5)<br>117<br>(5)<br>117<br>(5)<br>117<br>(5)<br>1111<br>(5)<br>152<br>(5)<br>136<br>(5)<br>136<br>(5)<br>136<br>(5)<br>136<br>(5)<br>136<br>(5)<br>136<br>(5)<br>137<br>(5)<br>137<br>(5)<br>137<br>(5)<br>137<br>(5)<br>137<br>(5)<br>137<br>(5)<br>137<br>(5)<br>137<br>(5)<br>137<br>(5)<br>137<br>(5)<br>137<br>(5)<br>137<br>(5)<br>137<br>(5)<br>137<br>(5)<br>137<br>(5)<br>137<br>(5)<br>137<br>(5)<br>137<br>(5)<br>137<br>(5)<br>137<br>(5)<br>137<br>(5)<br>137<br>(5)<br>137<br>(5)<br>137<br>(5)<br>137<br>(5)<br>137<br>(5)<br>137<br>(5)<br>137<br>(5)<br>137<br>(5)<br>137<br>(5)<br>137<br>(5)<br>137<br>(5)<br>137<br>(5)<br>137<br>(5)<br>137<br>(5)<br>137<br>(5)<br>137<br>(5)<br>137<br>(5)<br>137<br>(5)<br>137<br>(5)<br>137<br>(5)<br>137<br>(5)<br>137<br>(5)<br>137<br>(5)<br>137<br>(5)<br>137<br>(5)<br>137<br>(5)<br>137<br>(5)<br>137<br>(5)<br>137<br>(5)<br>137<br>(5)<br>137<br>(5)<br>137<br>(5)<br>137<br>(5)<br>137<br>(5)<br>137<br>(5)<br>137<br>(5)<br>137<br>(5)<br>137<br>(5)<br>137<br>(5)<br>137<br>(5)<br>137<br>(5)<br>137<br>(5)<br>137<br>(5)<br>137<br>(5)<br>137<br>(5)<br>137<br>(5)<br>137<br>(5)<br>137<br>(5)<br>137<br>(5)<br>137<br>(5)<br>137<br>(5)<br>137<br>(5)<br>137<br>(5)<br>137<br>(5)<br>137<br>(5)<br>137<br>(5)<br>137<br>(5)<br>137<br>(5)<br>137<br>(5)<br>137<br>(5)<br>137<br>(5)<br>137<br>(5)<br>137<br>(5)<br>137<br>(5)<br>137<br>(5)<br>137<br>(5)<br>137<br>(5)<br>137<br>(5)<br>137<br>(5)<br>137<br>(5)<br>137<br>(5)<br>137<br>(5)<br>137<br>(5)<br>137<br>(5)<br>137<br>(5)<br>137<br>(5)<br>137<br>(5)<br>137<br>(5)<br>137<br>(5)<br>137<br>(5)<br>137<br>(5)<br>137<br>(5)<br>137<br>(5)<br>137<br>(5)<br>137<br>(5)<br>137<br>(5)<br>137<br>(5)<br>137<br>(5)<br>137<br>(5)<br>137<br>(5)<br>137<br>(5)<br>137<br>(5)<br>137<br>(5)<br>137<br>(5)<br>137<br>(5)<br>137<br>(5)<br>137<br>(5)<br>137<br>(5)<br>137<br>(5)<br>137<br>(5)<br>137<br>(5)<br>137<br>(5)<br>137<br>(5)<br>137<br>(5)<br>137<br>(5)<br>137<br>(5)<br>137<br>(5)<br>137<br>(5)<br>137<br>(5)<br>137<br>(5)<br>137<br>(5)<br>137<br>(5)<br>137<br>(5)<br>137<br>(5)<br>137<br>(5)<br>137<br>(5)<br>137<br>(5)<br>137<br>(5)<br>137<br>(5)<br>137<br>(5)<br>137<br>(5)<br>137<br>(5)<br>137<br>(5)<br>137<br>(5)<br>137<br>(5)<br>137<br>(5)<br>137<br>(5)<br>137<br>(5)<br>137<br>(5)<br>137<br>(5)<br>137<br>(5)<br>137<br>(5)<br>137<br>(5)<br>137<br>(5)<br>137<br>(5)<br>137<br>(5)<br>137<br>(5)<br>137<br>(5)<br>137<br>(5)<br>137<br>(5)<br>137<br>(5)<br>137<br>(5)<br>137<br>(5)<br>137<br>(5)<br>137<br>(5)<br>137<br>(5)<br>137<br>(5)<br>137<br>(5)<br>137<br>(5)<br>137<br>(5)<br>137<br>(5)<br>137<br>(5)<br>137<br>(5)<br>137<br>(5)<br>137<br>(5)<br>137<br>(5)<br>137<br>(5)<br>137<br>(5)<br>(5)<br>137<br>(5)<br>137<br>(5)<br>(5)<br>(5)<br>(5)<br>(5)<br>(5)<br>(5)<br>(5)<br>(5)<br>(5)   | F<br>24<br>(5)<br>(5)<br>55<br>(5)<br>(5)<br>(5)<br>(5)<br>(5)<br>(5)<br>(12)<br>(5)<br>(12)<br>(5)<br>(12)<br>(5)<br>(12)<br>(5)<br>(5)<br>(5)<br>(5)<br>(5)<br>(5)<br>(5)<br>(5)<br>(5)<br>(5 | 3<br>4<br>3<br>3<br>7<br>3<br>7<br>3<br>7<br>3<br>7<br>3<br>7<br>3<br>7<br>3<br>7<br>3<br>7<br>3<br>7<br>3<br>6<br>5<br>5<br>5<br>5<br>5<br>5<br>5<br>5<br>5<br>5<br>5<br>5<br>5                    | DYC<br>6<br>(2)<br>9<br>(3)<br>10<br>(4)<br>13<br>(5)<br>28<br>(5)<br>23<br>(5)<br>23<br>(5)<br>21<br>(6)<br>13<br>(5)   | G2<br>21<br>(3)<br>15<br>(5)<br>21<br>(5)<br>21<br>(5)<br>25<br>(5)<br>40<br>(5)<br>54<br>(5)<br>80<br>(5)<br>80<br>(5)<br>30<br>(5)                     | H           2           (6)           2           (6)           1           (6)           1           (6)           1           (6)           2           (6)           2           (6)           2           (6)           2           (6)           2           (6)           2           (6)           2           (6)           1           (6)           1           (6)   | H1<br>1<br>1<br>9<br>9<br>1<br>1<br>1<br>1<br>1<br>1<br>1<br>1<br>1<br>1<br>1<br>1<br>1                     | H2<br>21<br>(5)<br>21<br>(5)<br>14<br>(5)<br>36<br>(5)<br>36<br>(5)<br>36<br>(5)<br>36<br>(5)<br>36<br>(5)<br>42<br>(6)<br>16<br>(5)                                 | H3<br>18<br>(5)<br>21<br>(5)<br>17<br>(5)<br>19<br>19<br>(5)<br>32<br>(5)<br>566<br>(5)<br>49<br>(5)<br>69<br>(5)<br>87<br>(5)<br>49<br>(5)<br>17<br>(5)<br>17<br>(5)<br>17<br>(5)<br>17<br>(5)<br>17<br>(5)<br>17<br>(5)<br>17<br>(5)<br>17<br>(5)<br>17<br>(5)<br>17<br>(5)<br>17<br>(5)<br>17<br>(5)<br>17<br>(5)<br>17<br>(5)<br>17<br>(5)<br>17<br>(5)<br>19<br>19<br>(5)<br>56<br>(5)<br>17<br>(5)<br>56<br>(5)<br>17<br>(5)<br>56<br>(5)<br>56<br>(5)<br>56<br>(5)<br>17<br>(5)<br>56<br>(5)<br>56<br>(5)<br>56<br>(5)<br>17<br>(5)<br>56<br>(5)<br>56<br>(5)<br>56<br>(5)<br>17<br>(5)<br>56<br>(5)<br>56<br>(5)<br>56<br>(5)<br>17<br>(5)<br>56<br>(5)<br>56<br>(5)<br>17<br>(5)<br>56<br>(5)<br>56<br>(5)<br>17<br>(5)<br>56<br>(5)<br>18<br>(5)<br>18<br>(5)<br>17<br>(5)<br>56<br>(5)<br>18<br>(5)<br>18<br>(5)<br>18<br>(5)<br>18<br>(5)<br>18<br>(5)<br>18<br>(5)<br>18<br>(5)<br>18<br>(5)<br>18<br>(5)<br>16<br>(5)<br>16<br>(5)<br>16<br>(5)<br>16<br>(5)<br>16<br>(5)<br>16<br>(5)<br>16<br>(5)<br>16<br>(5)<br>16<br>(5)<br>16<br>(5)<br>16<br>(5)<br>16<br>(5)<br>16<br>(5)<br>16<br>(5)<br>16<br>(5)<br>16<br>(5)<br>16<br>(5)<br>16<br>(5)<br>16<br>(5)<br>16<br>(5)<br>16<br>(5)<br>16<br>(5)<br>16<br>(5)<br>16<br>(5)<br>16<br>(5)<br>16<br>(5)<br>16<br>(5)<br>16<br>(5)<br>16<br>(5)<br>16<br>(5)<br>16<br>(5)<br>16<br>(5)<br>16<br>(5)<br>16<br>(5)<br>16<br>(5)<br>16<br>(5)<br>16<br>(5)<br>16<br>(5)<br>16<br>(5)<br>16<br>(5)<br>16<br>(5)<br>16<br>(5)<br>16<br>(5)<br>16<br>(5)<br>16<br>(5)<br>16<br>(5)<br>16<br>(5)<br>16<br>(5)<br>16<br>(5)<br>16<br>(5)<br>16<br>(5)<br>16<br>(5)<br>16<br>(5)<br>16<br>(5)<br>16<br>(5)<br>16<br>(5)<br>16<br>(5)<br>16<br>(5)<br>16<br>(5)<br>16<br>(5)<br>16<br>(5)<br>16<br>(5)<br>16<br>(5)<br>16<br>(5)<br>16<br>(5)<br>16<br>(5)<br>16<br>(5)<br>16<br>(5)<br>16<br>(5)<br>16<br>(5)<br>16<br>(5)<br>16<br>(5)<br>16<br>(5)<br>16<br>(5)<br>16<br>(5)<br>16<br>(5)<br>16<br>(5)<br>16<br>(5)<br>16<br>(5)<br>16<br>(5)<br>16<br>(5)<br>16<br>(5)<br>16<br>(5)<br>16<br>(5)<br>16<br>(5)<br>16<br>(5)<br>16<br>(5)<br>16<br>(5)<br>16<br>(5)<br>16<br>(5)<br>16<br>(5)<br>16<br>(5)<br>16<br>(5)<br>16<br>(5)<br>16<br>(5)<br>16<br>(5)<br>16<br>(5)<br>16<br>(5)<br>16<br>(5)<br>16<br>(5)<br>16<br>(5)<br>16<br>(5)<br>16<br>(5)<br>16<br>(5)<br>16<br>(5)<br>16<br>(5)<br>17<br>(5)<br>16<br>(5)<br>16<br>(5)<br>16<br>(5)<br>16<br>(5)<br>16<br>(5)<br>16<br>(5)<br>16<br>(5)<br>16<br>(5)<br>16<br>(5)<br>16<br>(5)<br>16<br>(5)<br>16<br>(5)<br>16<br>(5)<br>16<br>(5)<br>16<br>(5)<br>16<br>(5)<br>16<br>(5)<br>16<br>(5)<br>16<br>(5)<br>16<br>(5)<br>16<br>(5)<br>16<br>(5)<br>16<br>(5)<br>16<br>(5)<br>16<br>(5)<br>16<br>(5)<br>16<br>(5)<br>16<br>(5)<br>16<br>(5)<br>16<br>(5)<br>16<br>(5)<br>16<br>(5)<br>16<br>(5)<br>16<br>(5)<br>16<br>(5)<br>16<br>(5)<br>16<br>(5)<br>16<br>(5)<br>16<br>(5)<br>16<br>(5)<br>16<br>(5)<br>16<br>(5)<br>16<br>(5)<br>16<br>(5)<br>16<br>(5)<br>16<br>(5)<br>16<br>(5)<br>16<br>(5)<br>16<br>(5)<br>16<br>(5)<br>16<br>(5)<br>16<br>(5) |            | BYC<br>15<br>4<br>10<br>5<br>5<br>5<br>5<br>5<br>5<br>5<br>5<br>5<br>5<br>5<br>5<br>5                                     | North<br>PC<br>43<br>(4)<br>48<br>(4)<br>76<br>(4)<br>54<br>(4)<br>55<br>(4)<br>55<br>(4)<br>55<br>(4)<br>27<br>(4)<br>18<br>(4)<br>10<br>(5)<br>7<br>(5) | West / /<br>F<br>1<br>0<br>0<br>0<br>1<br>0<br>0<br>0<br>0<br>0<br>0<br>0<br>0<br>0<br>0<br>0<br>0<br>0  | Arm<br>RNSYS<br>106<br>5<br>122<br>5<br>115<br>5<br>103<br>5<br>5<br>5<br>5<br>5<br>5<br>5<br>5<br>5<br>5<br>5<br>5<br>5  | AYC<br>8<br>(5)<br>7<br>(5)<br>10<br>(5)<br>13<br>(5)<br>13<br>(5)<br>13<br>(5)<br>14<br>(5)<br>13<br>(5)<br>13<br>(5)<br>13<br>(5)<br>13<br>(5)<br>13<br>(5)<br>13<br>(5)<br>13<br>(5)<br>13<br>(5)<br>13<br>(5)<br>13<br>(5)<br>13<br>(5)<br>13<br>(5)<br>13<br>(5)<br>13<br>(5)<br>13<br>(5)<br>13<br>(5)<br>13<br>(5)<br>13<br>(5)<br>13<br>(5)<br>13<br>(5)<br>13<br>(5)<br>13<br>(5)<br>13<br>(5)<br>13<br>(5)<br>13<br>(5)<br>14<br>(5)<br>13<br>(5)<br>13<br>(5)<br>13<br>(5)<br>12<br>(5)<br>13<br>(5)<br>13<br>(5)<br>13<br>(5)<br>12<br>(5)<br>13<br>(5)<br>13<br>(5)<br>13<br>(5)<br>13<br>(5)<br>13<br>(5)<br>13<br>(5)<br>13<br>(5)<br>13<br>(5)<br>13<br>(5)<br>13<br>(5)<br>13<br>(5)<br>13<br>(5)<br>13<br>(5)<br>13<br>(5)<br>13<br>(5)<br>13<br>(5)<br>13<br>(5)<br>13<br>(5)<br>13<br>(5)<br>13<br>(5)<br>13<br>(5)<br>13<br>(5)<br>13<br>(5)<br>12<br>(5)<br>13<br>(5)<br>12<br>(5)<br>13<br>(5)<br>12<br>(5)<br>13<br>(5)<br>13<br>(5)<br>12<br>(5)<br>13<br>(5)<br>13<br>(5)<br>13<br>(5)<br>12<br>(5)<br>13<br>(5)<br>13<br>(5)<br>12<br>(5)<br>13<br>(5)<br>12<br>(5)<br>13<br>(5)<br>12<br>(5)<br>13<br>(5)<br>12<br>(5)<br>13<br>(5)<br>12<br>(5)<br>13<br>(5)<br>12<br>(5)<br>12<br>(5)<br>12<br>(5)<br>13<br>(5)<br>12<br>(5)<br>12<br>(5)<br>13<br>(5)<br>12<br>(5)<br>12<br>(5)<br>13<br>(5)<br>12<br>(5)<br>12<br>(5)<br>12<br>(5)<br>12<br>(5)<br>12<br>(5)<br>12<br>(5)<br>12<br>(5)<br>12<br>(5)<br>12<br>(5)<br>12<br>(5)<br>12<br>(5)<br>12<br>(5)<br>12<br>(5)<br>12<br>(5)<br>12<br>(5)<br>12<br>(5)<br>12<br>(5)<br>12<br>(5)<br>12<br>(5)<br>12<br>(5)<br>12<br>(5)<br>12<br>(5)<br>12<br>(5)<br>12<br>(5)<br>12<br>(5)<br>12<br>(5)<br>12<br>(5)<br>12<br>(5)<br>12<br>(5)<br>12<br>(5)<br>12<br>(5)<br>12<br>(5)<br>12<br>(5)<br>12<br>(5)<br>12<br>(5)<br>12<br>(5)<br>12<br>(5)<br>12<br>(5)<br>12<br>(5)<br>12<br>(5)<br>12<br>(5)<br>12<br>(5)<br>12<br>(5)<br>12<br>(5)<br>12<br>(5)<br>12<br>(5)<br>12<br>(5)<br>12<br>(5)<br>12<br>(5)<br>12<br>(5)<br>12<br>(5)<br>12<br>(5)<br>12<br>(5)<br>12<br>(5)<br>12<br>(5)<br>12<br>(5)<br>12<br>(5)<br>12<br>(5)<br>12<br>(5)<br>12<br>(5)<br>12<br>(5)<br>12<br>(5)<br>12<br>(5)<br>12<br>(5)<br>12<br>(5)<br>12<br>(5)<br>12<br>(5)<br>12<br>(5)<br>12<br>(5)<br>12<br>(5)<br>12<br>(5)<br>12<br>(5)<br>12<br>(5)<br>12<br>(5)<br>12<br>(5)<br>12<br>(5)<br>12<br>(5)<br>12<br>(5)<br>12<br>(5)<br>12<br>(5)<br>12<br>(5)<br>12<br>(5)<br>12<br>(5)<br>12<br>(5)<br>12<br>(5)<br>12<br>(5)<br>12<br>(5)<br>12<br>(5)<br>12<br>(5)<br>12<br>(5)<br>12<br>(5)<br>12<br>(5)<br>12<br>(5)<br>12<br>(5)<br>12<br>(5)<br>12<br>(5)<br>12<br>(5)<br>12<br>(5)<br>12<br>(5)<br>12<br>(5)<br>12<br>(5)<br>12<br>(5)<br>12<br>(5)<br>12<br>(5)<br>12<br>(5)<br>12<br>(5)<br>12<br>(5)<br>12<br>(5)<br>12<br>(5)<br>12<br>(5)<br>12<br>(5)<br>12<br>(5)<br>12<br>(5)<br>12<br>(5)<br>12<br>(5)<br>12<br>(5)<br>12<br>(5)<br>12<br>(5)<br>12<br>(5)<br>12<br>(5)<br>12<br>(5)<br>12<br>(5)<br>12<br>(5)<br>12<br>(5)<br>12<br>(5)<br>12<br>(5)<br>12<br>(5)<br>12<br>(5)<br>12<br>(5) |

Table 4. 30 day geometric mean (number of samples) of 10 m fecal coliform concentrations (CFU/100 mL).

Note: Red indicates exceedance of swimming criteria (geometric mean >200). Yellow denotes "questionable" water quality, resampling is indicated (mean < 200, but one or more samples >400). Green indicates compliance with criteria

There appears to be a distinct temporal trend in fecal coliform through the quarter at the 1 m samples in the main part of the harbour (Inner and Outer Harbour). In the main harbour there is a general increase in bacterial concentrations starting at about halfway through the quarter. Bedford Basin and the Northwest Arm do not exhibit this trend. Combining observations at 1 m and 10 m, the 30 day mean values go from a count of 7/10/11 sites that are unacceptable at the start, mid and end of the quarter respectively. This is counter to the expected trend of decreasing concentrations as water warms and sunlight increases (USEPA, 1985). It appears that unusual circulation events resulting in high concentrations at sites both up harbour (survey 98) and down harbour (survey 101) as well as runoff events (survey 100), resulted in very high concentrations at less likely locations thereby skewing the 30 day averages. Descriptions of these events can be found in the weekly survey reports.

### 4.1.2 Out-of-Range Values

The adaptive lab procedure, using different fecal coliform detection ranges for different sites, developed as a result of previous recommendations, has reduced the number of out-of-range values significantly. For this quarter there was only one out-of-range value in week 98 (2 May 2006) at E2 at 1 m. This was an event that displaced surface water up harbour. There would be more data lost at the low end if the detection range was increased (higher values, lower resolution) for this site, so it will not be changed.

### 4.2 Ammonia Nitrogen

Ammonia Nitrogen is an important component in the nutrient balance in an estuary, and has potential for toxic affects, however, there is currently no marine water quality guideline for ammonia (CCME, 1999). The values obtained for this period are shown in Table 5. The laboratory "estimated quantification level" (EQL) for ammonia nitrogen is 0.05 mg/L. For the purpose of computing statistics, the EQL/2, or 0.025 mg/L was used for values below detection. Missed sample are excluded from the calculations.

Overall, in this quarter, 59 % of samples had detectable levels of ammonium. Most of the undetectable levels occurred in the first two chemistry surveys of this quarter. Over time, there has been discussion of patterns in the data but the variability is large and the detectibility is marginal. It does appear that the highest values tend to occur in the Narrows and Bedford Basin consistent with a sewage/runoff source. This is consistent with observations this period (Figure 7). In this quarter, the highest mean values occurred at site E2, though the levels are only slightly lower both up and down harbour from this site. The clearest spatial trend is that the values in the Outer Harbour (B2), both the mean and max values, are somewhat lower than the rest of the harbour.

In this quarter, while there is week-to-week variability, it again seems random and there appears to be no definite temporal trend. The values vary from survey to survey, from no detectible samples (<0.05 mg/L) on 28 March 2006 (survey 93), to detectible level in all samples with an overall mean of 0.13 mg/L on 25 April 2006 (survey 97). There appears

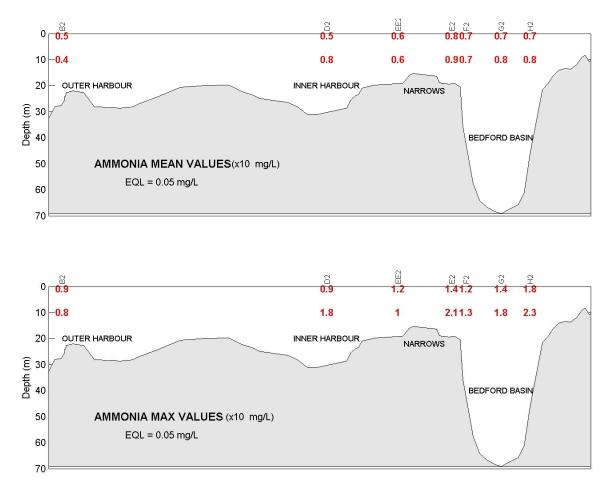
to be no obvious reason for the relatively high levels on 25 April 2006. Overall, there does not appear to be a strong correlation between Ammonia concentrations and meteorological events/oceanographic conditions, as is seen in the coliform data.

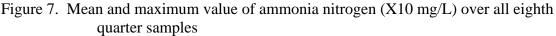
| 1 m       | B2    | D2    | EE2   | E2    | F2    | G2    | H2    | mean | max  |
|-----------|-------|-------|-------|-------|-------|-------|-------|------|------|
| 28 Mar 06 | 0.025 | 0.025 | 0.025 | 0.025 | 0.025 | 0.025 | 0.025 | 0.03 | 0.03 |
| 11 Apr 06 | 0.025 | 0.025 | 0.08  | 0.025 | 0.025 | 0.025 | 0.025 | 0.03 | 0.08 |
| 25 Apr 06 | 0.08  | 0.08  | 0.12  | 0.14  | 0.11  | 0.14  | 0.11  | 0.11 | 0.14 |
| 9 May 06  | 0.06  | 0.09  | 0.06  | 0.11  | 0.05  | 0.06  | 0.05  | 0.07 | 0.11 |
| 23 May 06 | 0.09  | 0.07  | 0.06  | 0.14  | 0.12  | 0.11  | 0.18  | 0.11 | 0.18 |
| 6 Jun 06  | 0.025 | 0.025 | 0.025 | 0.025 | 0.06  | 0.08  | 0.025 | 0.04 | 0.08 |
| mean      | 0.05  | 0.05  | 0.06  | 0.08  | 0.07  | 0.08  | 0.07  | 0.07 |      |
| max       | 0.09  | 0.09  | 0.12  | 0.14  | 0.12  | 0.14  | 0.18  |      | 0.18 |

Table 5. Ammonia Nitrogen summary (mg/L)

Note: green highlights indicate values below detection limits (0.05 mg/L), value assumed 0.025 mg/L.

| 10 m      | B2    | D2    | EE2   | E2    | F2    | G2    | H2    | mean | max  |
|-----------|-------|-------|-------|-------|-------|-------|-------|------|------|
| 28 Mar 06 | 0.025 | 0.025 | 0.025 | 0.025 | 0.025 | 0.025 | 0.025 | 0.03 | 0.03 |
| 11 Apr 06 | 0.025 | 0.025 | 0.025 | 0.025 | 0.05  | 0.025 | 0.025 | 0.03 | 0.05 |
| 25 Apr 06 | 0.08  | 0.11  | 0.10  | 0.21  | 0.13  | 0.18  | 0.23  | 0.15 | 0.23 |
| 9 May 06  | 0.06  | 0.07  | 0.08  | 0.11  | 0.06  | 0.08  | 0.025 | 0.07 | 0.11 |
| 23 May 06 | 0.025 | 0.18  | 0.08  | 0.09  | 0.11  | 0.11  | 0.11  | 0.10 | 0.18 |
| 6 Jun 06  | 0.025 | 0.07  | 0.07  | 0.08  | 0.025 | 0.05  | 0.06  | 0.05 | 0.08 |
| mean      | 0.04  | 0.08  | 0.06  | 0.09  | 0.07  | 0.08  | 0.08  | 0.07 |      |
| max       | 0.08  | 0.18  | 0.10  | 0.21  | 0.13  | 0.18  | 0.23  |      | 0.23 |





### 4.3 Carbonaceous Biochemical Oxygen Demand

There was no CBOD<sub>5</sub> analyses performed this quarter. Further to a recommendation in QR#2, CBOD<sub>5</sub> analysis ceased on 25 May 2005, due to lack of detectable values. CBOD<sub>5</sub> analysis continues for supplemental samples, where there have been detectable values.

### 4.4 Total Suspended Solids

A summary of the TSS values for this quarter is shown in Table 6. There were three samples taken at B2 that were below the EQL of 1 mg/L. As with total nitrogen, for samples below the detection limit, a value of one half the EQL (0.5 mg/L) is used for statistical purposes. In addition, the quarterly mean and max values are plotted on an along harbour bathymetric section in Figure 8. This quarter the average values were generally in the range of 2-7.6 mg/L. There is no clear spatial pattern; however H2 (1 m) and EE2 (10 m) show periodic higher values.

| 1 m       | B2  | D2  | EE2 | E2  | F2  | G2       | H2  | mean | max |
|-----------|-----|-----|-----|-----|-----|----------|-----|------|-----|
| 28 Mar 06 | 3   | 5   | 8   | 6   | 7   | 8        | 10  | 6.7  | 10  |
| 11 Apr 06 | 5   | 4   | 7   | 7   | 7   | 6        | 8   | 6.3  | 8   |
| 25 Apr 06 | 0.5 | 9   | 7   | 4   | 7   | 1        | 5   | 4.8  | 9   |
| 9 May 06  | 0.5 | 1   | 2   | 4   | 5   | 6        | 4   | 3.2  | 6   |
| 23 May 06 | 3   | 4   | 1   | 4   | 1   | 2        | 3   | 2.6  | 4   |
| 6 Jun 06  | 6   | 11  | 7   | 5   | 6   | 5        | 10  | 7.1  | 11  |
| mean      | 3.0 | 5.7 | 5.3 | 5.0 | 5.5 | 4.7      | 6.7 | 5.1  |     |
| max       | 6   | 11  | 8   | 7   | 7   | 8        | 10  |      | 11  |
|           |     |     |     |     |     |          |     |      |     |
| 10        | D1  | D2  | EE2 | EO  | E2  | <u> </u> | 112 |      |     |
| 10 m      | B2  | D2  | EE2 | E2  | F2  | G2       | H2  | mean | max |
| 28 Mar 06 | 4   | 7   | 10  | 9   | 9   | 8        | 6   | 7.6  | 10  |
| 11 Apr 06 | 7   | 8   | 10  | 7   | Δ   | 10       | 7   | 76   | 10  |

| Table 6. | Summary | of TSS | Data | (mg/L) |
|----------|---------|--------|------|--------|
|----------|---------|--------|------|--------|

| 10 m      | B2  | D2  | EE2 | E2  | F2  | G2  | H2  | mean | max |
|-----------|-----|-----|-----|-----|-----|-----|-----|------|-----|
| 28 Mar 06 | 4   | 7   | 10  | 9   | 9   | 8   | 6   | 7.6  | 10  |
| 11 Apr 06 | 7   | 8   | 10  | 7   | 4   | 10  | 7   | 7.6  | 10  |
| 25 Apr 06 | 4   | 5   | 2   | 5   | 6   | 6   | 7   | 5.0  | 7   |
| 9 May 06  | 0.5 | 4   | 4   | 3   | 5   | 4   | 4   | 3.5  | 5   |
| 23 May 06 | 1   | 2   | 2   | 2   | 1   | 2   | 4   | 2.0  | 4   |
| 6 Jun 06  | 3   | 3   | 14  | 4   | 3   | 3   | 3   | 4.7  | 14  |
| mean      | 3.3 | 4.8 | 7.0 | 5.0 | 4.7 | 5.5 | 5.2 | 5.1  |     |
| max       | 7   | 8   | 14  | 9   | 9   | 10  | 7   |      | 14  |

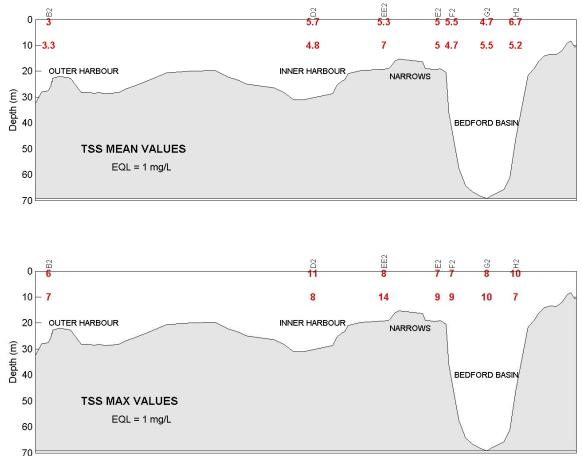


Figure 8. Mean and maximum values of total suspended solids (mg/L) over all eighth quarter samples.

#### 4.5 Total Oils and Grease

Based on recommendations in Quarterly Report #5 regular sampling for Total Oil and Grease was discontinued on 23 November 2005, survey 73. The analysis is retained for supplemental samples.

#### 4.6 Metals

The low level metals scan was discontinued on 23 November 2005 (survey 73). This was in response to recommendations made in Quarterly Report 4. The analysis was inadequately resolving metals concentrations in the harbour and an alternative procedure with higher resolution is being developed. Therefore, in this quarter there are no metals data.

### 4.7 Profile Data

The Bedford Basin Plankton Monitoring Program (BBPMP) is a long standing program of the Department of Fisheries and Oceans at the Bedford Institute of Oceanography. Starting in 1991, the program has collected a time series to record the weekly state of the plankton ecosystem in Bedford Basin. The purpose is to provide data to assess the environmental variability on weekly to decadal time scales. As part of the program, oceanographic profiles from the centre of Bedford Basin are collected on a weekly basis. The BBPMP data are available on their website: <u>www.mar.dfompo.gc.ca/science/ocean/BedfordBasin</u>. The data consist of (among many other <u>memory and dissolved</u>)

parameters) continuous profiles of temperature, salinity, fluorescence, and dissolved oxygen. The HHWQMP collects profiles of these variables at all sample stations to give a synoptic view of the oceanographic state of the harbour during the monitoring program. The spatial distribution of these parameters is discussed in the individual weekly survey reports.

The BBPMP sample site (44° 41' 36.54" N, 63° 38' 25.67") and the HHWQMP site G2 (44°41' 35.52" N, 63° 38' 31.20" W) are located about 125 m apart near the deepest part of Bedford Basin. Both sites are sampled weekly, with similar, if not identical, Seabird CTDs (Conductivity Temperature and Depth profilers with additional sensors to measure dissolved oxygen and fluorescence). The HHWQMP samples on Tuesday, with contingency days on Wednesday or sometimes Thursday, while the BBPMP usually samples on Wednesday. The slight shifts in time and location are generally expected to create only minor variations in measured parameters. In the worst case, during an intrusive event where things change relatively rapidly, the two datasets might differ in the timing of the event by a week. The overlap of these two programs provides a good opportunity to inter-compare and further validate the collected data. This quarter the BBPMP discontinued the summary time series contour plots about 1 month (day 105) into the quarter. The data is still available in the form of individual profile plots and timeseries plots at selected depths. The following discussion is based on this first month of contoured data (day 75 to day 105), with reference to selected profiles where appropriate.

# 4.7.1 Temperature and Salinity

The HHWQMP and BBPMP temperature and salinity data from 1 January 2006 are presented in Figures 9 and 10. As would be expected the temperature data for each of the two programs show a nearly perfect correspondence. The salinity data for this period also shows high degree of correspondence. Some of the fine detail of these plots varies, but this variation can mostly be reconciled by differences in contouring routines and perhaps, in some cases where change is relatively rapid, the difference in sampling day. The biggest difference is the apparent intrusion of lower salinity at depth in the BBPMP at about day 75 at the end of the previous quarter. This is not seen in the HHWQMP data. With the addition of this quarter's data, it appears that this may be a problem with the BBPMP salinity data. The salinity drops by more than 1.5 PSU at a depth of 50 to 60 m.

There is no commensurate change in temperature so the water is significantly less dense than the overlying water, a statically unstable condition. Subsequently the data returns to the pattern consistent with earlier data and consistent with the HHWQMP data.

In this quarter, as expected, the water is generally warming and the surface water salinity decreases due to spring freshet and rainfall. A mid-water intrusion of slightly warmer, more saline water is noted in survey report 102 (30 May 2006, day 149). This is evident in the temperature, and to a lesser extent, the salinity data plots. It appears that the intrusion mixes with, more than replaces, the bottom water resulting in relatively uniform slightly warmer, more saline conditions in the bottom (below 15-20\_m) waters. This also is seen in the dissolved oxygen data discussed below (Section 4.7.3).

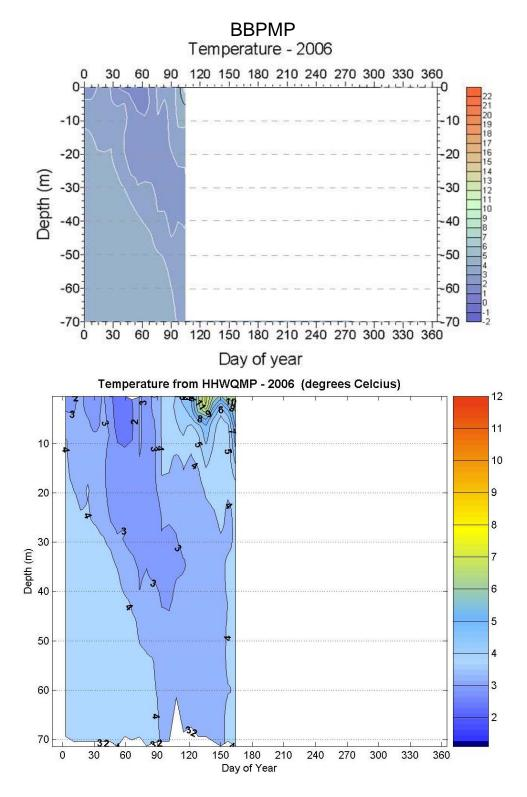


Figure 9. Comparison of BBPMP and HHWQMP temperature data from Station G2 (1 January 2006 to 13 June 2006).

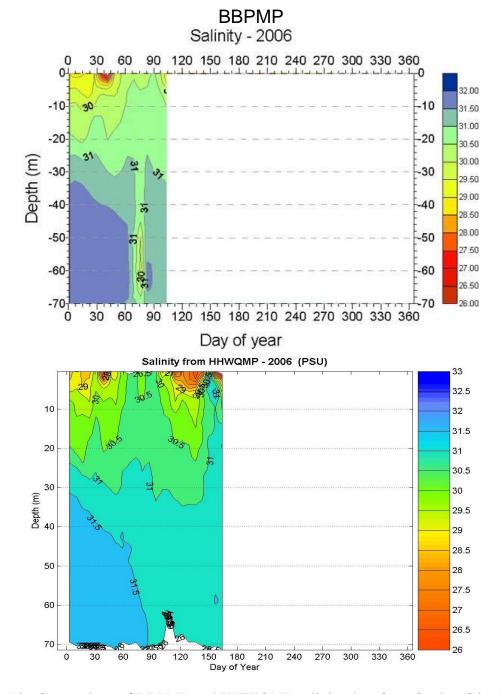


Figure 10. Comparison of BBPMP and HHWQMP salinity data from Station G2 (1 January 2006 to 13 June 2006).

#### 4.7.2 Fluorescence

The HHWQMP reported values of Chlorophyll a are un-calibrated, generated using the default values provided with the Seabird instrument software. As such, though the units are mg/m<sup>3</sup>, they are really more of a measure of fluorescence than of a true measure of the mass concentration of phytoplankton. The conversion to biomass is highly dependant on many factors, including species and condition of plankton present, and is approximate even when fully calibrated with water samples. The fluorescence values can be useful when considered on a relative basis. This comparison is probably more valid within a survey, where conditions are more likely to be consistent over the harbour, than between surveys which occur under different conditions. The more separated in time, the more uncertain the comparison. Nonetheless, due to the large variability in natural plankton concentrations, the data provides useful information on the relative spatial and temporal variability of phytoplankton activity.

A comparison of HHWQMP fluorescence data with that of the BBPMP is presented in Figure 11. Note that BBPMP data is relative fluorescence presented without dimensions. Also, the BBPMP is presented on a variable scale, while the HHWQMP data is presented on a linear scale. These two factors dictate that the units and figure colours are not directly comparable. The general trends in the two data sets, however, are very similar.

Again, there is only one month of BBPMP data for this quarter, roughly from day 75 to day 105. This data indicated a second peak to the spring bloom that is reflected in the HHWQMP data. The HHWQMP data generally indicates elevated fluorescence throughout the quarter, there are three peaks that occur higher in the water column as the quarter progresses, likely in response to the shallower pycnocline later in the quarter.

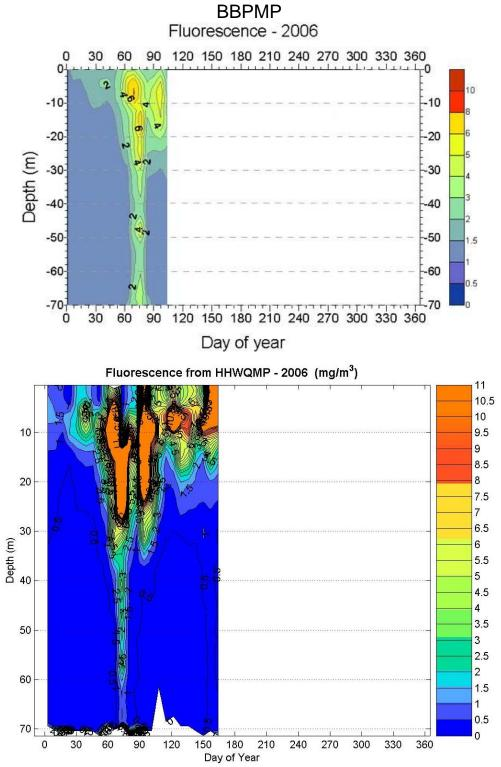


Figure 11. Comparison of BBPMP and HHWQMP fluorescence data from Station G2 (1 January 2006 to 13 June 2006).

#### 4.7.3 Dissolved Oxygen

The dissolved oxygen data for this quarter are generally above the applicable usespecific (SA, SB and SC) guidelines. Overall, the DO levels have been quite uniform and remained uniform throughout the quarter between 8-9.6 mg/L. The usual exception is the Bedford Basin bottom water, which becomes oxygen deprived in its regular cycle of stagnation and renewal. Based on the weekly reports, the minimum DO at the bottom of the Basin at G2 varied from 2.1 mg/L (week 102, 30 May 2006) to 4.6/4.7 mg/L at the end of the quarter (week 103 and 104, 6 June and 13 June 2006) indicating an increase in the exchange of the bottom water. This is driven by an apparent mid-water intrusion into the Basin noted in survey report 102 (30 May 2006, day 149). This increase in DO at the end of the quarter can be seen in the contour plots in Figure 12.

Figure 12 is a comparison of HHWQMP oxygen data with the BBPMP oxygen data from the beginning of the year to the end of this quarter (13 June 2006). Note that the units for the HHWQMP plot are mL/L, rather than the mg/L, the units used in the weekly reports. These units correspond to the units of the published BBPMP data. The conversion factor from mg/L to mL/L is approximately 0.7. In this quarter, the two datasets show a high degree of correspondence. Aside from differences due to data presentation (i.e. contouring), the major difference is that the surface values in the HHWQMP data are lower (up to 0.5 mL/L) than those of the BBPMP. The maximum contour in the HHWQMP plot is 6.5 mL/L, while the corresponding contour in the BBPMP plot is 7.0 mL/L. The values correspond nearly exactly deeper in the water column.

Comparison between dissolved oxygen determinations by different methods/instruments has proven uncertain. Part of this uncertainty is due to the vagaries of the instruments themselves. Additionally, small variations in processing procedures, particularly with "alignment" procedures, that assign depths to the DO measurements obtained with the CTD, can add uncertainty. The CTD sensors are quite stable, however due to the nature of the CTD itself, they cannot be user calibrated. The BBPMP routinely collects water samples for ground truthing their DO measurements. The samples are analyzed with a well calibrated benchtop DO meter. This data can be used to adjust the profile data. For a period of time the water samples were collected and analyzed, but the presented BBPMP data did not appear to be corrected (up to QR #6). The uncorrected data has been removed from the website, but previous comparisons in quarterly reports are quarterly reports is questionable. These values had always been lower than the HHWQMP values. It appears, based on individual profiles, that the data presented in Figure 12 has been corrected.

On survey 102 (30 May 2006) five samples were taken for Winkler titration. On average these samples were almost 2.0 mg/L (1.4 mL/L) higher than the Seabird values determined in situ. However, the BBPMP "corrected" 1 m value (31 May 2006) compares almost exactly with the HHWQMP value at G2 obtained the previous day (8.7 mg/L vs 8.6 mg/L). This demonstrates the difficulty in getting consistent values between different analyses. Note there were two other Winkler samples taken on survey 100 (16

May 2006), these resulted in values both significantly higher and lower than the seabird values and the sample handling technique has been questioned.

The importance of this data set has been discussed in previous reports. It is important that the data be appropriately quality controlled, and warrants continued attention.

# 4.8 Supplemental Samples

During this quarter, seven samples were obtained for Winkler titraton. These were taken over two surveys (survey 100, 16 May 2006 and survey 102, 30 May 2006). These were discussed in the previous section. Detailed results are reported in the survey reports.

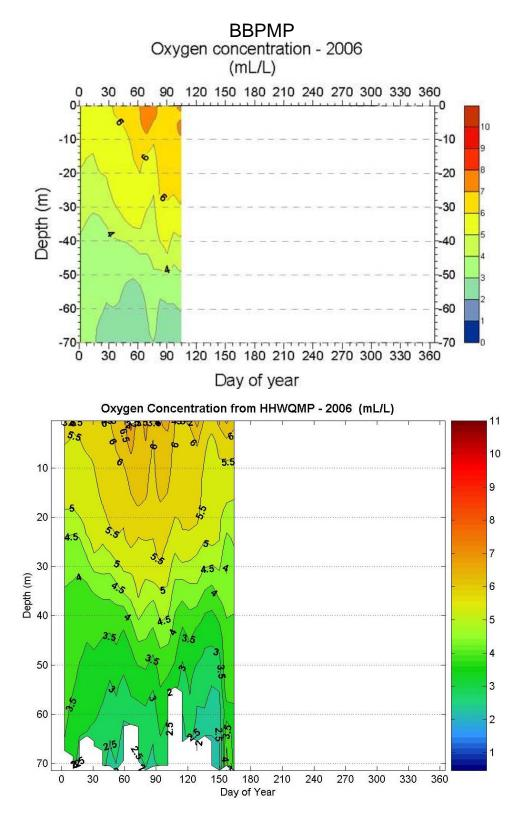


Figure 12. HHWQMP dissolved oxygen data from Station G2 (1 January 2006 to 13 June 2006).

## 5 Annual Summary

The following section is a summary of the previous year from 21 June 2005 through 13 June 2006 and includes information provided in Quarterly Reports 5 through 7 combined with information in the previous sections of this report. There is a very large amount of information in this data bearing on oceanographic and water quality processes in the Harbour. The detailed process-oriented analysis of this data is beyond the scope of a monitoring program, but some discussion of these processes is included.

### 5.1 Hydrographic Data

The temperature and salinity data reflect the dynamic state of the harbour and therefore represent a base from which to interpret the water quality data. To some extent the temperature and salinity, and resultant density stratification, in Halifax Harbour vary predictably on seasonal timescales. The surface water generally warms in spring and summer, reaching a maximum in late August or early September, and cools in fall and winter (minimum late February early March). The surface salinity is low with spring freshet in the Sackville River and other tributaries. On top of the seasonal signal is a large amount of variability, mostly on a meteorological timescale (days to weeks). Large rainfall events cause freshening of the harbour similar in magnitude to the freshet anytime throughout the year. Wind forcing directly on the harbour can push surface water either up or down harbour for days at a time resulting in local upwelling or downwelling and enhanced vertical mixing. On a larger scale, the passage of weather systems/storms on the continental shelf can cause larger scale upwelling or downwelling along the coast. Upwelling pushes colder saltier bottom water into the harbour forcing the warmer fresher harbour water out of the harbour in a surface layer. Downwelling is the reverse. These two layer events are very effective in exchanging harbour water and can result in rapid changes water properties.

Perhaps the most oceanographically interesting feature of the Halifax Harbour is Bedford Basin. The Basin is a fiord. The near surface water (<20-30 m) exchanges freely with the remainder of the harbour and to a large extent reflects conditions there. The deep water (up to 70m) is relatively isolated by a sill (20-25 m) in the Narrows and is only renewed periodically by the upwelling of dense continental shelf bottom water over the sill. This water displaces and/or mixes with the existing bottom water. As a result of this mechanism, the bottom water in the Basin is normally denser than any water in the remainder of the harbour, reflecting its origins in deeper continental shelf water. These renewals can be seen in the salinity and temperature data, but often the most telling signature of this phenomenon is the dissolved oxygen of the deep bottom water. Under normal conditions, the dissolved oxygen in this water drops as oxygen is consumed by decomposing organic matter, present in the sediments and "raining" down from the surface water. With time, the dissolved oxygen can become very low. The water in an intrusion is generally well oxygenated and dramatically increases the DO. The DO therefore tends to reflect the time since the previous renewal. Between intrusions

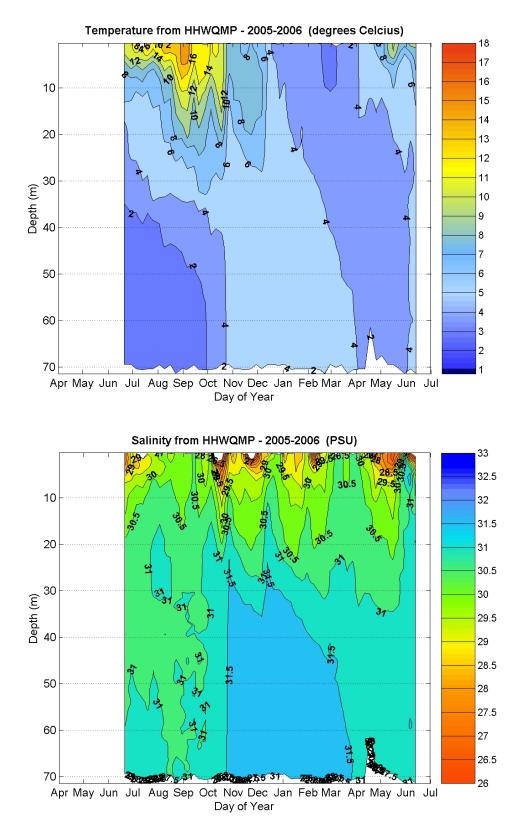


Figure 13. HHWQMP temperature and salinity data from Station G2 (21 June 2005 to 13 June 2006).

vertical diffusion slowly decreases the bottom water density by mixing with less dense overlying water. Historical information (i.e. The BBPMP) indicates that these events occur on average once or twice a year in Bedford Basin. Less intense upwelling can occur more often, resulting in intrusion at intermediate depth in the Basin. All intrusions can have surface signatures as the deeper, generally colder, more saline, water is displaced upward and flushed out in the surface layer.

The salinity and temperature data from station B2 in the centre of Bedford Basin, for the year including quarters 5, 6, 7 and 8 are shown in Figure 13. The features of this data is discussed in somewhat more detail in the quarterly reports. The temperature data shows the seasonal temperature trend in the surface water with a maximum temperature of about 18° C in the beginning of September and a minimum of less than 2° C in the beginning of March. There are six or seven upper water column "freshening" events, due to precipitation /snowmelt evident in the salinity data.

In both data sets the effects of intrusions, characterized by abrupt changes in water properties, is apparent. There appears to be at least two classic intrusions replacing the bottom water. The first, in late October (27 October 2005 survey) in response to the passage of Hurricane Wilma across the Scotian Shelf. The second about six weeks later, noted in the 13 December 2005 survey, "builds" on the distribution left by the first and the seasonal cooling to establish a nearly uniform (~4° C) vertical temperature distribution. These events leave a relatively warm >4° C salty water mass in the bottom of the Basin that persists throughout the winter. It appears that there are several incomplete or mid-water intrusions that don't displace the whole water column e.g. those noted on surveys 57 (19 July 2005) and 102 (30 May 2006).

## 5.2 Fluorescence

The fluorescence data collected by the CTD is a proxy for chlorophyll and can be used to get a relative sense of primary productivity (See Section 4.8). The units of the values discussed here are mg/m<sup>3</sup> as generated by the CTD data processing software, but should not be interpreted strictly as biomass measurements.

Phytoplankton blooms tend to start in the Basin and migrate outward to the rest of the harbour. The profile maximum values generally decrease in magnitude and occur lower in the water column further out of the harbour. The data in the Basin generally represents the maximum concentrations observed and is representative of the timing of phytoplankton activity in the remainder of the harbour. Figure 14 shows the timeseries of fluorescence profiles in the centre of the Basin (site G2). This shows relatively continuous low level activity in the beginning of the summer (quarter 5) increasing to relatively high levels at the end of the summer. This subsides in the fall, with relatively continuous lower level activity. There was only a brief period in January where activity dropped to "background levels" (about <  $2 \text{ mg/m}^3$ ). By the end of January some activity returns. It appears that the spring bloom began in earnest at about the beginning of March, with significant activity occurring episodically until the end of the record in June.

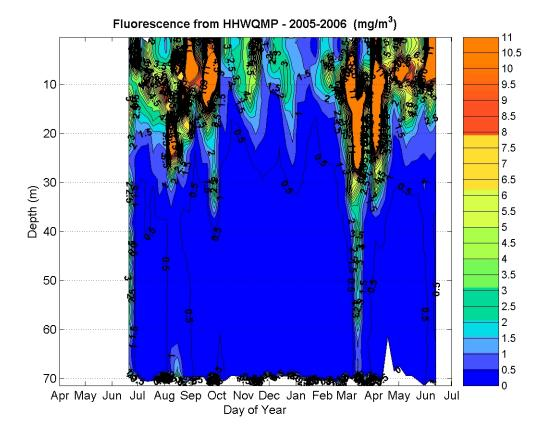


Figure 14. HHWQMP dissolved oxygen and florescence data from Station G2 (21 June 2005 to 13 June 2006).

During the bloom, maximum concentrations of 20-40 mg/  $m^3$  occur in Bedford Basin. In the Inner Harbour, the typical profile maximum values are about half those in the Basin. In the Outer Harbour the profile maximum values are lower still, usually 3-4 mg/  $m^3$ , but a value of 32 mg/  $m^3$  the highest value in the survey, was observed near bottom at B2 on 28 March 2006. Consistent with the previous year it appears that, while there is a definite spring bloom, phytoplankton activity continues sporadically throughout the spring, summer and fall, until activity ceases due to lack of light in the late fall and winter.

#### 5.3 Dissolved Oxygen

During this period there was additional data collected to verify the Dissolved Oxygen data acquired with the Seabird profiler. For most of quarter 5 a Hydrolab oxygen probe was used to make surface measurements simultaneously with the Seabird deployment (discussed in Quarterly Report 5). In quarter 8 samples were taken for Winkler titration on two occasions (discussed in Section 4.7.3). Throughout the program the DO data at station G2 is compared to that at the nearby BBPMP site (discussed in all quarterly

reports). The results are mixed, but, with corrections to the BBPMP data, it appears that the Seabird values were always equal to or lower than the other methods. This difference could be as much as 20%. This uncertainty must be considered in the following discussion. An increase of 10-20% in measured DO would eliminate most of the criteria exceedences discussed below.

### 5.3.1 Harbour and Basin Surface Water

There are spatial variations in dissolved oxygen in any survey. These patterns vary from survey to survey depending on the dynamic state of the Harbour. Sometimes these patterns are significant, but most of the time the spatial variations are small compared to the large-scale temporal variations. The following discussion is based on the values throughout the harbour, however the general trends can be seen in the upper portion (top 20-25 m) of the Basin timeseries contours in Figure 15.

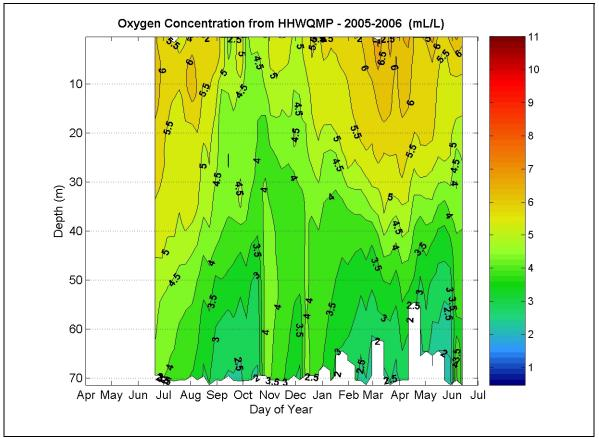


Figure 15. HHWQMP dissolved oxygen data from Station G2 (June 21, 2005 to June 13, 2006)

The dissolved oxygen data for the beginning of this period (summer) are generally above the applicable use-specific (SA, SB and SC) guidelines. Near the end of the summer, starting at survey 61 (16 August 2005), the DO in the surface water began to drop below

guideline levels. On that week, the measured DO in the surface water at site B2, dropped below the Class SA level of 8.0 mg/L (5.6 mL/L). Subsequently, the DO levels continued to drop. By 30 August there were values measured throughout the harbour that were below 7 mg/L (4.9 mL/L). This implies guideline exceedences in all class SB waters (Bedford Basin, NW Arm, Eastern Passage and section C in Outer Harbour) as well as the class SA exceedence at Site B2 in the Outer Harbour. The only area where guidelines are met is the Inner Harbour, which is classified SC and has a DO requirement of 6.0 mg/L (4.2 mL/L). This general condition continues into the fall, with values throughout the harbour in the 6-8 mg/L (4.2 to 5.6 mL/L) range, resulting in frequent values below the applicable guidelines in the class SA and SB regions of the harbour. The lowest values occur on surveys on 11 October 2005 thru 27 October 2005, a period of time of very wet weather and of elevated concentrations of other water quality parameters, particularly coliform and metals. The data during this period indicate DO levels from just below 6 to 7 mg/L (4.2 to 4.9 mL/L). These are below the use specific criteria for all class SA (> 8 mg/L) and SB (>7 mg/L) areas and are borderline for the Inner Harbour, class SC (>6 mg/L). After this, the measured values generally increase though periodic criteria exceedences occur until mid-December. In quarter 7, from January on, values remain quite uniform throughout the harbour with values generally increasing from >7.0 mg/L at the start, to 9-10 mg/L by the end in mid-March. The dissolved oxygen data for this quarter are generally above the applicable use- specific (SA, SB and SC) guidelines. Throughout the spring (quarter 8) the DO levels fluctuate somewhat, between approximately 8.0 and 9.6 mg/L (5.6 - 6.7 mL/L), but are generally above the applicable use-specific guidelines.

### 5.3.2 Bedford Basin Bottom Water

The Dissolved Oxygen in the Bedford Basin bottom water (Figure 15) generally responds to different processes than the surface water (Section 5.1). On occasion, but not always, the signature of an intrusion can be seen in the near-surface water as the oxygen depleted bottom water is displaced upward and flushed out of the harbour. The reason this is not always seen is likely due to mixing with the larger volume of surface water.

This water only rarely has dissolved oxygen above the Class SB guideline (7.0 mg/L). At the start of the year, the minimum DO at the bottom was 6.5 mg/L (4.5 mL/L), due to a bottom water renewal in the previous quarter. This was the highest value of the year. This dropped to a minimum of less than 3 mg/L (2mL/L) by October, when the water was replaced by the intrusion associated with hurricane Wilma that shows up in survey 71 (27 October 2005). This intrusion had a large effect on the hydrographic properties (section 5.1) but not as large an effect on the DO as many intrusions. The water deeper than 30 m, was raised uniformly to about 6.1 mg/L (4.3 mL/L). Until mid-December the bottom DO drops slowly. At this time the second intrusion raises it to about 6.0 mg/L (4.2 mL/L). After this, the DO generally drops with some oscillation (e.g. what appears to be a mid water intrusion in April) to a minimum of just under 3 mg/L (2.0 mg/L) at the end of May. An event right at the end of the record, at the beginning of June, brings the DO up again to nearly 6 mg/L (4.2 mL/L).

### 5.4 Fecal Coliform

Maps showing the annual geometric mean fecal coliform concentrations at 1 and 10 m are presented in Figure 16. The key characteristics of the distribution are that the highest concentrations are in the Inner Harbour, specifically the EE section, in both the 1 and 10 m samples. This is consistent with the distribution of outfalls in the harbour. Additionally, south of the Narrows (E section) the concentrations are higher in the 1 m samples, while north of the Narrows the concentrations in the 10 m samples are higher than in the 1 m samples. In the Narrows the mean concentrations are similar in the 1 and 10 m samples. The water density (salinity and temperature) data indicates that in the Basin, the higher coliform values are usually associated with a deeper layer consisting of water with density similar to that of the near surface water in the Inner Harbour, while the 1 m sample generally occurs in a less dense layer normally resulting from freshwater runoff into the Basin, rather than a local source, such as the Mill Cove sewage treatment plant or Sackville River.

Within the basic annual pattern there is quite a bit of variability in both the magnitude and distribution of the bacteria concentrations in the harbour. These variations are due to interactions of meteorological and oceanographic factors affecting source strength, effluent trajectory and mixing, and bacteria die-off on seasonal, weekly and daily timescales. Maps representing the geometric mean values over all samples for each of the four quarters are reproduced from the quarterly reports in Figures 17 through 20. In these figures, values in red exceed swimming guidelines (200 cfu/100 mL); values in blue exceed shellfishing guidelines (14 cfu/100 mL); and values in green indicate suitability for either activity. In each figure, separate maps are presented for the 1 and 10 m samples. These maps show that on average the concentrations are lowest in the summer (Figure 17) and spring (Figure 20) and higher in fall (Figure 18) and winter (Figure 19). This is consistent with previous results, though the seasonal differences are not quite as dramatic as in the first year. The seasonal variation is due to differences in bacteria decay and circulation. Cooler water and reduced sunlight both increase bacterial survival times, resulting in higher concentrations in the cold water and short days of fall and winter. Increased harbour flushing, due to high freshwater input (e.g. spring freshet or storms) or upwelling/downwelling along the coast can also result in lower concentrations.

The data from each quarter generally exhibits the vertical distribution observed in the annual mean concentration. The 1 m values were higher than the 10 m values in the southern part of the Inner Harbour (section EE and south) and the Outer Harbour, while the reverse was true in Bedford Basin. However, the transition point between these two regimes varies with season (quarters). Similarly, the relative displacement (north or south) of the center of 1 m and 10 m distributions varies with season. In summer the 1 m and 10 m distributions were relatively aligned and the transition was displaced its furthest North into the Basin. These observations are likely, at least partially, in response to the strength of estuarine circulation (freshwater input), though seasonal variation in winds (local and non-local) will also play a role.

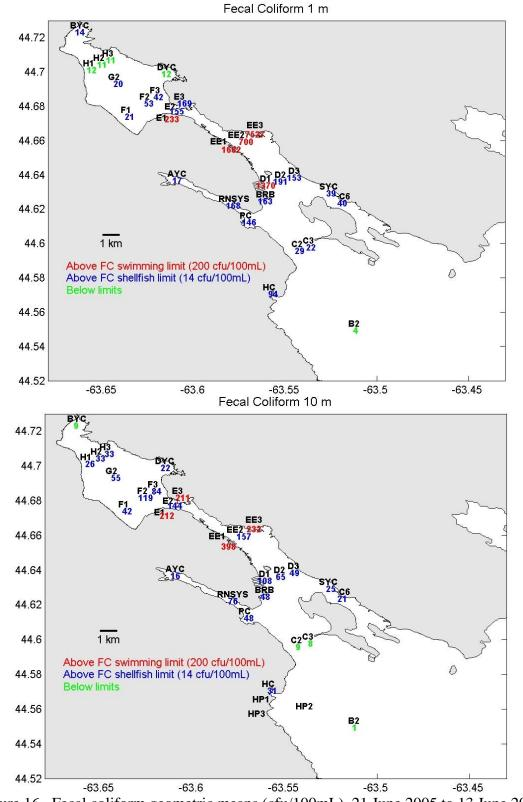


Figure 16. Fecal coliform geometric means (cfu/100mL), 21 June 2005 to 13 June 2006.

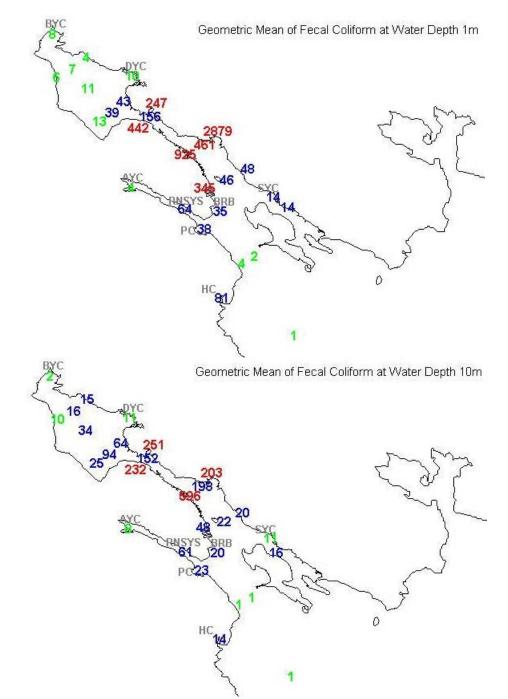


Figure 17. Fecal coliform geometric means (cfu/100mL), summer 2005 (21 June 2005 to 14 September 2005)

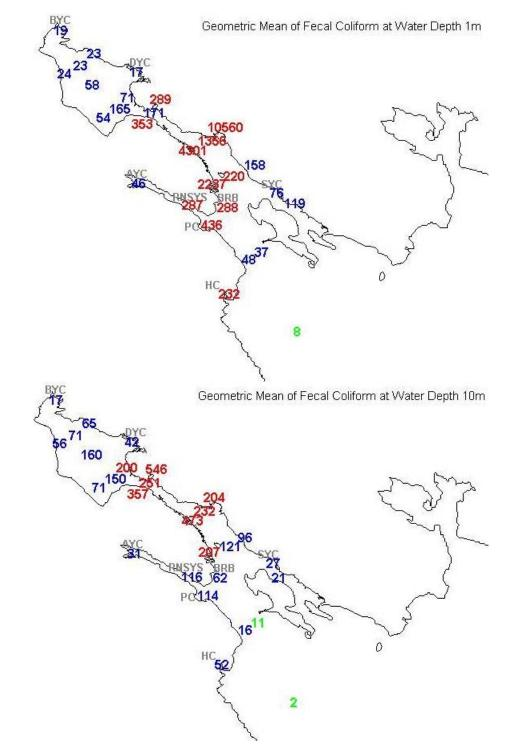


Figure 18. Fecal coliform geometric means (cfu/100mL), fall 2005 (20 September 2005 to 13 December 2005).

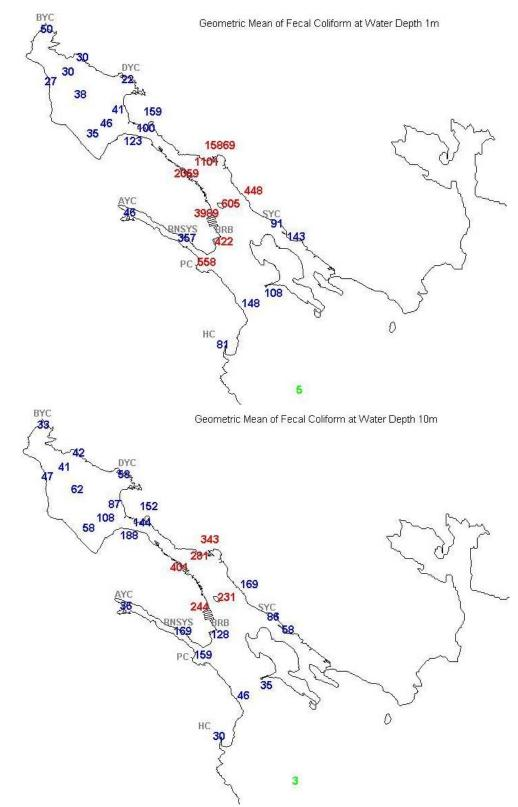


Figure 19. Fecal coliform geometric means (cfu/100mL), winter 2006 (20 December 2005 to 14 March 2006).

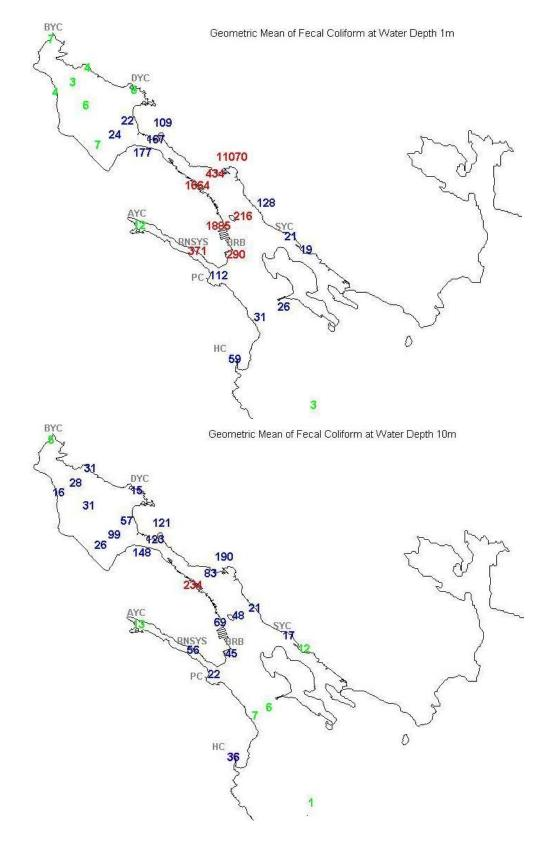


Figure 20. Fecal coliform geometric means (cfu/100mL), spring 2006 (21 March 2006 to 13 June 2006). Duplicate of Figure 6.

These seasonal trends are also evident in the floating thirty-day geometric mean, compiled for the entire year here in Tables 7 and 8. Particularly notable is the increase in bacteria concentration in the fall (surveys 66 -78) and winter (surveys 79 - 91).

There is also significant survey to survey variability in the bacteria concentrations. This is likely mostly due to the higher frequency variability in harbour flushing in the meteorological timescale (3-5 days). Figures 21 through 24 show timeseries of the fecal coliform concentrations at representative sites in the Outer Harbour, NW Arm, Inner Harbour and Bedford Basin. The mean patterns discussed above can be seen as trends in the timeseries data, namely:

- values are highest in the Inner Harbour
- values are highest in the Fall and Winter
- in the Inner Harbour the highest values are in the 1 m samples
- in the Basin the highest values are in the 10 m samples

As discussed in quarterly and various weekly reports, the significant week to week variations in FC levels and distribution appear to correlate, at least qualitatively, with observed meteorological and oceanographic phenomena. Variations in circulation can displace high bacteria counts either up or down harbour as well as increase or decrease vertical differences and increase or decrease overall concentrations (periods of low or high flushing). The easiest place to see this is in the Outer Harbour at site B2 (Figure 24). The concentrations here are generally <10 cfu/100 mL, but wind/intrusion events that move the surface water out of the harbour are occasionally strong enough to result in quite high concentrations here. In addition to advection and dispersion, cloud cover can reduce bacteria decay rate causing increased concentrations.

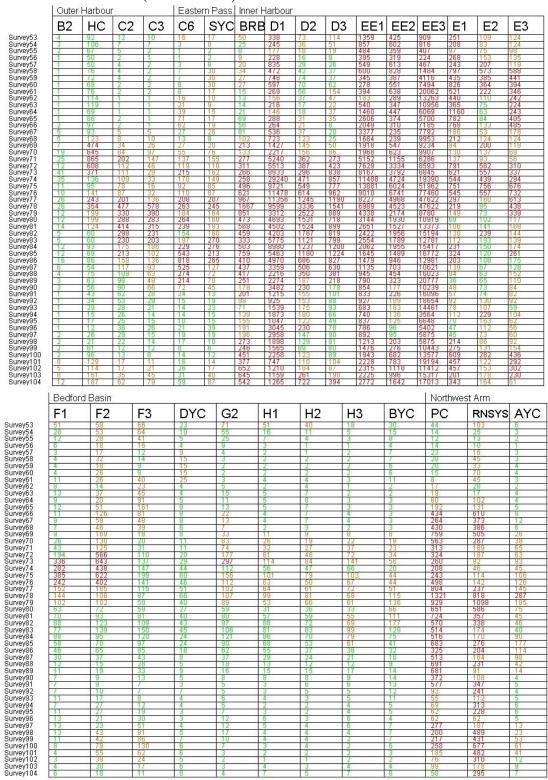


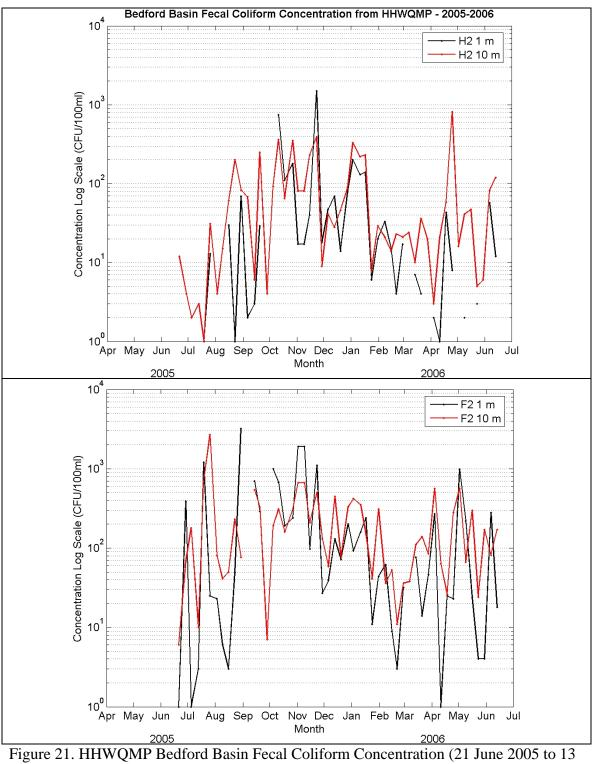
Table 7. 30 day geometric mean (number of samples) of 1 m fecal coliform concentrations (MPN/100 ml).

Note: Red indicates exceedance of swimming criteria (mean >200), yellow denotes "questionable" water quality, (mean < 200, but one or more samples >400), green indicates compliance with criteria.

| Table 8. 30 | ) day geometric mean (number of samples) of 10 m fecal coliform |  |
|-------------|---|--|
| cor         | ncentrations (MPN/100 mL).                                      |  |

| B2   | HC  | C2       | C3  | C6   | SYC  | BRB        |   | D2   | D3   | EE1  | EE2  | EE3   | E1                | E2   | E   |
|--|---|----------|---|--|--|------------|---|--|--|--|--|---|-------------------|--|---|
| 1  | 9   | 2        | 1   | 18   | 7  | 10         | 69<br>52  | 22   | 34   | 231<br>258<br>427                              | 98<br>66   | 191<br>139  | 123               | 113<br>81  | 2   |
| 1  | 10  | 1        | 1   | 2  | 3  | 5          | 39  | 12   | 10   | 427  | 4/   | 156<br>98   | 84                | 93   | 1   |
| 1  | 5   | 1        | 1   | 5  | 4  | 10         | 37  | 9  | 19   | 971  | 44   | 127   | 98                | 65   | 1   |
| 1  | 8   | 1        | 2   | 10   | 6  | 16         | 49<br>42  | 20   | 23   | 2188   | 200 201  | 301<br>404  | 366               | 121  | 2   |
| 1  | 9   | 1        | 2   | 40   | 9  | 22         | 27  | 13   | 31   | 1587   | 244  | 387   | 444               | 181  | 2   |
| 1  | 22<br>42  | 1        | 2   | 29   | 8  | 20         | 23  | 16   | 16   | 1420<br>984                                    | 388<br>403   | 471 478   | 477<br>641        | 123  | 2   |
| 1  | 34<br>29  | 1        | 1   | 20<br>25   | 8  | 19<br>19   | 27  | 19 26  | 9<br>12  | 807<br>398                                     | 370<br>303   | 337<br>148  | 216<br>579        | 167<br>264   | 1   |
| 1  | 27  | 1        | 2   | 18   | 26   | 36         | 80  | 46   | 14   | 467  | 523  | 125   | 349               | 305  | 4   |
| 1  | 21  | 23       | 2   | 15   | 26<br>19   | 48         | 131   | 57   | 18   | 395<br>276                                     | 456<br>226   | 84<br>46  | 395<br>176        | 443<br>213   | e<br>e  |
| 1  | 39  | 5        | 4   | 6  | 15   | 64         | 111   | 40   | 22   | 191  | 112  | 33  | 315               | 225  | 4   |
| 1  | 97  | 8        | 12  | 9  | 13   | 99<br>60   | 185   | 50   | 45   | 368<br>294                                     | 155<br>96  | 60<br>68  | 215<br>230<br>235 | 195<br>156   | 42 44   |
| 3  | 276   | 18       | 16  | 19   | 21   | 71         | 183   | 49   | 95   | 335  | 107  | 198   | 235               | 148  | 3   |
| 2  | 127   | 12       | 10  | 21   | 29   | 43         | 214   | 60<br>83   | 145<br>746   | 583<br>937                                     | 158<br>216   | 343<br>529  | 357<br>307        | 255  | 5.6   |
| 7  | 38  | 27       | 12  | 31   | 50   | 44         | 320<br>478  | 125  | 246<br>451   | 868  | 261  | 707   | 368               | 238<br>238   | 1   |
| 5  | 26<br>40  | 49<br>63 | 10  | 22   | 43   | 88<br>68   | 487   | 299<br>382   | 546<br>528   | 1259<br>1019                                   | 355<br>304   | 1276<br>658   | 671<br>436        | 328<br>205   | 1   |
| 6  | 42  | 74       | 33  | 27   | 27   | 80         | 343<br>320  | 530  | 310  | 537  | 254  | 401   | 473               | 198  | 1.6   |
| 6  | 62<br>41  | 123      | 69<br>52  | 54<br>38   | 38<br>36   | 178<br>92  | 347   | 768<br>476   | 293<br>114   | 505<br>285                                     | 278<br>201   | 355   | 526<br>290        | 243<br>133   | 4   |
| 4  | 41  | 41       | 57  | 84   | 68   | 60         | 163   | 353  | 94   | 250  | 165  | 148   | 214               | 157  |   |
| 6  | 54  | 45<br>61 | 94  | 151  | 138  | 93<br>187  | 273<br>423  | 383  | 125  | 334<br>564                                     | 183<br>327   | 162<br>332  | 325<br>305        | 220 264  |   |
| 4  | 73  | 67       | 113   | 215  | 341  | 194        | 509   | 511  | 326  | 429  | 393  | 319   | 282               | 235  |   |
| 9  | 118<br>62   | 107      | 126   | 270 206  | 347<br>272   | 274<br>356 | 793<br>826  | 582<br>631   | 579<br>529<br>259  | 820<br>677                                     | 542<br>542   | 456<br>489  | 480<br>429        | 275<br>229<br>132  |   |
| 2  | 20  | 73       | 46  | 112  | 167  | 168        | 414   | 253  | 259  | 344  | 344  | 391   | 249               | 132  |   |
| 1  | 14  | 59<br>32 | 36  | 85   | 97<br>53   | 141        | 214   | 123  | 163  | 229  | 195  | 383<br>306  | 159               | 85   | -   |
| 1  | 16  | 20       | 15  | 37   | 63   | 73         | 106   | 74   | 105  | 224<br>204                                     | 92   | 326<br>308  | 44                | 52   |   |
| 2  | 17<br>20  | 25<br>23 | 12  | 36<br>26   | 63<br>56   | 75<br>108  | 112<br>120  | 75   | 103<br>93  | 200<br>426                                     | 73<br>123  | 308<br>481  | 48<br>62          | 73   | 1   |
| 2  | 16  | 17       | 10  | 20   | 58   | 67         | 152   | 106  | 86   | 559  | 142  | 336   | 78                | 192  | 1   |
| 1  | 23  | 16       | 13  | 15   | 92<br>54   | 73         | 276<br>285  | 97   | 96<br>54   | 681<br>547                                     | 224<br>190   | 410<br>263  | 60<br>109         | 164  | 1   |
| 1  | 18  | y        | 12  | 1  | 35   | 64         | 156   | 66   | 31   | 342  | 188  | 188   | 75                | 97   | 1   |
| 1  | 16  | 13       | 12  | 16   | 55<br>31   | 92<br>79   | 234<br>195  | 124  | 50<br>44   | 371<br>391                                     | 134  | 76<br>83  | 61<br>79          | 78   |   |
| 1  | 12  | 6        | 7   | 13   | 18   | 61         | 123   | 89   | 43   | 342  | 135  | 88  | 231               | 116  |   |
| 1  | 24  | 6        | 6   | 11   | 12   | 52         | 136   | 109  | 24   | 302<br>338                                     | 152  | 122   | 1/1 253           | 211  |   |
| 1  | 36  | 3        | 2   | 7  | 8  | 21         | 42  | 46   | 8  | 147  | 85   | 306   | 253<br>369        | 148  | 3   |
| 1  | 60<br>81  | 5        | 3   | y  | 8  | 19         | 36  | 35   | 5  | 131  | 67<br>39   | 212   | 382               | 144  |   |
| 1  | 110   | Ă.       | 4   | 10   | 8  | 17         | 8   | 9  | 7  | 81   | 24   | 231<br>247  | 210<br>255        | 65   |   |
| Dealer   |   |          |   |  |  |            |   |  |  |  |  |   |                   |  |   |
| i Bealo  | rd Basin  | Č        |   |  |  |            |   |  |  |  |  | North   | west /            | Arm  |   |
| F1   | rd Basin<br>F2  |          | F3  | DYC  | G  | 2          | H1  | H2   | Н  | 3  | BYC  | North<br>PC   |                   | <u>Arm</u><br>RNSYS  | 1   |
| F1   | F2  |          | 53  | 23   | 53   | 1          | 23  | 28   | 36   | 3  | BYC  | PC  | F                 | RNSYS  | 1   |
| F1<br>62<br>40<br>46   | F2  |          | 53<br>33<br>22  | DY0<br>23<br>15<br>10  | 1000   | 1          | H1  | H2   | H<br>36<br>17<br>10  | 3  | BYC  | PC  | F                 | RNSYS  | 1   |
| F1<br>62<br>40<br>46<br>33   | F2  |          | 53  | 23<br>15   | 53<br>46   | 1          | 23  | 28   | 36<br>17   | 3  | BYC  | PC<br>20<br>9   | F                 | RNSYS  | 1 5   |
| F1<br>62<br>40<br>46<br>33<br>30<br>26   | F2<br>98<br>59<br>80<br>64<br>55<br>187   |          | 53<br>33<br>22<br>20<br>16<br>31  | 23<br>15<br>10<br>5<br>4<br>6  | 53<br>46<br>30<br>26<br>19<br>18   |            | 23<br>15<br>7<br>3<br>3<br>5  | 28   | 36<br>17<br>10   | 3  | BYC  | PC<br>20<br>9<br>8<br>8<br>12<br>9  | F                 | RNSYS<br>36<br>29<br>30<br>22<br>23<br>45  | 1437424343  |
| F1<br>62<br>40<br>46<br>33<br>30<br>26<br>11   | F2<br>98<br>59<br>80<br>64<br>55<br>187<br>194  |          | 53<br>33<br>22<br>20<br>16<br>31<br>33  | 23<br>15<br>10<br>5<br>4   | 53<br>46<br>30<br>26<br>19   |            | 23<br>15<br>7<br>3<br>3<br>5  | 28   | 36<br>17<br>10<br>6<br>7   | 3  | BYC<br>4<br>2<br>1<br>1<br>2<br>2<br>1<br>1<br>2<br>1<br>1   | PC<br>20<br>9<br>8<br>12<br>9<br>10   | F                 | RNSYS<br>36<br>29<br>30<br>22<br>22<br>23<br>45<br>36  | 1437424343  |
| F1<br>62<br>40<br>46<br>33<br>30<br>26<br>11<br>4<br>4   | F2<br>98<br>59<br>80<br>64<br>55<br>18/<br>194<br>144   |          | 53<br>33<br>72<br>20<br>16<br>31<br>33<br>33<br>41<br>38  | 23<br>15<br>10<br>5<br>4<br>6  | 53<br>46<br>30<br>26<br>19<br>18<br>9<br>9<br>10   |            | 23<br>15<br>7<br>3<br>3<br>5<br>4<br>4<br>8   | 28<br>13<br>7<br>4<br>3<br>4<br>4<br>4<br>6<br>10  | 36<br>17<br>10<br>6<br>7<br>5<br>3<br>4<br>6   | 3  | BYC<br>4<br>2<br>1<br>1<br>2<br>2<br>1<br>1<br>1<br>1  | PC<br>20<br>9<br>8<br>8<br>12<br>9<br>14<br>14<br>18  |                   | RNSYS<br>36<br>29<br>30<br>22<br>23<br>35<br>36<br>36<br>37  | 1407 24040 404040   |
| F1<br>62<br>40<br>46<br>33<br>30<br>26<br>11<br>4<br>4<br>4<br>7   | F2<br>98<br>59<br>80<br>64<br>55<br>187<br>194<br>144<br>144<br>199<br>159  |          | 53<br>33<br>22<br>20<br>16<br>31<br>33<br>33<br>41<br>38<br>44<br>47  | 23<br>15<br>10<br>5<br>4<br>6<br>4<br>3<br>4<br>7  | 53<br>46<br>30<br>26<br>19<br>18<br>9<br>9<br>10<br>23   |            | 23<br>15<br>7<br>3<br>3<br>5<br>5<br>4<br>4<br>4<br>8<br>8<br>16  | 28<br>13<br>7<br>4<br>3<br>4<br>4<br>6<br>10<br>30   | 36<br>17<br>10<br>6<br>7<br>5<br>3<br>4<br>6<br>14   | 3  | BYC<br>4<br>2<br>1<br>2<br>2<br>1<br>1<br>1<br>1<br>1  | PC<br>20<br>9<br>8<br>12<br>9<br>10<br>10<br>14<br>18<br>23   |                   | RNSYS<br>36<br>29<br>30<br>22<br>22<br>23<br>45<br>36<br>49<br>57<br>78  | 1 63 7 63 63 63 63 63 63 63   |
| F1<br>62<br>40<br>33<br>30<br>26<br>11<br>4<br>4<br>4<br>7<br>9<br>20  | F2<br>98<br>59<br>80<br>64<br>55<br>187<br>194<br>144<br>199<br>159<br>78<br>33   |          | 53<br>33<br>22<br>20<br>16<br>31<br>33<br>41<br>33<br>41<br>38<br>47<br>33<br>204   | 23<br>15<br>1U<br>5<br>4<br>8<br>4<br>3<br>4<br>7<br>9<br>11   | 53<br>46<br>30<br>26<br>19<br>18<br>9<br>9<br>10   |            | 23<br>7<br>3<br>3<br>5<br>5<br>4<br>4<br>4<br>8<br>16<br>8<br>16<br>8<br>13   | 28<br>13<br>7<br>4<br>3<br>4<br>4<br>4<br>6<br>10  | 36<br>17<br>10<br>6<br>7<br>5<br>3<br>4<br>6<br>14<br>25<br>57   | 3  | BYC<br>4<br>2<br>1<br>1<br>1<br>1<br>1<br>1<br>1<br>1<br>2<br>2<br>2<br>1<br>1<br>1<br>1<br>1<br>2<br>2<br>2<br>2<br>2<br>2<br>2<br>1<br>1<br>1<br>2<br>2<br>2<br>2<br>1<br>1<br>1<br>2<br>2<br>2<br>2<br>2<br>2<br>2<br>2<br>2<br>2<br>2<br>2<br>2  | PC<br>20<br>9<br>8<br>8<br>12<br>9<br>14<br>14<br>18  | F DEPOSITION      | RNSYS<br>36<br>29<br>30<br>22<br>23<br>35<br>36<br>36<br>37  | Carlow Carlow Carlow Carlow   |
| F1<br>62<br>40<br>33<br>30<br>26<br>11<br>4<br>4<br>7<br>9<br>20<br>31   | F2<br>98<br>59<br>80<br>64<br>55<br>187<br>194<br>144<br>199<br>159<br>78<br>33<br>54   |          | 53<br>33<br>22<br>20<br>16<br>33<br>33<br>33<br>41<br>33<br>33<br>41<br>38<br>47<br>33<br>204<br>204<br>204   | 23<br>15<br>10<br>5<br>4<br>6<br>4<br>3<br>4<br>7<br>9<br>11<br>20   | 53<br>46<br>30<br>26<br>19<br>18<br>9<br>10<br>23<br>30<br>39<br>93  |            | 23<br>15<br>7<br>3<br>3<br>5<br>5<br>4<br>4<br>8<br>16<br>8<br>13<br>13<br>16   | 28<br>13<br>7<br>4<br>3<br>4<br>4<br>6<br>10<br>30<br>30<br>36<br>64<br>53   | 36<br>17<br>10<br>6<br>7<br>5<br>3<br>4<br>6<br>14<br>25<br>5<br>7<br>40   | 3  | BYC<br>4<br>2<br>1<br>1<br>2<br>2<br>1<br>1<br>1<br>1<br>2<br>2<br>4   | PC<br>20<br>9<br>8<br>12<br>9<br>11<br>14<br>18<br>23<br>36<br>66<br>108  |                   | RNSYS<br>36<br>29<br>30<br>22<br>23<br>45<br>36<br>45<br>57<br>78<br>10<br>56<br>52<br>52  |   |
| F1<br>62<br>40<br>33<br>30<br>26<br>11<br>4<br>4<br>4<br>7<br>9<br>20<br>31<br>52<br>32  | F2<br>98<br>59<br>80<br>64<br>55<br>187<br>194<br>144<br>199<br>159<br>78<br>33<br>54<br>79<br>39   |          | 53<br>33<br>72<br>20<br>6<br>31<br>33<br>33<br>41<br>33<br>33<br>41<br>33<br>33<br>20<br>4<br>20<br>4<br>20<br>4<br>20<br>4<br>20<br>4<br>20<br>4<br>20   | 23<br>15<br>10<br>5<br>4<br>6<br>4<br>3<br>4<br>7<br>9<br>11<br>20<br>34<br>17   | 53<br>46<br>30<br>26<br>19<br>18<br>9<br>9<br>9<br>10<br>23<br>30<br>30<br>39<br>93<br>30<br>39<br>39<br>75  |            | 23<br>15<br>7<br>3<br>3<br>5<br>5<br>4<br>4<br>8<br>8<br>16<br>8<br>13<br>16<br>28<br>18  | 28<br>13<br>7<br>4<br>3<br>4<br>6<br>10<br>30<br>30<br>30<br>64<br>53<br>70<br>32  | 36<br>17<br>10<br>6<br>7<br>5<br>3<br>4<br>6<br>14<br>25<br>57<br>40<br>52<br>57<br>40<br>52   | 3  | BYC<br>4<br>2<br>1<br>1<br>1<br>1<br>2<br>2<br>2<br>1<br>1<br>1<br>2<br>2<br>2<br>3<br>3   | PC<br>20<br>9<br>8<br>12<br>9<br>10<br>14<br>18<br>23<br>36<br>66<br>108<br>98<br>112   |                   | RNSYS<br>36<br>39<br>30<br>22<br>34<br>45<br>36<br>57<br>78<br>10<br>156<br>152<br>159<br>126  |   |
| F1<br>62<br>40<br>33<br>30<br>26<br>11<br>4<br>4<br>7<br>9<br>20<br>31<br>52<br>32<br>29   | F2<br>98<br>59<br>80<br>64<br>55<br>187<br>194<br>144<br>199<br>159<br>78<br>33<br>54<br>78   |          | 53<br>32<br>22<br>20<br>16<br>31<br>33<br>33<br>41<br>33<br>33<br>41<br>33<br>20<br>47<br>20<br>4<br>20<br>4<br>20<br>4<br>20<br>4<br>33<br>5<br>20<br>4<br>20<br>4<br>23<br>33<br>5<br>20<br>4<br>23<br>33<br>5<br>22<br>20<br>20<br>20<br>20<br>20<br>20<br>20<br>20<br>20<br>20<br>20<br>20  | 23<br>15<br>10<br>5<br>4<br>8<br>4<br>3<br>4<br>7<br>9<br>11<br>20<br>34   | 53<br>46<br>30<br>26<br>19<br>18<br>9<br>10<br>23<br>30<br>30<br>39<br>93<br>182   |            | 23<br>15<br>7<br>3<br>3<br>5<br>5<br>4<br>4<br>8<br>8<br>16<br>8<br>13<br>13<br>16<br>28  | 28<br>13<br>7<br>4<br>3<br>4<br>4<br>6<br>10<br>30<br>30<br>30<br>64<br>53<br>70   | 36<br>17<br>10<br>6<br>7<br>5<br>3<br>4<br>6<br>14<br>25<br>57<br>40<br>52   | 3  | BYC<br>4<br>2<br>1<br>2<br>2<br>1<br>1<br>1<br>1<br>1<br>2<br>2<br>4<br>3<br>4<br>1<br>1<br>1<br>1<br>1<br>1<br>1<br>1<br>1<br>1<br>1<br>1<br>1  | PC<br>20<br>9<br>8<br>12<br>9<br>11<br>14<br>18<br>23<br>36<br>86<br>86<br>86<br>98   |                   | RNSYS<br>36<br>29<br>30<br>22<br>23<br>30<br>22<br>23<br>36<br>45<br>36<br>45<br>36<br>45<br>36<br>45<br>36<br>45<br>36<br>55<br>55<br>55<br>9   |   |
| F1<br>62<br>40<br>46<br>33<br>30<br>26<br>11<br>4<br>4<br>4<br>7<br>9<br>20<br>31<br>52<br>32<br>29<br>39<br>35<br>55  | F2<br>98<br>59<br>84<br>55<br>184<br>55<br>184<br>144<br>199<br>159<br>78<br>33<br>54<br>78<br>33<br>54<br>79<br>33<br>54<br>79<br>117  |          | 53<br>33<br>22<br>20<br>6<br>5<br>33<br>41<br>47<br>33<br>204<br>47<br>33<br>204<br>44<br>248<br>248<br>248<br>248<br>248<br>248<br>248<br>248<br>248   | 23<br>15<br>5<br>4<br>6<br>7<br>9<br>11<br>20<br>34<br>17<br>22<br>34<br>39  | 53<br>46<br>30<br>26<br>19<br>9<br>9<br>10<br>23<br>30<br>30<br>39<br>93<br>30<br>39<br>93<br>31<br>82<br>75<br>75<br>75<br>75   |            | 23<br>16<br>7<br>3<br>3<br>5<br>5<br>4<br>4<br>8<br>8<br>18<br>8<br>18<br>18<br>28<br>18<br>28<br>18<br>32<br>51<br>95  | 28<br>13<br>4<br>3<br>4<br>6<br>10<br>30<br>30<br>64<br>53<br>70<br>32<br>33<br>46<br>46<br>74   | 36<br>17<br>10<br>6<br>7<br>5<br>3<br>3<br>4<br>6<br>5<br>4<br>6<br>57<br>57<br>40<br>52<br>57<br>17<br>19<br>27<br>47   |  | 4<br>2<br>1<br>1<br>2<br>2<br>1<br>1<br>1<br>1<br>1<br>1<br>2<br>2<br>4<br>4<br>3<br>4<br>4<br>1<br>1<br>1<br>4  | PC<br>20<br>9<br>8<br>8<br>12<br>9<br>11<br>14<br>18<br>86<br>108<br>98<br>98<br>12<br>133<br>130<br>110  |                   | RNSYS<br>36<br>29<br>30<br>30<br>30<br>30<br>30<br>30<br>30<br>30<br>30<br>30  |   |
| F1<br>62<br>40<br>46<br>33<br>30<br>26<br>11<br>4<br>4<br>7<br>9<br>20<br>31<br>52<br>39<br>39<br>55<br>60   | F2<br>98<br>59<br>80<br>64<br>55<br>187<br>194<br>199<br>159<br>78<br>33<br>33<br>33<br>33<br>34<br>79<br>39<br>99<br>39<br>47<br>149<br>117<br>286   |          | 53<br>32<br>22<br>20<br>6<br>6<br>33<br>33<br>41<br>41<br>41<br>42<br>44<br>40<br>44<br>44<br>44<br>44<br>44<br>44<br>44<br>44  | 23<br>15<br>5<br>4<br>6<br>4<br>7<br>9<br>11<br>20<br>34<br>4<br>17<br>22<br>32<br>39<br>61  | 53<br>46<br>30<br>26<br>19<br>27<br>18<br>9<br>9<br>10<br>23<br>30<br>30<br>39<br>39<br>39<br>39<br>39<br>39<br>39<br>37<br>5<br>75<br>75<br>75<br>75<br>118<br>111<br>224   |            | 23<br>16<br>7<br>3<br>3<br>5<br>5<br>4<br>4<br>4<br>8<br>18<br>18<br>18<br>18<br>18<br>18<br>32<br>18<br>32<br>51<br>9<br>5<br>9<br>6   | 28<br>13<br>7<br>4<br>3<br>4<br>6<br>10<br>30<br>36<br>64<br>53<br>70<br>32<br>33<br>33<br>46  | 36<br>17<br>10<br>6<br>7<br>5<br>3<br>4<br>6<br>14<br>25<br>57<br>40<br>52<br>57<br>17<br>27<br>17<br>27<br>17<br>40<br>52   |  | 4<br>2<br>1<br>2<br>2<br>2<br>1<br>1<br>1<br>1<br>1<br>1<br>1<br>2<br>2<br>4<br>3<br>3<br>4<br>1<br>1  | PC<br>20<br>9<br>8<br>8<br>12<br>9<br>11<br>14<br>18<br>36<br>66<br>108<br>98<br>112<br>133<br>130<br>110<br>110  |                   | RNSYS<br>36<br>37<br>30<br>30<br>30<br>30<br>30<br>30<br>30<br>30<br>30<br>30  |   |
| F1<br>62<br>40<br>40<br>33<br>30<br>26<br>11<br>4<br>4<br>7<br>9<br>20<br>31<br>52<br>32<br>29<br>31<br>55<br>55<br>60<br>95<br>55<br>60<br>95<br>129  | F2<br>98<br>59<br>80<br>64<br>55<br>187<br>194<br>199<br>159<br>78<br>33<br>54<br>47<br>78<br>33<br>54<br>47<br>149<br>115<br>286<br>387  |          | 53<br>32<br>22<br>20<br>6<br>6<br>33<br>33<br>33<br>11<br>33<br>33<br>14<br>15<br>20<br>4<br>20<br>4<br>4<br>20<br>4<br>4<br>20<br>4<br>20<br>4<br>20<br>4<br>20<br>5<br>5<br>5<br>5<br>5<br>5<br>5<br>5<br>5<br>5<br>5<br>5<br>5   | 23<br>15<br>5<br>4<br>6<br>4<br>4<br>3<br>4<br>4<br>7<br>9<br>11<br>20<br>34<br>4<br>7<br>22<br>34<br>17<br>22<br>34<br>34<br>51<br>51<br>51<br>29   | 53<br>46<br>300<br>26<br>19<br>8<br>9<br>10<br>23<br>30<br>93<br>30<br>93<br>182<br>75<br>75<br>118<br>111<br>121<br>284<br>314<br>314<br>314<br>314<br>314<br>314<br>314<br>31  |            | 23<br>15<br>7<br>3<br>3<br>5<br>4<br>4<br>4<br>8<br>16<br>8<br>13<br>16<br>28<br>13<br>16<br>28<br>13<br>15<br>1<br>9<br>5<br>1<br>9<br>5<br>1<br>9<br>5<br>1<br>27<br>11<br>4  | 28<br>13<br>7<br>4<br>3<br>4<br>4<br>6<br>10<br>30<br>36<br>64<br>53<br>53<br>70<br>32<br>33<br>46<br>79<br>144<br>74  | 36<br>17<br>10<br>6<br>7<br>5<br>3<br>4<br>6<br>5<br>7<br>7<br>4<br>0<br>52<br>57<br>7<br>40<br>52<br>17<br>7<br>19<br>27<br>19<br>27<br>19<br>27<br>19<br>27<br>19<br>27<br>19<br>10<br>19<br>27<br>10<br>10<br>10<br>52<br>55<br>7<br>10<br>10<br>52<br>55<br>55<br>7<br>10<br>10<br>10<br>10<br>10<br>10<br>10<br>10<br>10<br>10<br>10<br>10<br>10  | 5<br>U   | 4<br>2<br>1<br>1<br>2<br>2<br>1<br>1<br>1<br>1<br>1<br>1<br>1<br>1<br>1<br>1<br>2<br>2<br>4<br>3<br>3<br>4<br>1<br>1<br>4<br>1<br>1<br>4<br>1<br>1<br>7<br>1<br>7<br>7<br>1<br>7<br>7<br>7<br>7<br>7<br>7  | PC<br>20<br>9<br>8<br>12<br>9<br>10<br>14<br>18<br>23<br>56<br>66<br>108<br>98<br>112<br>36<br>66<br>108<br>98<br>112<br>112<br>110<br>112<br>110<br>112<br>110<br>112<br>110<br>112<br>110<br>112<br>110<br>112<br>110<br>112<br>110<br>112<br>110<br>112<br>110<br>112<br>110<br>112<br>110<br>112<br>110<br>112<br>110<br>112<br>110<br>112<br>110<br>112<br>110<br>112<br>110<br>112<br>110<br>112<br>110<br>112<br>110<br>112<br>110<br>112<br>110<br>112<br>110<br>112<br>110<br>112<br>110<br>112<br>110<br>112<br>110<br>112<br>110<br>112<br>110<br>112<br>110<br>112<br>110<br>112<br>110<br>112<br>110<br>112<br>110<br>112<br>110<br>112<br>110<br>112<br>110<br>112<br>110<br>112<br>110<br>112<br>110<br>112<br>110<br>112<br>110<br>112<br>110<br>112<br>110<br>112<br>110<br>112<br>110<br>112<br>112 |                   | RNSYS<br>36<br>37<br>38<br>30<br>30<br>30<br>30<br>30<br>30<br>31<br>35<br>36<br>37<br>36<br>57<br>58<br>52<br>59<br>59<br>59<br>59<br>59<br>59<br>59<br>59<br>59<br>59  | 1<br>5<br>5<br>5<br>5<br>5<br>5<br>5<br>5<br>5<br>5<br>5<br>5<br>5<br>5<br>5<br>5<br>5<br>5<br>5      |
| F1<br>62<br>40<br>46<br>33<br>30<br>28<br>11<br>4<br>4<br>7<br>9<br>20<br>31<br>32<br>32<br>32<br>32<br>32<br>32<br>32<br>32<br>32<br>32   | F2<br>98<br>59<br>80<br>55<br>187<br>194<br>159<br>78<br>78<br>78<br>54<br>78<br>78<br>78<br>78<br>78<br>78<br>78<br>78<br>78<br>78<br>78<br>78<br>78   |          | 53<br>32<br>22<br>20<br>6<br>6<br>33<br>33<br>41<br>41<br>41<br>42<br>44<br>40<br>44<br>44<br>44<br>44<br>44<br>44<br>44<br>44  | 23<br>15<br>10<br>5<br>4<br>6<br>4<br>3<br>4<br>7<br>9<br>11<br>11<br>20<br>34<br>17<br>22<br>32<br>32<br>32<br>51<br>51<br>29<br>30   | 53<br>46<br>300<br>26<br>19<br>9<br>9<br>9<br>30<br>30<br>30<br>30<br>30<br>30<br>31<br>82<br>75<br>75<br>75<br>71<br>182<br>75<br>75<br>31<br>111<br>1211<br>284<br>314<br>308  |            | 23<br>15<br>7<br>3<br>3<br>5<br>5<br>4<br>4<br>8<br>15<br>18<br>32<br>51<br>18<br>32<br>51<br>18<br>32<br>51<br>18<br>32<br>51<br>18<br>32<br>51<br>18<br>32<br>51<br>13<br>14<br>13<br>15<br>13<br>15<br>13<br>15<br>14<br>14<br>15<br>15<br>15<br>15<br>15<br>15<br>15<br>15<br>15<br>15  | 28<br>13<br>/<br>4<br>3<br>4<br>4<br>6<br>10<br>30<br>6<br>6<br>4<br>5<br>3<br>8<br>6<br>4<br>5<br>3<br>7<br>0<br>3<br>2<br>3<br>3<br>3<br>4<br>6<br>7<br>0<br>3<br>2<br>3<br>3<br>3<br>4<br>6<br>7<br>0<br>10<br>30<br>6<br>10<br>30<br>6<br>10<br>30<br>6<br>10<br>30<br>6<br>10<br>30<br>6<br>10<br>30<br>6<br>10<br>30<br>10<br>30<br>10<br>30<br>6<br>10<br>30<br>10<br>30<br>10<br>30<br>10<br>30<br>10<br>30<br>10<br>30<br>10<br>30<br>10<br>30<br>10<br>30<br>10<br>30<br>10<br>30<br>10<br>30<br>10<br>30<br>10<br>30<br>10<br>30<br>10<br>30<br>10<br>30<br>10<br>30<br>10<br>30<br>10<br>30<br>10<br>30<br>10<br>30<br>10<br>30<br>10<br>30<br>10<br>30<br>10<br>30<br>10<br>30<br>10<br>30<br>10<br>30<br>10<br>30<br>10<br>30<br>10<br>30<br>10<br>30<br>10<br>30<br>10<br>30<br>10<br>30<br>10<br>30<br>10<br>30<br>10<br>30<br>10<br>30<br>10<br>30<br>10<br>30<br>10<br>30<br>10<br>30<br>10<br>30<br>10<br>30<br>10<br>30<br>10<br>30<br>10<br>30<br>10<br>30<br>10<br>30<br>10<br>30<br>10<br>30<br>10<br>30<br>10<br>30<br>10<br>30<br>10<br>30<br>10<br>30<br>10<br>30<br>10<br>20<br>10<br>10<br>30<br>10<br>10<br>30<br>10<br>10<br>30<br>10<br>10<br>30<br>10<br>10<br>30<br>10<br>10<br>30<br>10<br>10<br>30<br>10<br>10<br>30<br>10<br>10<br>10<br>20<br>10<br>10<br>10<br>10<br>10<br>10<br>10<br>10<br>10<br>10<br>10<br>10<br>10  | 36<br>17<br>10<br>5<br>3<br>4<br>6<br>57<br>57<br>40<br>52<br>57<br>40<br>52<br>17<br>40<br>52<br>17<br>40<br>52<br>17<br>19<br>27<br>47<br>19<br>10<br>10   | 5<br>5<br>1<br>2                               | 4<br>2<br>1<br>1<br>2<br>2<br>1<br>1<br>1<br>1<br>1<br>1<br>1<br>1<br>2<br>2<br>4<br>3<br>4<br>11<br>1<br>1<br>2<br>2<br>4<br>3<br>4<br>11<br>1<br>1<br>2<br>2<br>2<br>4<br>3<br>4<br>11<br>1<br>1<br>2<br>2<br>2<br>1<br>1<br>1<br>1<br>1<br>2<br>2<br>2<br>1<br>1<br>1<br>1  | PC<br>20<br>9<br>8<br>8<br>12<br>9<br>10<br>14<br>14<br>18<br>23<br>66<br>66<br>108<br>98<br>98<br>102<br>133<br>108<br>98<br>112<br>12<br>14<br>14<br>14<br>14<br>15<br>12<br>12<br>14<br>14<br>15<br>12<br>12<br>12<br>14<br>14<br>15<br>12<br>12<br>12<br>14<br>14<br>15<br>15<br>15<br>15<br>15<br>15<br>15<br>15<br>15<br>15   |                   | RNSYS<br>36<br>29<br>30<br>30<br>30<br>37<br>38<br>37<br>38<br>37<br>38<br>37<br>38<br>52<br>52<br>52<br>52<br>52<br>53<br>37<br>52<br>53<br>53<br>53<br>53<br>54<br>54<br>55<br>54<br>55<br>54<br>55<br>54<br>55<br>54<br>55<br>54<br>55<br>54<br>55<br>54<br>55<br>55                              | 1<br>5<br>5<br>5<br>5<br>5<br>5<br>5<br>5<br>5<br>5<br>5<br>5<br>5<br>5<br>5<br>5<br>5<br>5<br>5      |
| F1<br>62<br>40<br>33<br>30<br>26<br>11<br>4<br>4<br>7<br>9<br>20<br>31<br>52<br>29<br>31<br>52<br>29<br>80<br>95<br>129<br>136<br>170<br>87  | F2<br>98<br>59<br>80<br>64<br>55<br>157<br>194<br>199<br>98<br>78<br>33<br>54<br>47<br>79<br>33<br>54<br>47<br>79<br>33<br>54<br>47<br>115<br>286<br>367<br>340<br>427<br>350   |          | 53<br>33<br>22<br>20<br>16<br>31<br>33<br>33<br>33<br>33<br>33<br>33<br>24<br>44<br>24<br>46<br>42<br>44<br>83<br>32<br>24<br>44<br>83<br>21<br>42<br>83<br>21<br>20<br>42<br>20<br>42<br>20<br>20<br>20<br>20<br>20<br>20<br>20<br>20<br>20<br>2   | 23<br>15<br>4<br>6<br>4<br>7<br>9<br>9<br>11<br>20<br>34<br>4<br>7<br>9<br>9<br>11<br>20<br>34<br>17<br>22<br>34<br>51<br>22<br>32<br>32<br>32<br>32<br>51<br>28   | 53<br>46<br>30<br>26<br>19<br>9<br>9<br>9<br>30<br>30<br>39<br>93<br>182<br>75<br>75<br>75<br>75<br>71<br>182<br>75<br>75<br>311<br>121<br>121<br>284<br>308<br>402<br>233   |            | 23<br>15<br>7<br>3<br>3<br>5<br>4<br>4<br>8<br>18<br>8<br>18<br>8<br>18<br>8<br>28<br>16<br>28<br>16<br>28<br>16<br>28<br>16<br>28<br>16<br>29<br>5<br>16<br>17<br>16<br>16<br>16<br>16<br>16<br>16<br>16<br>16<br>16<br>16   | 28<br>13<br>7<br>4<br>3<br>4<br>6<br>10<br>30<br>30<br>30<br>30<br>30<br>30<br>30<br>30<br>70<br>70<br>79<br>144<br>144<br>144<br>128<br>183   | 36<br>17<br>10<br>6<br>7<br>5<br>3<br>3<br>4<br>8<br>52<br>52<br>52<br>52<br>52<br>52<br>52<br>17<br>19<br>27<br>7<br>47<br>19<br>27<br>11<br>10<br>10<br>0<br>10<br>0   | 5<br>U<br>2<br>5<br>3                          | 4<br>2<br>1<br>1<br>2<br>2<br>2<br>1<br>1<br>1<br>1<br>1<br>1<br>1<br>1<br>1<br>1<br>2<br>2<br>4<br>3<br>4<br>1<br>1<br>1<br>2<br>1<br>1<br>1<br>1<br>1<br>2<br>2<br>4<br>4<br>3<br>4<br>4<br>7<br>1<br>1<br>1<br>1<br>2<br>2<br>4<br>4<br>3<br>4<br>4<br>7<br>1<br>1<br>1<br>1<br>1<br>2<br>2<br>4<br>4<br>4<br>4<br>4<br>5<br>4<br>5<br>4<br>5<br>4<br>5<br>4<br>5<br>4<br>5<br>4<br>5   | PC<br>9<br>9<br>8<br>12<br>9<br>14<br>14<br>18<br>23<br>66<br>66<br>66<br>66<br>66<br>108<br>98<br>98<br>112<br>133<br>112<br>133<br>112<br>130<br>112<br>130<br>98<br>98<br>84   |                   | RNSYS<br>36<br>29<br>30<br>22<br>23<br>45<br>57<br>78<br>158<br>57<br>78<br>158<br>57<br>78<br>158<br>57<br>78<br>152<br>152<br>152<br>152<br>153<br>162<br>153<br>162<br>154<br>162<br>155<br>162<br>155<br>162<br>155<br>162<br>155<br>162<br>155<br>165<br>165<br>165<br>165<br>165<br>165<br>165 | 1<br>5<br>5<br>5<br>5<br>5<br>5<br>5<br>5<br>5<br>5<br>5<br>5<br>5<br>5<br>5<br>5<br>5<br>5<br>5      |
| F1<br>62<br>40<br>40<br>33<br>20<br>11<br>4<br>4<br>4<br>7<br>9<br>20<br>31<br>52<br>32<br>32<br>32<br>32<br>32<br>32<br>32<br>35<br>55<br>60<br>170<br>87<br>170<br>87<br>90<br>95<br>170<br>170<br>170<br>170<br>170<br>170<br>170<br>170  | F2 98 59 59 80 84 55 55 187 194 144 199 75 35 54 79 47 115 286 367 340 427 359  |          | 53<br>33<br>72<br>72<br>72<br>74<br>75<br>75<br>75<br>75<br>75<br>75<br>75<br>75<br>75<br>75  | 23<br>15<br>5<br>4<br>6<br>5<br>7<br>9<br>11<br>20<br>34<br>4<br>7<br>9<br>11<br>20<br>34<br>17<br>22<br>32<br>32<br>32<br>51<br>28<br>41  | 53<br>46<br>30<br>26<br>9<br>9<br>10<br>0<br>0<br>39<br>30<br>39<br>30<br>39<br>30<br>39<br>31<br>82<br>75<br>75<br>75<br>75<br>118<br>111<br>284<br>402<br>233<br>30<br>8<br>30<br>30<br>30<br>30<br>30<br>30<br>30<br>30<br>30<br>30<br>30<br>30<br>30   |            | 23<br>15<br>7<br>3<br>3<br>5<br>4<br>4<br>4<br>8<br>8<br>15<br>8<br>8<br>16<br>18<br>28<br>13<br>16<br>18<br>28<br>13<br>16<br>18<br>32<br>55<br>14<br>14<br>14<br>15<br>16<br>17<br>16<br>17<br>16<br>17<br>16<br>17<br>16<br>17<br>16<br>17<br>16<br>17<br>16<br>17<br>16<br>17<br>16<br>17<br>16<br>17<br>16<br>17<br>16<br>17<br>16<br>17<br>16<br>17<br>16<br>17<br>16<br>17<br>16<br>17<br>16<br>17<br>16<br>17<br>16<br>17<br>16<br>17<br>16<br>17<br>17<br>17<br>17<br>17<br>17<br>17<br>17<br>17<br>17   | 28<br>13<br>7<br>4<br>3<br>4<br>6<br>10<br>30<br>36<br>53<br>70<br>36<br>53<br>70<br>33<br>33<br>46<br>53<br>70<br>72<br>33<br>33<br>46<br>53<br>71<br>44<br>144<br>144<br>183<br>88<br>8<br>8<br>8<br>77  | 36<br>17<br>10<br>8<br>7<br>5<br>5<br>3<br>4<br>6<br>5<br>5<br>5<br>5<br>5<br>7<br>5<br>7<br>4<br>0<br>5<br>2<br>5<br>7<br>4<br>7<br>7<br>0<br>19<br>2<br>9<br>2<br>9<br>2<br>9<br>2<br>7<br>9<br>19<br>2<br>7<br>10<br>0<br>10<br>10<br>10<br>10<br>10<br>10<br>10<br>10<br>10<br>10<br>10<br>1   | 5<br>U<br>2<br>2<br>5<br>3                     | 4<br>2<br>1<br>1<br>2<br>2<br>2<br>1<br>1<br>1<br>1<br>1<br>1<br>2<br>2<br>2<br>4<br>3<br>4<br>1<br>1<br>1<br>1<br>2<br>2<br>4<br>3<br>4<br>1<br>1<br>1<br>1<br>1<br>1<br>2<br>2<br>2<br>4<br>3<br>4<br>4<br>1<br>1<br>4<br>7<br>8<br>6<br>6<br>6<br>7<br>8<br>7<br>8<br>7<br>8<br>7<br>8<br>7<br>8<br>7<br>8<br>7<br>8<br>7   | PC<br>20<br>9<br>8<br>8<br>12<br>9<br>11<br>14<br>14<br>18<br>36<br>66<br>108<br>112<br>112<br>112<br>112<br>112<br>112<br>112<br>110<br>82<br>46<br>91<br>84<br>84<br>84<br>84<br>84<br>141  |                   | RNSYS<br>36<br>28<br>28<br>29<br>29<br>20<br>20<br>20<br>20<br>20<br>20<br>20<br>20<br>20<br>20  | 11<br>55<br>55<br>55<br>55<br>55<br>55<br>55<br>55<br>55<br>55<br>55<br>55<br>5                       |
| F1<br>62<br>40<br>33<br>30<br>20<br>11<br>4<br>4<br>4<br>7<br>90<br>31<br>32<br>20<br>32<br>32<br>39<br>55<br>55<br>55<br>55<br>55<br>128<br>170<br>87<br>170<br>87<br>170<br>84   | F2<br>98<br>59<br>80<br>64<br>55<br>78<br>78<br>194<br>199<br>78<br>33<br>54<br>79<br>39<br>78<br>39<br>78<br>39<br>74<br>97<br>149<br>117<br>115<br>286<br>367<br>73<br>39<br>47<br>73<br>286<br>360<br>205<br>168   |          | 53<br>33<br>22<br>20<br>16<br>31<br>33<br>33<br>33<br>33<br>33<br>33<br>24<br>44<br>24<br>46<br>42<br>44<br>83<br>32<br>24<br>44<br>83<br>21<br>42<br>83<br>21<br>20<br>42<br>20<br>42<br>20<br>20<br>20<br>20<br>20<br>20<br>20<br>20<br>20<br>2   | 23<br>15<br>4<br>5<br>4<br>4<br>3<br>4<br>4<br>7<br>9<br>11<br>17<br>20<br>34<br>4<br>17<br>22<br>32<br>32<br>32<br>51<br>22<br>30<br>51<br>28<br>41<br>101  | 53<br>46<br>30<br>26<br>9<br>9<br>10<br>23<br>30<br>39<br>39<br>39<br>30<br>39<br>39<br>39<br>31<br>82<br>75<br>75<br>75<br>75<br>118<br>111<br>121<br>284<br>402<br>233<br>31<br>52<br>233<br>152<br>233  |            | 23<br>15<br>7<br>3<br>3<br>5<br>4<br>4<br>4<br>8<br>8<br>16<br>8<br>8<br>16<br>13<br>16<br>13<br>16<br>13<br>15<br>9<br>5<br>14<br>14<br>15<br>9<br>5<br>17<br>13<br>15<br>15<br>13<br>15<br>15<br>15<br>15<br>15<br>15<br>15<br>15<br>15<br>15   | 28<br>13<br>7<br>4<br>5<br>3<br>4<br>6<br>4<br>5<br>3<br>0<br>5<br>4<br>5<br>3<br>0<br>7<br>0<br>3<br>0<br>7<br>0<br>3<br>2<br>3<br>3<br>4<br>6<br>4<br>5<br>3<br>3<br>4<br>4<br>7<br>7<br>9<br>7<br>9<br>7<br>9<br>7<br>9<br>7<br>9<br>7<br>9<br>7<br>7<br>9<br>3<br>9<br>7<br>7<br>9<br>3<br>9<br>7<br>7<br>9<br>3<br>9<br>7<br>9<br>9<br>9<br>9   | 36<br>17<br>10<br>8<br>5<br>5<br>5<br>4<br>8<br>6<br>5<br>5<br>5<br>5<br>5<br>5<br>5<br>7<br>4<br>0<br>5<br>2<br>7<br>19<br>9<br>27<br>17<br>10<br>10<br>10<br>10<br>19<br>977<br>11<br>11   | 5<br>U<br>2<br>2<br>5<br>3                     | 4<br>2<br>1<br>1<br>2<br>2<br>2<br>1<br>1<br>1<br>1<br>1<br>1<br>1<br>1<br>1<br>1<br>2<br>2<br>4<br>3<br>4<br>1<br>1<br>1<br>2<br>1<br>1<br>1<br>1<br>1<br>2<br>2<br>4<br>4<br>3<br>4<br>4<br>7<br>1<br>1<br>1<br>1<br>2<br>2<br>4<br>4<br>3<br>4<br>4<br>7<br>1<br>1<br>1<br>1<br>1<br>1<br>2<br>2<br>2<br>4<br>4<br>4<br>5<br>4<br>5<br>4<br>5<br>4<br>5<br>4<br>5<br>4<br>5<br>4<br>5<br>4  | PC<br>20<br>9<br>8<br>8<br>12<br>14<br>14<br>18<br>23<br>36<br>66<br>108<br>98<br>112<br>112<br>112<br>112<br>112<br>112<br>112<br>112<br>112<br>11   |                   | RNSYS<br>36<br>29<br>29<br>20<br>20<br>20<br>20<br>20<br>20<br>20<br>20<br>20<br>20  |   |
| F1<br>62<br>40<br>33<br>26<br>11<br>4<br>4<br>7<br>9<br>20<br>31<br>52<br>32<br>31<br>52<br>32<br>32<br>32<br>32<br>35<br>55<br>55<br>55<br>55<br>55<br>55<br>729<br>35<br>136<br>17<br>4<br>7<br>87<br>95<br>130<br>11<br>131<br>11<br>14<br>4<br>7<br>9<br>20<br>11<br>11<br>14<br>4<br>7<br>9<br>20<br>21<br>21<br>21<br>21<br>22<br>22<br>31<br>32<br>22<br>31<br>32<br>22<br>31<br>32<br>22<br>31<br>32<br>22<br>31<br>32<br>22<br>31<br>32<br>22<br>31<br>32<br>22<br>31<br>32<br>22<br>31<br>32<br>22<br>31<br>35<br>55<br>55<br>55<br>55<br>136<br>136<br>136<br>136<br>137<br>136<br>137<br>136<br>137<br>136<br>137<br>136<br>136<br>137<br>136<br>136<br>136<br>137<br>136<br>136<br>137<br>136<br>136<br>136<br>136<br>136<br>136<br>136<br>136  | F2 98 98 80 84 55 187 194 144 199 55 54 78 35 54 79 47 147 115 286 367 340 427 359 221  |          | 53<br>33<br>22<br>20<br>6<br>31<br>33<br>33<br>33<br>204<br>43<br>33<br>204<br>442<br>442<br>442<br>442<br>442<br>442<br>442  | 23<br>15<br>4<br>6<br>4<br>7<br>7<br>9<br>11<br>20<br>20<br>7<br>7<br>7<br>20<br>7<br>7<br>20<br>20<br>34<br>4<br>7<br>7<br>20<br>34<br>51<br>51<br>28<br>61<br>51<br>28<br>41<br>101<br>82<br>28<br>56  | 53<br>46<br>30<br>26<br>19<br>9<br>10<br>23<br>30<br>39<br>31<br>23<br>30<br>39<br>33<br>182<br>75<br>75<br>75<br>75<br>75<br>75<br>75<br>75<br>75<br>75<br>75<br>75<br>75   |            | 23<br>15<br>7<br>3<br>3<br>5<br>4<br>4<br>8<br>13<br>16<br>28<br>18<br>28<br>18<br>28<br>16<br>28<br>16<br>28<br>16<br>28<br>16<br>28<br>16<br>17<br>16<br>18<br>32<br>51<br>16<br>17<br>16<br>18<br>16<br>16<br>16<br>16<br>16<br>16<br>16<br>16<br>16<br>16   | 28<br>13<br>4<br>3<br>4<br>4<br>6<br>10<br>30<br>53<br>70<br>70<br>74<br>74<br>74<br>74<br>144<br>142<br>183<br>88<br>77<br>72<br>33<br>33   | 36<br>17<br>10<br>7<br>5<br>5<br>3<br>4<br>4<br>4<br>4<br>25<br>57<br>7<br>40<br>52<br>27<br>17<br>40<br>52<br>27<br>17<br>40<br>52<br>27<br>17<br>10<br>10<br>10<br>97<br>10<br>10<br>7<br>7<br>7<br>7<br>7<br>7<br>7<br>7<br>7<br>7<br>7<br>7<br>7<br>7<br>7<br>7  | 5<br>5<br>7<br>9<br>4                          | 4<br>2<br>1<br>1<br>1<br>1<br>1<br>1<br>1<br>1<br>1<br>2<br>2<br>4<br>4<br>3<br>3<br>4<br>1<br>1<br>1<br>1<br>2<br>2<br>4<br>4<br>3<br>3<br>4<br>1<br>1<br>1<br>1<br>1<br>2<br>2<br>4<br>4<br>3<br>3<br>4<br>4<br>1<br>1<br>1<br>1<br>1<br>1<br>1<br>1<br>1<br>1<br>1<br>1<br>1<br>1   | PC 20 9 8 8 9 12 9 14 14 23 66 108 108 112 1133 130 110 110 82 46 91 96 44 141 233  |                   | RNSYS<br>36<br>29<br>30<br>22<br>23<br>45<br>55<br>56<br>23<br>49<br>56<br>57<br>78<br>10<br>158<br>56<br>22<br>23<br>49<br>57<br>78<br>10<br>158<br>52<br>52<br>52<br>52<br>52<br>52<br>52<br>52<br>52<br>52  |   |
| F1<br>62<br>40<br>33<br>26<br>11<br>4<br>4<br>7<br>9<br>20<br>31<br>52<br>32<br>32<br>32<br>32<br>32<br>32<br>32<br>32<br>32<br>3  | F2 98 64 55 157 194 144 199 98 33 54 78 33 54 78 34 79 47 145 367 340 427 359 221 205 168 154 195 278   |          | 53<br>33<br>24<br>26<br>51<br>11<br>15<br>16<br>11<br>15<br>16<br>17<br>13<br>16<br>17<br>13<br>17<br>13<br>16<br>17<br>17<br>13<br>16<br>17<br>17<br>17<br>17<br>17<br>17<br>17<br>17<br>17<br>17  | 23<br>15<br>10<br>5<br>4<br>4<br>4<br>4<br>3<br>4<br>4<br>7<br>9<br>11<br>20<br>34<br>4<br>7<br>20<br>32<br>32<br>32<br>32<br>32<br>30<br>51<br>51<br>51<br>51<br>51<br>81<br>28<br>41<br>101<br>82<br>28<br>81<br>101<br>28<br>81<br>28<br>10<br>28<br>10<br>28<br>10<br>28<br>10<br>28<br>10<br>28<br>10<br>20<br>20<br>20<br>20<br>20<br>20<br>20<br>20<br>20<br>20<br>20<br>20<br>20 | 53<br>46<br>30<br>26<br>19<br>9<br>9<br>10<br>23<br>30<br>93<br>30<br>93<br>30<br>93<br>30<br>93<br>30<br>93<br>30<br>93<br>30<br>93<br>30<br>93<br>30<br>93<br>30<br>93<br>30<br>93<br>30<br>93<br>30<br>93<br>30<br>93<br>30<br>93<br>30<br>93<br>30<br>93<br>30<br>95<br>19<br>9<br>9<br>10<br>20<br>20<br>20<br>20<br>20<br>20<br>20<br>20<br>20<br>20<br>20<br>20<br>20   |            | 23<br>15<br>7<br>3<br>3<br>5<br>4<br>4<br>4<br>18<br>13<br>16<br>28<br>113<br>16<br>28<br>13<br>16<br>28<br>13<br>16<br>28<br>13<br>15<br>13<br>16<br>13<br>13<br>16<br>13<br>13<br>15<br>13<br>15<br>13<br>15<br>13<br>15<br>13<br>15<br>13<br>15<br>13<br>15<br>13<br>15<br>13<br>15<br>13<br>15<br>13<br>15<br>13<br>15<br>13<br>15<br>13<br>15<br>13<br>15<br>13<br>15<br>13<br>15<br>13<br>15<br>13<br>15<br>13<br>15<br>15<br>15<br>15<br>15<br>15<br>15<br>15<br>15<br>15  | 28<br>13<br>4<br>3<br>4<br>4<br>6<br>10<br>30<br>53<br>7<br>10<br>30<br>6<br>53<br>7<br>7<br>36<br>53<br>7<br>7<br>4<br>53<br>7<br>4<br>5<br>36<br>7<br>4<br>5<br>37<br>8<br>8<br>8<br>7<br>7<br>9<br>6<br>2<br>33<br>8<br>8<br>8<br>8<br>8<br>8<br>8<br>9<br>6  | 36<br>17<br>10<br>5<br>3<br>4<br>6<br>5<br>5<br>5<br>4<br>0<br>5<br>7<br>4<br>0<br>5<br>7<br>4<br>0<br>5<br>7<br>4<br>0<br>17<br>7<br>19<br>27<br>4<br>7<br>10<br>10<br>10<br>10<br>10<br>10<br>10<br>10<br>10<br>10<br>10<br>10<br>10   | 5<br>5<br>9<br>9<br>4                          | 4<br>2<br>1<br>1<br>1<br>2<br>2<br>1<br>1<br>1<br>1<br>1<br>1<br>1<br>1<br>1<br>2<br>2<br>4<br>3<br>3<br>4<br>1<br>1<br>1<br>1<br>2<br>2<br>4<br>4<br>3<br>3<br>4<br>1<br>1<br>1<br>1<br>2<br>2<br>4<br>4<br>3<br>3<br>4<br>4<br>1<br>1<br>1<br>2<br>2<br>1<br>1<br>1<br>1<br>1<br>1<br>1<br>1<br>1<br>1<br>1<br>1<br>1  | PC<br>20<br>9<br>8<br>8<br>8<br>9<br>12<br>9<br>9<br>14<br>14<br>13<br>36<br>66<br>8<br>9<br>8<br>112<br>13<br>13<br>130<br>112<br>113<br>112<br>112<br>133<br>130<br>112<br>136<br>66<br>8<br>9<br>8<br>9<br>112<br>9<br>9<br>12<br>9<br>9<br>8<br>8<br>8<br>12<br>9<br>9<br>8<br>8<br>8<br>12<br>9<br>9<br>8<br>8<br>8<br>9<br>9<br>12<br>9<br>9<br>8<br>8<br>8<br>12<br>9<br>9<br>8<br>8<br>8<br>12<br>9<br>9<br>8<br>8<br>8<br>12<br>9<br>9<br>8<br>8<br>8<br>12<br>9<br>9<br>12<br>9<br>9<br>8<br>12<br>9<br>9<br>12<br>9<br>9<br>12<br>12<br>9<br>9<br>14<br>14<br>15<br>10<br>10<br>10<br>10<br>10<br>10<br>10<br>10<br>10<br>10<br>10<br>10<br>10   |                   | RNSYS<br>36<br>29<br>29<br>20<br>20<br>20<br>20<br>20<br>20<br>20<br>20<br>20<br>20  |   |
| F1<br>62<br>40<br>33<br>30<br>20<br>21<br>4<br>4<br>4<br>4<br>7<br>20<br>31<br>20<br>32<br>20<br>31<br>52<br>55<br>55<br>55<br>55<br>55<br>170<br>87<br>170<br>87<br>170<br>87<br>134<br>134   | F2 98 64 55 157 194 144 199 98 33 54 78 33 54 78 34 79 47 115 286 367 340 427 359 221 205 168 154 195 278   |          | 53<br>33<br>24<br>26<br>51<br>11<br>15<br>16<br>11<br>15<br>16<br>17<br>13<br>16<br>17<br>13<br>17<br>13<br>16<br>17<br>17<br>13<br>16<br>17<br>17<br>17<br>17<br>17<br>17<br>17<br>17<br>17<br>17  | 23<br>15<br>10<br>5<br>4<br>4<br>3<br>4<br>7<br>7<br>20<br>34<br>11<br>20<br>34<br>11<br>22<br>32<br>32<br>32<br>34<br>51<br>51<br>51<br>51<br>51<br>28<br>24<br>11<br>10<br>11<br>82<br>56  | 63<br>46<br>26<br>19<br>19<br>10<br>23<br>30<br>30<br>30<br>30<br>30<br>30<br>30<br>31<br>23<br>30<br>30<br>30<br>30<br>30<br>30<br>30<br>30<br>30<br>30<br>30<br>30<br>30   |            | 23<br>15<br>7<br>3<br>5<br>4<br>4<br>8<br>15<br>16<br>28<br>8<br>18<br>18<br>28<br>28<br>28<br>28<br>28<br>28<br>28<br>28<br>28<br>2  | 28<br>13<br>14<br>3<br>4<br>4<br>6<br>5<br>310<br>336<br>53<br>33<br>33<br>33<br>33<br>33<br>33<br>33<br>33<br>34<br>5<br>33<br>22<br>33<br>33<br>45<br>77<br>9<br>6<br>23<br>33<br>34<br>5<br>32<br>33<br>33<br>33<br>45<br>77<br>44<br>4<br>4<br>4<br>4<br>4<br>5<br>5<br>32<br>33<br>33<br>4<br>4<br>4<br>4<br>4<br>5<br>5<br>3<br>6<br>5<br>3<br>7<br>4<br>4<br>4<br>5<br>5<br>3<br>7<br>4<br>4<br>4<br>5<br>5<br>3<br>7<br>4<br>4<br>5<br>5<br>3<br>7<br>4<br>4<br>5<br>5<br>3<br>7<br>4<br>5<br>3<br>7<br>7<br>4<br>5<br>3<br>7<br>7<br>7<br>7<br>7<br>7<br>7<br>7<br>7<br>7<br>7<br>7<br>7<br>7<br>7<br>7<br>7<br>7   | 36<br>17<br>10<br>8<br>5<br>5<br>3<br>3<br>4<br>8<br>6<br>5<br>5<br>5<br>5<br>5<br>5<br>7<br>4<br>0<br>5<br>2<br>5<br>7<br>5<br>7<br>19<br>9<br>27<br>17<br>10<br>10<br>10<br>10<br>10<br>19<br>7<br>7<br>8<br>8<br>5<br>5<br>7<br>5<br>7<br>7<br>7<br>7<br>7<br>7<br>7<br>7<br>7<br>7<br>7<br>7   | 5<br>5<br>5<br>5<br>9<br>9<br>4<br>4           | 4<br>2<br>1<br>1<br>1<br>2<br>2<br>1<br>1<br>1<br>1<br>1<br>1<br>1<br>2<br>2<br>4<br>4<br>3<br>4<br>1<br>1<br>1<br>1<br>2<br>2<br>4<br>4<br>3<br>4<br>4<br>1<br>1<br>2<br>2<br>4<br>4<br>3<br>4<br>4<br>1<br>1<br>2<br>2<br>4<br>4<br>3<br>4<br>4<br>1<br>1<br>2<br>2<br>4<br>5<br>3<br>4<br>4<br>1<br>1<br>1<br>2<br>2<br>2<br>4<br>5<br>5<br>5<br>5<br>5<br>5<br>5<br>5<br>5<br>5<br>5<br>5<br>5<br>5<br>5<br>5  | PC<br>20<br>9<br>8<br>8<br>8<br>12<br>9<br>9<br>112<br>14<br>14<br>14<br>13<br>36<br>66<br>60<br>108<br>98<br>98<br>98<br>98<br>130<br>112<br>133<br>130<br>112<br>133<br>130<br>112<br>98<br>98<br>98<br>98<br>98<br>98<br>98<br>98<br>98<br>98<br>99<br>98<br>99<br>98<br>99<br>98<br>99<br>99  |                   | RNSYS<br>36<br>29<br>29<br>20<br>20<br>20<br>20<br>20<br>20<br>20<br>20<br>20<br>20  |   |
| F1<br>62<br>40<br>33<br>26<br>11<br>4<br>4<br>7<br>20<br>11<br>4<br>4<br>7<br>20<br>31<br>52<br>29<br>31<br>55<br>60<br>95<br>60<br>95<br>129<br>136<br>172<br>172<br>172<br>172<br>172<br>172<br>173<br>171<br>171<br>171<br>172<br>172<br>173<br>171<br>171<br>171<br>171<br>172<br>174<br>171<br>171<br>171<br>171<br>171<br>171<br>171   | F2<br>98<br>59<br>80<br>64<br>55<br>78<br>194<br>199<br>159<br>78<br>33<br>54<br>79<br>39<br>47<br>149<br>9<br>8<br>47<br>78<br>39<br>47<br>149<br>9<br>24<br>24<br>25<br>286<br>367<br>367<br>367<br>367<br>17<br>44<br>17<br>286<br>367<br>279<br>221<br>447<br>17<br>205<br>2168<br>164<br>17<br>17<br>17<br>17<br>17<br>17<br>17<br>17<br>17<br>17<br>17<br>17<br>17  |          | 53<br>53<br>52<br>50<br>50<br>51<br>51<br>51<br>51<br>51<br>52<br>52<br>52<br>52<br>52<br>52<br>52<br>52<br>52<br>52  | 23<br>15<br>10<br>5<br>4<br>4<br>3<br>4<br>4<br>7<br>7<br>7<br>20<br>34<br>34<br>4<br>7<br>7<br>20<br>34<br>34<br>31<br>17<br>22<br>32<br>39<br>30<br>51<br>51<br>51<br>28<br>29<br>30<br>51<br>124<br>10<br>11<br>10<br>5<br>5<br>6<br>11<br>10<br>5<br>5<br>5<br>5<br>5<br>5<br>5<br>5<br>5<br>5<br>5<br>5<br>5<br>5<br>5<br>5<br>5  | 63<br>46<br>30<br>19<br>19<br>10<br>23<br>30<br>30<br>30<br>30<br>30<br>31<br>23<br>30<br>31<br>23<br>75<br>75<br>118<br>40<br>23<br>31<br>40<br>23<br>31<br>12<br>23<br>35<br>75<br>21<br>5<br>111<br>28<br>4<br>30<br>8<br>30<br>10<br>23<br>30<br>39<br>93<br>30<br>93<br>30<br>93<br>30<br>93<br>30<br>93<br>30<br>93<br>30<br>93<br>30<br>93<br>30<br>93<br>30<br>93<br>30<br>93<br>30<br>93<br>30<br>93<br>30<br>93<br>30<br>93<br>30<br>93<br>30<br>93<br>30<br>93<br>30<br>93<br>30<br>93<br>30<br>93<br>30<br>93<br>30<br>93<br>30<br>93<br>30<br>93<br>30<br>93<br>30<br>93<br>30<br>93<br>30<br>93<br>30<br>93<br>30<br>93<br>30<br>93<br>30<br>93<br>30<br>93<br>30<br>93<br>30<br>93<br>30<br>93<br>30<br>93<br>30<br>93<br>30<br>93<br>30<br>93<br>30<br>93<br>30<br>93<br>30<br>93<br>30<br>93<br>30<br>93<br>30<br>93<br>30<br>93<br>30<br>93<br>30<br>93<br>30<br>93<br>30<br>93<br>30<br>93<br>30<br>93<br>30<br>93<br>30<br>93<br>30<br>93<br>30<br>93<br>30<br>93<br>30<br>93<br>30<br>93<br>30<br>93<br>30<br>93<br>30<br>93<br>30<br>93<br>30<br>93<br>30<br>93<br>30<br>93<br>30<br>93<br>30<br>93<br>30<br>93<br>30<br>93<br>30<br>93<br>30<br>93<br>30<br>93<br>30<br>93<br>30<br>93<br>30<br>93<br>30<br>93<br>30<br>93<br>30<br>93<br>30<br>93<br>30<br>93<br>30<br>93<br>30<br>93<br>30<br>93<br>30<br>93<br>30<br>93<br>30<br>93<br>30<br>93<br>30<br>93<br>30<br>93<br>30<br>93<br>30<br>93<br>30<br>93<br>30<br>93<br>30<br>93<br>30<br>93<br>30<br>93<br>30<br>93<br>30<br>93<br>30<br>93<br>30<br>93<br>30<br>93<br>30<br>93<br>30<br>93<br>30<br>84<br>40<br>22<br>31<br>5<br>5<br>2<br>5<br>115<br>2<br>15<br>2<br>15<br>15<br>15<br>15<br>15<br>15<br>15<br>15<br>15<br>15<br>15<br>15<br>15   |            | 23<br>15<br>7<br>3<br>5<br>4<br>4<br>8<br>16<br>28<br>8<br>18<br>28<br>28<br>28<br>28<br>28<br>28<br>28<br>28<br>28<br>2  | 28<br>13<br>4<br>4<br>5<br>34<br>4<br>6<br>5<br>34<br>5<br>33<br>33<br>33<br>33<br>33<br>46<br>53<br>77<br>140<br>128<br>33<br>345<br>77<br>140<br>128<br>33<br>88<br>77<br>53<br>33<br>88<br>77<br>53<br>33<br>88<br>77<br>53<br>33<br>88<br>77<br>53<br>53<br>54<br>53<br>74<br>53<br>54<br>53<br>74<br>53<br>54<br>54<br>54<br>55<br>54<br>55<br>54<br>55<br>55<br>56<br>55<br>56<br>56<br>56<br>56<br>57<br>57<br>57<br>57<br>57<br>57<br>57<br>57<br>57<br>57<br>57<br>57<br>57   | 36<br>17<br>17<br>17<br>17<br>17<br>17<br>17<br>17<br>17<br>17   | 5<br>5<br>5<br>5<br>5<br>9<br>4<br>4           | 4<br>2<br>2<br>1<br>1<br>1<br>1<br>1<br>1<br>1<br>1<br>1<br>1<br>1<br>1<br>1<br>1<br>2<br>2<br>4<br>4<br>3<br>4<br>4<br>1<br>1<br>1<br>1<br>1<br>2<br>2<br>4<br>4<br>3<br>4<br>4<br>1<br>1<br>1<br>1<br>2<br>2<br>4<br>4<br>3<br>4<br>4<br>1<br>1<br>1<br>1<br>2<br>2<br>4<br>4<br>3<br>4<br>4<br>1<br>1<br>1<br>1<br>1<br>1<br>1<br>1<br>1<br>1<br>1<br>1<br>1<br>1<br>1  | PC<br>20<br>9<br>8<br>8<br>8<br>9<br>12<br>9<br>9<br>112<br>13<br>14<br>14<br>14<br>14<br>18<br>23<br>36<br>66<br>6108<br>98<br>98<br>108<br>98<br>91<br>130<br>110<br>110<br>112<br>98<br>98<br>98<br>98<br>98<br>98<br>98<br>98<br>98<br>98<br>99<br>98<br>98   |                   | RNSYS<br>36<br>29<br>29<br>20<br>20<br>20<br>20<br>20<br>20<br>20<br>20<br>20<br>20  | 115776655555555555555555555555555555555   |
| F1<br>62<br>40<br>33<br>30<br>26<br>11<br>4<br>4<br>7<br>9<br>20<br>31<br>52<br>32<br>32<br>32<br>32<br>32<br>32<br>32<br>32<br>32<br>3  | F2 98 59 84 55 187 194 144 199 159 78 33 54 74 79 35 54 74 79 340 427 350 221 205 168 154 195 224 195   |          | 53<br>33<br>34<br>35<br>36<br>37<br>37<br>37<br>37<br>37<br>37<br>37<br>37<br>37<br>37  | 23<br>15<br>10<br>5<br>4<br>4<br>4<br>4<br>3<br>4<br>4<br>7<br>9<br>9<br>11<br>20<br>34<br>34<br>32<br>32<br>32<br>32<br>32<br>32<br>32<br>32<br>32<br>32<br>32<br>32<br>32  | 53<br>46<br>30<br>26<br>19<br>9<br>9<br>10<br>23<br>30<br>93<br>30<br>93<br>30<br>93<br>30<br>93<br>30<br>93<br>30<br>93<br>30<br>93<br>30<br>93<br>30<br>93<br>30<br>93<br>30<br>93<br>30<br>93<br>30<br>93<br>30<br>93<br>30<br>93<br>30<br>93<br>30<br>93<br>30<br>93<br>30<br>93<br>30<br>93<br>30<br>93<br>30<br>93<br>30<br>93<br>30<br>93<br>30<br>93<br>30<br>93<br>30<br>93<br>30<br>93<br>30<br>93<br>30<br>93<br>30<br>93<br>30<br>93<br>30<br>93<br>30<br>93<br>30<br>93<br>30<br>93<br>30<br>93<br>30<br>93<br>30<br>93<br>30<br>93<br>30<br>93<br>30<br>93<br>30<br>93<br>30<br>93<br>30<br>93<br>30<br>93<br>30<br>93<br>30<br>93<br>30<br>93<br>30<br>93<br>30<br>93<br>30<br>93<br>30<br>93<br>30<br>93<br>30<br>93<br>30<br>93<br>30<br>93<br>30<br>93<br>30<br>93<br>30<br>93<br>30<br>93<br>30<br>93<br>30<br>93<br>30<br>93<br>30<br>93<br>30<br>93<br>30<br>93<br>30<br>93<br>30<br>93<br>30<br>93<br>30<br>93<br>30<br>93<br>30<br>93<br>30<br>93<br>30<br>93<br>30<br>93<br>30<br>93<br>30<br>93<br>30<br>93<br>30<br>93<br>30<br>93<br>10<br>2<br>284<br>402<br>2<br>30<br>93<br>30<br>93<br>30<br>93<br>30<br>93<br>30<br>93<br>30<br>93<br>30<br>93<br>30<br>93<br>30<br>93<br>30<br>93<br>30<br>93<br>30<br>93<br>30<br>93<br>30<br>93<br>30<br>93<br>30<br>93<br>30<br>93<br>30<br>93<br>30<br>93<br>30<br>93<br>30<br>93<br>30<br>93<br>30<br>93<br>30<br>93<br>30<br>93<br>30<br>93<br>30<br>93<br>30<br>93<br>30<br>93<br>30<br>93<br>30<br>93<br>30<br>93<br>30<br>93<br>30<br>93<br>30<br>93<br>30<br>93<br>30<br>93<br>30<br>93<br>30<br>93<br>30<br>93<br>30<br>93<br>30<br>93<br>30<br>93<br>30<br>93<br>30<br>93<br>30<br>93<br>30<br>93<br>30<br>93<br>30<br>93<br>30<br>93<br>30<br>93<br>30<br>93<br>30<br>93<br>30<br>93<br>30<br>93<br>30<br>93<br>10<br>10<br>10<br>10<br>10<br>10<br>10<br>10<br>10<br>10<br>10<br>10<br>10   |            | 23<br>15<br>7<br>3<br>5<br>5<br>4<br>4<br>8<br>15<br>16<br>28<br>16<br>28<br>16<br>28<br>28<br>16<br>28<br>32<br>51<br>16<br>18<br>32<br>51<br>18<br>32<br>51<br>18<br>32<br>51<br>18<br>18<br>16<br>18<br>16<br>18<br>16<br>18<br>16<br>18<br>16<br>18<br>16<br>18<br>16<br>18<br>16<br>18<br>16<br>18<br>16<br>18<br>16<br>18<br>16<br>18<br>16<br>18<br>16<br>18<br>16<br>18<br>17<br>16<br>18<br>16<br>18<br>17<br>16<br>18<br>17<br>16<br>18<br>17<br>16<br>18<br>17<br>16<br>18<br>17<br>16<br>18<br>17<br>16<br>18<br>17<br>16<br>17<br>16<br>18<br>17<br>16<br>17<br>16<br>17<br>16<br>17<br>18<br>17<br>16<br>17<br>17<br>16<br>17<br>17<br>16<br>17<br>17<br>16<br>17<br>17<br>16<br>17<br>17<br>16<br>17<br>17<br>17<br>17<br>16<br>17<br>17<br>17<br>17<br>17<br>17<br>17<br>17<br>17<br>17 | 28<br>13<br>7<br>4<br>3<br>4<br>4<br>5<br>3<br>10<br>30<br>6<br>4<br>5<br>3<br>3<br>6<br>4<br>5<br>3<br>3<br>6<br>7<br>7<br>9<br>14<br>4<br>144<br>128<br>188<br>8<br>8<br>7<br>7<br>7<br>2<br>3<br>3<br>8<br>8<br>8<br>7<br>7<br>4<br>5<br>3<br>3<br>4<br>8<br>8<br>8<br>7<br>7<br>8<br>7<br>8<br>8<br>8<br>8<br>7<br>8<br>7<br>8<br>8<br>8<br>8<br>8   | 36<br>17<br>10<br>5<br>5<br>3<br>4<br>6<br>5<br>5<br>5<br>4<br>0<br>5<br>2<br>5<br>5<br>5<br>4<br>0<br>5<br>2<br>5<br>5<br>7<br>4<br>0<br>5<br>2<br>5<br>7<br>4<br>0<br>5<br>2<br>5<br>7<br>4<br>0<br>5<br>2<br>5<br>7<br>4<br>0<br>5<br>2<br>5<br>5<br>7<br>4<br>6<br>5<br>7<br>10<br>10<br>7<br>10<br>10<br>10<br>10<br>10<br>10<br>10<br>10<br>10<br>10<br>10<br>10<br>10   | 5<br>5<br>9<br>9<br>4                          | 4<br>2<br>1<br>1<br>1<br>1<br>1<br>1<br>1<br>1<br>1<br>1<br>1<br>1<br>2<br>2<br>4<br>4<br>3<br>4<br>4<br>1<br>1<br>1<br>1<br>2<br>2<br>4<br>4<br>3<br>4<br>4<br>1<br>1<br>1<br>1<br>2<br>2<br>4<br>4<br>3<br>4<br>4<br>1<br>1<br>1<br>1<br>2<br>2<br>4<br>4<br>4<br>3<br>3<br>4<br>4<br>4<br>5<br>7<br>1<br>1<br>1<br>1<br>1<br>2<br>2<br>2<br>4<br>4<br>3<br>3<br>4<br>4<br>4<br>5<br>1<br>1<br>1<br>1<br>1<br>2<br>2<br>2<br>4<br>4<br>4<br>5<br>2<br>1<br>1<br>1<br>1<br>1<br>1<br>1<br>1<br>1<br>1<br>2<br>2<br>2<br>4<br>4<br>4<br>5<br>2<br>1<br>1<br>1<br>1<br>1<br>1<br>1<br>1<br>1<br>1<br>1<br>2<br>2<br>4<br>4<br>4<br>5<br>2<br>1<br>1<br>1<br>1<br>1<br>1<br>1<br>1<br>1<br>1<br>1<br>1<br>1<br>1<br>1<br>1<br>1<br>1   | PC 20 9 8 8 9 12 9 9 14 14 23 9 10 14 14 23 6 6 0 8 9 8 112 133 131 10 110 110 110 110 12 233 242 2 133 242 242 242 242 242 242 242 242 242 2   |                   | RNSYS<br>36<br>29<br>29<br>29<br>20<br>20<br>20<br>20<br>20<br>20<br>20<br>20<br>20<br>20  | 1<br>5<br>5<br>5<br>5<br>5<br>5<br>5<br>5<br>5<br>5<br>5<br>5<br>5<br>5<br>5<br>5<br>5<br>5<br>5      |
| F1<br>62<br>40<br>33<br>26<br>11<br>4<br>4<br>7<br>20<br>31<br>52<br>31<br>52<br>32<br>39<br>39<br>39<br>39<br>39<br>39<br>39<br>39<br>39<br>39<br>39<br>39<br>39  | F2 98 59 80 64 55 187 194 144 199 159 78 33 54 74 79 39 9 9 9 9 9 9 9 9 9 9 9 9 9 9 9 9 9   |          | 53<br>33<br>33<br>34<br>35<br>35<br>36<br>37<br>34<br>47<br>33<br>47<br>33<br>33<br>33<br>33<br>44<br>45<br>33<br>33<br>33<br>44<br>45<br>33<br>33<br>33<br>20<br>44<br>45<br>33<br>33<br>33<br>20<br>44<br>45<br>33<br>33<br>33<br>20<br>44<br>45<br>33<br>33<br>20<br>44<br>45<br>20<br>42<br>42<br>20<br>20<br>44<br>45<br>20<br>42<br>42<br>42<br>20<br>20<br>44<br>45<br>20<br>42<br>42<br>20<br>20<br>44<br>45<br>20<br>42<br>45<br>20<br>42<br>45<br>20<br>42<br>45<br>20<br>42<br>45<br>20<br>42<br>45<br>20<br>42<br>45<br>20<br>42<br>45<br>20<br>42<br>45<br>20<br>42<br>45<br>20<br>42<br>45<br>20<br>42<br>45<br>20<br>42<br>45<br>20<br>42<br>45<br>20<br>42<br>45<br>20<br>42<br>45<br>20<br>42<br>45<br>20<br>42<br>45<br>20<br>42<br>45<br>20<br>42<br>45<br>20<br>42<br>45<br>20<br>42<br>20<br>42<br>20<br>42<br>45<br>20<br>42<br>20<br>20<br>20<br>42<br>42<br>20<br>20<br>20<br>20<br>20<br>20<br>20<br>20<br>20<br>2 | 23<br>15<br>10<br>5<br>4<br>4<br>5<br>4<br>4<br>4<br>7<br>9<br>11<br>12<br>20<br>34<br>34<br>4<br>7<br>20<br>34<br>34<br>34<br>51<br>51<br>51<br>51<br>28<br>30<br>51<br>51<br>28<br>28<br>81<br>41<br>10<br>55<br>81<br>10<br>55<br>81<br>10<br>57<br>81<br>10<br>57<br>81<br>81<br>81<br>81<br>81<br>81<br>81<br>81<br>81<br>81<br>81<br>81<br>81                                      | 53<br>46<br>30<br>26<br>19<br>9<br>9<br>10<br>23<br>30<br>93<br>30<br>93<br>30<br>93<br>30<br>93<br>30<br>93<br>30<br>93<br>30<br>93<br>30<br>93<br>30<br>93<br>30<br>93<br>30<br>93<br>30<br>93<br>30<br>93<br>30<br>93<br>30<br>93<br>30<br>93<br>30<br>93<br>30<br>93<br>30<br>93<br>30<br>93<br>30<br>93<br>30<br>93<br>30<br>93<br>30<br>93<br>30<br>93<br>30<br>93<br>30<br>93<br>30<br>93<br>30<br>93<br>30<br>93<br>30<br>93<br>30<br>93<br>30<br>93<br>30<br>93<br>30<br>93<br>30<br>93<br>30<br>93<br>30<br>93<br>30<br>93<br>30<br>93<br>30<br>93<br>30<br>93<br>30<br>93<br>30<br>93<br>30<br>93<br>30<br>93<br>30<br>93<br>30<br>93<br>30<br>93<br>30<br>93<br>30<br>93<br>30<br>93<br>30<br>93<br>30<br>93<br>30<br>93<br>30<br>93<br>30<br>93<br>30<br>93<br>30<br>93<br>30<br>93<br>30<br>93<br>30<br>93<br>30<br>93<br>30<br>93<br>30<br>93<br>30<br>93<br>30<br>93<br>30<br>93<br>30<br>93<br>30<br>93<br>30<br>93<br>30<br>93<br>30<br>93<br>30<br>93<br>30<br>93<br>30<br>93<br>30<br>93<br>30<br>93<br>30<br>93<br>30<br>93<br>30<br>93<br>30<br>93<br>30<br>93<br>30<br>93<br>30<br>93<br>30<br>93<br>30<br>93<br>30<br>93<br>30<br>93<br>30<br>93<br>30<br>93<br>30<br>93<br>30<br>93<br>30<br>93<br>30<br>93<br>30<br>93<br>30<br>93<br>30<br>93<br>30<br>93<br>30<br>93<br>30<br>93<br>30<br>93<br>30<br>93<br>30<br>93<br>30<br>93<br>30<br>93<br>30<br>93<br>30<br>93<br>30<br>93<br>30<br>93<br>30<br>93<br>30<br>93<br>30<br>93<br>30<br>93<br>30<br>93<br>30<br>93<br>30<br>93<br>30<br>93<br>30<br>93<br>30<br>93<br>30<br>93<br>30<br>93<br>30<br>93<br>30<br>93<br>30<br>93<br>30<br>93<br>30<br>93<br>30<br>93<br>30<br>93<br>30<br>93<br>30<br>93<br>30<br>93<br>30<br>93<br>30<br>93<br>30<br>93<br>30<br>93<br>30<br>93<br>30<br>93<br>30<br>93<br>30<br>93<br>30<br>93<br>30<br>93<br>30<br>93<br>30<br>93<br>30<br>93<br>30<br>93<br>30<br>93<br>30<br>93<br>30<br>93<br>30<br>93<br>30<br>93<br>30<br>9<br>30<br>9<br>10<br>10<br>10<br>10<br>10<br>10<br>10<br>10<br>10<br>10<br>10<br>10<br>10 |            | 23<br>15<br>7<br>3<br>3<br>5<br>4<br>4<br>8<br>15<br>16<br>28<br>16<br>28<br>16<br>28<br>16<br>28<br>16<br>17<br>16<br>18<br>32<br>51<br>18<br>32<br>51<br>18<br>32<br>51<br>18<br>32<br>51<br>18<br>18<br>10<br>18<br>13<br>16<br>18<br>16<br>18<br>16<br>18<br>17<br>16<br>18<br>16<br>18<br>17<br>16<br>18<br>16<br>18<br>17<br>16<br>18<br>17<br>16<br>18<br>17<br>16<br>18<br>17<br>16<br>18<br>17<br>16<br>18<br>17<br>16<br>18<br>17<br>16<br>17<br>16<br>17<br>16<br>17<br>16<br>17<br>16<br>17<br>16<br>17<br>16<br>17<br>16<br>17<br>16<br>17<br>16<br>17<br>16<br>17<br>16<br>17<br>17<br>16<br>17<br>17<br>16<br>17<br>17<br>16<br>17<br>17<br>16<br>17<br>17<br>17<br>16<br>17<br>17<br>17<br>16<br>17<br>17<br>17<br>16<br>17<br>17<br>17<br>17<br>17<br>17<br>17<br>17<br>17<br>17       | 28<br>13<br>7<br>4<br>3<br>4<br>4<br>5<br>3<br>10<br>30<br>6<br>5<br>3<br>4<br>5<br>5<br>3<br>7<br>7<br>9<br>14<br>4<br>5<br>3<br>3<br>4<br>5<br>3<br>4<br>5<br>7<br>7<br>9<br>144<br>128<br>3<br>8<br>8<br>7<br>7<br>6<br>2<br>45<br>144<br>144<br>144<br>144<br>144<br>144<br>144<br>144<br>144  | 36<br>17<br>10<br>5<br>3<br>3<br>4<br>5<br>5<br>5<br>3<br>4<br>6<br>5<br>5<br>5<br>4<br>0<br>5<br>2<br>5<br>5<br>5<br>4<br>0<br>5<br>2<br>5<br>7<br>4<br>0<br>5<br>2<br>5<br>7<br>4<br>0<br>5<br>2<br>5<br>7<br>4<br>0<br>5<br>2<br>5<br>5<br>7<br>4<br>0<br>5<br>2<br>5<br>5<br>7<br>4<br>1<br>4<br>5<br>5<br>5<br>7<br>4<br>10<br>10<br>7<br>10<br>10<br>7<br>5<br>5<br>5<br>5<br>5<br>5<br>5<br>5<br>5<br>5<br>5<br>5<br>5<br>5<br>5<br>5<br>5<br>5   | 5<br>U<br>2<br>5<br>5<br>9<br>8<br>4           | 4<br>2<br>1<br>1<br>1<br>1<br>1<br>1<br>1<br>1<br>1<br>1<br>1<br>1<br>1  | PC 20 9 8 8 9 12 9 9 14 14 23 9 10 14 14 23 10 10 11 10 110 110 110 110 110 12 46 45 133 110 110 12 233 242 2 133 242 246 2133 242 246 24 141 276 2133 242 246 24 24 24 24 24 24 24 24 24 24 24 24 24   |                   | RNSYS<br>36<br>29<br>29<br>29<br>20<br>20<br>20<br>20<br>20<br>20<br>20<br>20<br>20<br>20  |   |
| F1<br>62<br>40<br>33<br>26<br>11<br>4<br>4<br>7<br>20<br>31<br>52<br>55<br>60<br>95<br>55<br>60<br>95<br>136<br>87<br>129<br>136<br>1729<br>137<br>87<br>170<br>87<br>170<br>87<br>172<br>84<br>70<br>112<br>84<br>134<br>152<br>85<br>59<br>44  | F2<br>98<br>59<br>80<br>64<br>55<br>78<br>78<br>194<br>199<br>78<br>33<br>54<br>79<br>33<br>54<br>79<br>39<br>78<br>47<br>79<br>39<br>78<br>47<br>79<br>39<br>74<br>99<br>117<br>115<br>286<br>367<br>74<br>92<br>221<br>117<br>205<br>216<br>8<br>154<br>195<br>224<br>47<br>8<br>224<br>197<br>8<br>224<br>47<br>8<br>224<br>197<br>8<br>224<br>47<br>8<br>224<br>197<br>197<br>197<br>197<br>197<br>197<br>197<br>197<br>197<br>197  |          | 53<br>53<br>53<br>54<br>55<br>56<br>57<br>57<br>57<br>57<br>57<br>57<br>57<br>57<br>57<br>57  | $\begin{array}{c} 23\\ 15\\ 10\\ 10\\ 5\\ 10\\ 10\\ 10\\ 10\\ 10\\ 10\\ 10\\ 10\\ 10\\ 10$   | 63<br>46<br>48<br>30<br>28<br>19<br>30<br>30<br>30<br>39<br>30<br>39<br>39<br>30<br>39<br>39<br>30<br>30<br>39<br>30<br>39<br>30<br>30<br>39<br>30<br>30<br>39<br>30<br>30<br>30<br>30<br>30<br>30<br>30<br>30<br>30<br>30<br>30<br>30<br>30   |            | 23<br>15<br>7<br>15<br>7<br>15<br>15<br>15<br>16<br>18<br>18<br>18<br>18<br>18<br>18<br>18<br>18<br>18<br>18  | 28<br>13<br>4<br>4<br>5<br>34<br>4<br>6<br>53<br>34<br>53<br>35<br>35<br>35<br>32<br>33<br>35<br>46<br>77<br>140<br>128<br>345<br>346<br>77<br>140<br>128<br>35<br>345<br>77<br>52<br>33<br>345<br>74<br>44<br>128<br>35<br>46<br>53<br>77<br>14<br>40<br>53<br>35<br>46<br>53<br>77<br>74<br>4<br>4<br>53<br>53<br>77<br>74<br>53<br>53<br>77<br>74<br>53<br>74<br>74<br>74<br>74<br>74<br>74<br>74<br>74<br>74<br>74<br>74<br>74<br>74   | 36<br>17<br>10<br>10<br>10<br>10<br>10<br>10<br>10<br>10<br>10<br>10   | 5<br>U<br>2<br>2<br>5<br>5<br>9<br>9<br>4<br>4 | 4<br>2<br>2<br>1<br>1<br>1<br>1<br>1<br>1<br>1<br>1<br>1<br>2<br>2<br>4<br>4<br>3<br>4<br>4<br>1<br>1<br>1<br>1<br>1<br>2<br>2<br>4<br>4<br>3<br>4<br>4<br>1<br>1<br>1<br>1<br>1<br>1<br>1<br>1<br>1<br>1<br>1<br>1<br>1   | PC 20 9 8 8 8 9 12 9 9 14 14 23 66 6 108 98 98 130 110 108 98 98 130 110 110 110 82 133 130 110 82 133 130 110 82 133 130 110 82 123 130 110 8 12 133 130 110 8 12 1 1 1 1 1 1 1 1 1 1 1 1 1 1 1 1 1  |                   | RNSYS<br>36<br>29<br>29<br>20<br>20<br>20<br>20<br>20<br>20<br>20<br>20<br>20<br>20  |   |
| F1<br>62<br>40<br>33<br>26<br>11<br>4<br>7<br>9<br>20<br>31<br>52<br>32<br>29<br>55<br>60<br>95<br>55<br>60<br>95<br>136<br>129<br>136<br>129<br>136<br>129<br>136<br>129<br>137<br>129<br>14<br>129<br>120<br>33<br>111<br>11<br>120<br>120<br>111<br>111<br>120<br>120   | F2 98 59 80 64 55 187 194 144 198 159 78 33 54 79 39 47 145 286 387 47 340 427 364 154 196 279 224 197 195 168 154 196 279 224 197 195 168 15 168 15 16 |          | 53<br>53<br>52<br>52<br>52<br>52<br>52<br>53<br>54<br>54<br>55<br>55<br>55<br>55<br>55<br>55<br>55<br>55  | $\begin{array}{c} 23\\ 15\\ 10\\ 5\\ 10\\ 10\\ 10\\ 10\\ 10\\ 10\\ 10\\ 10\\ 10\\ 10$  | 53<br>46<br>30<br>26<br>19<br>9<br>9<br>10<br>23<br>30<br>93<br>30<br>93<br>30<br>93<br>30<br>93<br>30<br>93<br>30<br>93<br>30<br>93<br>30<br>93<br>30<br>93<br>30<br>93<br>30<br>93<br>30<br>93<br>30<br>93<br>30<br>93<br>30<br>93<br>30<br>93<br>30<br>93<br>30<br>93<br>30<br>93<br>30<br>93<br>30<br>93<br>30<br>93<br>30<br>93<br>30<br>93<br>30<br>93<br>30<br>93<br>30<br>93<br>30<br>93<br>30<br>93<br>30<br>93<br>30<br>93<br>30<br>93<br>30<br>93<br>30<br>93<br>30<br>93<br>30<br>93<br>30<br>93<br>30<br>93<br>30<br>93<br>30<br>93<br>30<br>93<br>30<br>93<br>30<br>93<br>30<br>93<br>30<br>93<br>30<br>93<br>30<br>93<br>30<br>93<br>30<br>93<br>30<br>93<br>30<br>93<br>30<br>93<br>30<br>93<br>30<br>93<br>30<br>93<br>30<br>93<br>30<br>93<br>30<br>93<br>30<br>93<br>30<br>93<br>30<br>93<br>30<br>93<br>30<br>93<br>30<br>93<br>30<br>93<br>30<br>93<br>30<br>93<br>30<br>93<br>30<br>93<br>30<br>93<br>30<br>93<br>30<br>93<br>30<br>93<br>30<br>93<br>30<br>93<br>30<br>93<br>30<br>93<br>30<br>93<br>30<br>93<br>30<br>93<br>30<br>93<br>30<br>93<br>30<br>93<br>30<br>93<br>30<br>93<br>30<br>93<br>30<br>93<br>30<br>93<br>30<br>93<br>30<br>93<br>30<br>93<br>30<br>93<br>30<br>93<br>30<br>93<br>30<br>93<br>30<br>93<br>30<br>93<br>30<br>93<br>30<br>93<br>30<br>93<br>30<br>93<br>30<br>93<br>30<br>93<br>30<br>93<br>30<br>93<br>30<br>93<br>30<br>93<br>30<br>93<br>30<br>93<br>30<br>93<br>30<br>93<br>30<br>93<br>30<br>93<br>30<br>93<br>30<br>93<br>30<br>93<br>30<br>93<br>30<br>93<br>30<br>93<br>30<br>93<br>30<br>93<br>30<br>93<br>30<br>93<br>30<br>93<br>30<br>93<br>30<br>93<br>30<br>93<br>30<br>93<br>30<br>93<br>30<br>93<br>30<br>93<br>30<br>93<br>30<br>93<br>30<br>93<br>30<br>93<br>30<br>93<br>30<br>93<br>30<br>93<br>30<br>93<br>10<br>10<br>10<br>10<br>10<br>10<br>10<br>10<br>10<br>10<br>10<br>10<br>10   |            | 23<br>15<br>7<br>15<br>7<br>15<br>15<br>15<br>16<br>18<br>18<br>18<br>18<br>18<br>18<br>18<br>18<br>18<br>18  | 28<br>13<br>7<br>4<br>3<br>4<br>4<br>5<br>3<br>10<br>30<br>6<br>5<br>3<br>4<br>5<br>5<br>3<br>7<br>7<br>9<br>14<br>4<br>5<br>3<br>3<br>4<br>5<br>3<br>4<br>5<br>7<br>7<br>9<br>144<br>128<br>3<br>8<br>8<br>7<br>7<br>6<br>2<br>45<br>144<br>144<br>144<br>144<br>144<br>144<br>144<br>144<br>144  | 36<br>17<br>10<br>10<br>10<br>10<br>10<br>10<br>10<br>10<br>10<br>10   | 5<br>U<br>2<br>5<br>5<br>9<br>9<br>4           | 4<br>2<br>2<br>1<br>1<br>1<br>1<br>2<br>2<br>2<br>1<br>1<br>1<br>1<br>2<br>2<br>2<br>4<br>3<br>4<br>1<br>1<br>1<br>1<br>2<br>2<br>4<br>3<br>4<br>3<br>4<br>4<br>1<br>1<br>1<br>1<br>2<br>2<br>4<br>3<br>4<br>4<br>3<br>4<br>4<br>1<br>1<br>1<br>1<br>1<br>1<br>1<br>1<br>1<br>1<br>1<br>1<br>1   | PC 20 9 8 8 8 12 9 9 14 14 23 36 66 108 98 98 130 110 112 133 130 110 82 46 91 96 84 141 276 276 233 331 233 233 232 187 246 129 133 233 234 129 129 129 129 129 129 129 129 129 129  |                   | RNSYS<br>36<br>29<br>29<br>20<br>20<br>20<br>20<br>20<br>20<br>20<br>20<br>20<br>20  |   |
| F1<br>62<br>40<br>33<br>26<br>11<br>4<br>4<br>7<br>20<br>31<br>32<br>29<br>31<br>55<br>32<br>29<br>35<br>55<br>129<br>80<br>80<br>80<br>87<br>170<br>87<br>170<br>136<br>170<br>136<br>1728<br>176<br>176<br>176<br>176<br>176<br>176<br>176<br>176<br>176<br>176  | F2<br>98<br>59<br>80<br>64<br>55<br>187<br>1944<br>149<br>159<br>78<br>33<br>354<br>74<br>79<br>353<br>354<br>747<br>147<br>117<br>117<br>117<br>2867<br>359<br>359<br>29<br>9<br>9<br>9<br>9<br>9<br>9<br>9<br>9<br>9<br>9<br>9<br>9<br>9<br>9<br>9<br>9<br>9  |          | 53<br>33<br>33<br>34<br>35<br>35<br>47<br>33<br>47<br>47<br>47<br>48<br>47<br>47<br>44<br>48<br>44<br>44<br>44<br>44<br>44<br>44<br>44<br>44  | $\begin{array}{c} 23\\ 15\\ 10\\ 10\\ 10\\ 10\\ 10\\ 10\\ 10\\ 10\\ 10\\ 10$   | 53<br>46<br>30<br>26<br>19<br>9<br>9<br>9<br>10<br>23<br>30<br>93<br>30<br>93<br>30<br>93<br>30<br>93<br>30<br>93<br>30<br>93<br>30<br>93<br>30<br>93<br>30<br>93<br>30<br>93<br>30<br>93<br>30<br>93<br>30<br>93<br>30<br>93<br>30<br>93<br>30<br>93<br>30<br>93<br>30<br>93<br>30<br>93<br>30<br>93<br>30<br>93<br>30<br>93<br>30<br>93<br>30<br>93<br>30<br>93<br>30<br>93<br>30<br>93<br>30<br>93<br>30<br>93<br>30<br>93<br>30<br>93<br>30<br>93<br>30<br>93<br>30<br>93<br>30<br>93<br>30<br>93<br>30<br>93<br>30<br>93<br>30<br>93<br>30<br>93<br>30<br>93<br>30<br>93<br>30<br>93<br>30<br>93<br>30<br>93<br>30<br>93<br>30<br>93<br>30<br>93<br>30<br>93<br>30<br>93<br>30<br>93<br>30<br>93<br>30<br>93<br>30<br>93<br>30<br>93<br>30<br>93<br>30<br>93<br>30<br>93<br>30<br>93<br>30<br>93<br>30<br>93<br>30<br>93<br>30<br>93<br>30<br>93<br>30<br>93<br>30<br>93<br>30<br>93<br>30<br>93<br>30<br>93<br>30<br>93<br>30<br>93<br>30<br>93<br>30<br>93<br>30<br>93<br>30<br>93<br>30<br>93<br>30<br>93<br>30<br>93<br>30<br>93<br>30<br>93<br>30<br>93<br>30<br>93<br>30<br>93<br>30<br>93<br>30<br>93<br>30<br>93<br>30<br>93<br>30<br>93<br>30<br>93<br>30<br>93<br>30<br>93<br>30<br>93<br>30<br>93<br>30<br>93<br>30<br>93<br>30<br>93<br>30<br>93<br>30<br>93<br>30<br>93<br>30<br>93<br>30<br>93<br>30<br>93<br>30<br>93<br>30<br>93<br>30<br>93<br>30<br>93<br>30<br>93<br>30<br>93<br>30<br>93<br>30<br>93<br>30<br>93<br>30<br>93<br>30<br>93<br>30<br>93<br>30<br>93<br>30<br>93<br>30<br>93<br>30<br>93<br>30<br>93<br>30<br>93<br>30<br>93<br>30<br>93<br>30<br>93<br>30<br>93<br>30<br>93<br>30<br>93<br>30<br>93<br>30<br>93<br>30<br>93<br>30<br>93<br>30<br>93<br>30<br>93<br>30<br>93<br>30<br>93<br>30<br>93<br>30<br>93<br>101<br>10<br>10<br>10<br>10<br>10<br>10<br>10<br>10<br>10<br>10<br>10<br>10   |            | 23<br>15<br>7<br>3<br>3<br>5<br>4<br>4<br>18<br>13<br>5<br>4<br>4<br>18<br>13<br>16<br>18<br>28<br>16<br>18<br>28<br>16<br>18<br>32<br>5<br>16<br>18<br>32<br>5<br>16<br>18<br>32<br>5<br>16<br>18<br>32<br>5<br>16<br>18<br>16<br>18<br>16<br>18<br>16<br>18<br>16<br>18<br>16<br>18<br>16<br>18<br>16<br>18<br>16<br>18<br>16<br>18<br>16<br>18<br>16<br>18<br>16<br>18<br>16<br>17<br>16<br>18<br>16<br>17<br>16<br>18<br>16<br>17<br>16<br>17<br>16<br>17<br>16<br>18<br>17<br>16<br>17<br>16<br>17<br>16<br>17<br>16<br>17<br>16<br>17<br>16<br>17<br>16<br>17<br>16<br>17<br>17<br>16<br>17<br>17<br>16<br>17<br>17<br>16<br>17<br>17<br>16<br>17<br>17<br>16<br>17<br>17<br>17<br>16<br>17<br>17<br>16<br>17<br>17<br>17<br>17<br>16<br>17<br>17<br>17<br>17<br>17<br>17<br>17<br>17<br>17<br>17 | 28<br>13<br>4<br>4<br>4<br>5<br>34<br>4<br>6<br>53<br>53<br>7<br>10<br>30<br>6<br>53<br>53<br>7<br>7<br>10<br>30<br>6<br>53<br>53<br>7<br>7<br>14<br>14<br>128<br>33<br>34<br>53<br>7<br>7<br>9<br>144<br>128<br>33<br>8<br>8<br>8<br>7<br>7<br>7<br>9<br>144<br>10<br>36<br>6<br>35<br>7<br>2<br>33<br>34<br>4<br>53<br>53<br>7<br>2<br>33<br>34<br>7<br>4<br>53<br>53<br>7<br>7<br>9<br>7<br>9<br>7<br>9<br>7<br>9<br>7<br>9<br>7<br>9<br>7<br>9<br>7<br>9<br>7<br>9   | 36<br>37<br>17<br>10<br>3<br>3<br>3<br>3<br>3<br>4<br>5<br>5<br>5<br>5<br>5<br>3<br>4<br>5<br>5<br>5<br>5<br>5<br>5<br>5<br>5<br>5<br>5<br>5<br>5<br>5   | 5<br>U<br>2<br>5<br>5<br>9<br>9<br>4           | 4<br>2<br>1<br>1<br>1<br>1<br>2<br>2<br>4<br>1<br>1<br>1<br>1<br>1<br>2<br>2<br>4<br>4<br>1<br>1<br>1<br>2<br>2<br>4<br>4<br>4<br>1<br>1<br>1<br>2<br>2<br>4<br>4<br>4<br>1<br>1<br>1<br>2<br>2<br>4<br>4<br>4<br>1<br>1<br>1<br>2<br>2<br>4<br>4<br>4<br>4<br>1<br>1<br>1<br>2<br>2<br>4<br>4<br>4<br>4<br>1<br>1<br>1<br>2<br>2<br>4<br>4<br>4<br>4<br>1<br>1<br>1<br>2<br>2<br>4<br>4<br>4<br>1<br>1<br>1<br>2<br>2<br>4<br>4<br>4<br>1<br>1<br>1<br>2<br>2<br>4<br>4<br>4<br>1<br>1<br>1<br>2<br>2<br>4<br>4<br>4<br>1<br>1<br>1<br>2<br>2<br>4<br>4<br>4<br>1<br>1<br>1<br>2<br>2<br>4<br>4<br>4<br>1<br>1<br>1<br>2<br>2<br>4<br>4<br>4<br>1<br>1<br>1<br>2<br>2<br>4<br>4<br>4<br>1<br>1<br>2<br>2<br>4<br>4<br>1<br>1<br>2<br>2<br>4<br>4<br>1<br>2<br>1<br>4<br>1<br>2<br>1<br>4<br>1<br>2<br>1<br>4<br>1<br>2<br>1<br>4<br>1<br>2<br>1<br>4<br>1<br>2<br>1<br>4<br>1<br>2<br>2<br>4<br>4<br>1<br>2<br>1<br>2<br>1<br>2<br>1<br>2<br>1<br>2<br>1<br>2<br>1<br>2<br>1<br>2<br>1<br>2<br>1<br>2<br>1<br>2<br>1<br>2<br>1<br>2<br>1<br>2<br>1<br>2<br>1<br>2<br>1<br>2<br>1<br>2<br>1<br>2<br>1<br>2<br>1<br>2<br>1<br>2<br>1<br>2<br>1<br>2<br>1<br>2<br>1<br>2<br>1<br>2<br>1<br>2<br>1<br>2<br>1<br>2<br>1<br>2<br>1<br>2<br>1<br>2<br>1<br>2<br>1<br>2<br>1<br>2<br>1<br>2<br>1<br>2<br>1<br>2<br>1<br>2<br>1<br>2<br>1<br>2<br>1<br>2<br>1<br>2<br>1<br>2<br>1<br>2<br>1<br>2<br>1<br>2<br>1<br>2<br>1<br>2<br>1<br>2<br>1<br>2<br>1<br>2<br>1<br>2<br>1<br>2<br>1<br>2<br>1<br>2<br>1<br>2<br>1<br>2<br>1<br>2<br>1<br>2<br>1<br>2<br>1<br>2<br>1<br>2<br>1<br>2<br>1<br>2<br>1<br>2<br>1<br>2<br>1<br>2<br>1<br>2<br>1<br>2<br>1<br>2<br>1<br>2<br>1<br>2<br>1<br>2<br>1<br>2<br>1<br>2<br>1<br>2<br>1<br>2<br>1<br>2<br>1<br>2<br>1<br>2<br>1<br>2<br>1<br>2<br>1<br>2<br>1<br>2<br>1<br>2<br>1<br>2<br>1<br>2<br>1<br>2<br>1<br>2<br>1<br>2<br>1<br>2<br>1<br>2<br>1<br>2<br>2<br>2<br>1<br>2<br>2<br>2<br>2<br>2<br>2<br>2<br>2<br>2<br>2<br>2<br>2<br>2 | PC 20 9 8 8 9 12 9 9 14 14 23 9 10 14 23 9 10 14 23 9 1 1 1 1 1 1 1 1 1 1 1 1 1 1 1 1 1 1   |                   | RNSYS<br>36<br>29<br>29<br>20<br>20<br>20<br>20<br>20<br>20<br>20<br>20<br>20<br>20  |   |
| F1<br>62<br>40<br>33<br>26<br>11<br>4<br>4<br>7<br>20<br>31<br>52<br>29<br>95<br>52<br>29<br>95<br>129<br>95<br>129<br>136<br>170<br>136<br>170<br>97<br>90<br>95<br>129<br>15<br>59<br>44<br>4<br>11<br>138<br>112<br>85<br>59<br>44<br>4<br>15<br>20<br>15<br>20<br>15<br>20<br>111<br>136<br>112<br>136<br>112<br>136<br>112<br>136<br>112<br>136<br>112<br>136<br>112<br>136<br>112<br>136<br>112<br>136<br>112<br>136<br>112<br>136<br>112<br>136<br>112<br>136<br>112<br>136<br>112<br>136<br>112<br>136<br>112<br>136<br>112<br>136<br>112<br>136<br>112<br>136<br>112<br>136<br>112<br>136<br>112<br>136<br>112<br>136<br>112<br>136<br>112<br>136<br>112<br>136<br>112<br>136<br>112<br>136<br>112<br>136<br>112<br>136<br>112<br>136<br>112<br>136<br>112<br>136<br>112<br>136<br>112<br>136<br>112<br>136<br>112<br>136<br>112<br>136<br>112<br>136<br>112<br>136<br>112<br>136<br>112<br>136<br>112<br>136<br>112<br>136<br>112<br>136<br>112<br>136<br>112<br>136<br>112<br>136<br>112<br>136<br>112<br>136<br>112<br>136<br>112<br>136<br>112<br>136<br>112<br>136<br>112<br>136<br>15<br>15<br>15<br>15<br>15<br>15<br>15<br>15<br>15<br>15 | F2<br>98<br>59<br>80<br>64<br>55<br>187<br>1944<br>149<br>159<br>78<br>33<br>354<br>74<br>78<br>354<br>74<br>78<br>354<br>74<br>78<br>354<br>74<br>78<br>354<br>74<br>78<br>354<br>74<br>78<br>354<br>78<br>354<br>78<br>356<br>154<br>47<br>117<br>117<br>117<br>117<br>117<br>117<br>117<br>117<br>117  |          | 53<br>53<br>52<br>52<br>52<br>52<br>52<br>53<br>54<br>54<br>55<br>55<br>55<br>55<br>55<br>55<br>55<br>55  | $\begin{array}{c} 23\\ 15\\ 10\\ 5\\ 10\\ 10\\ 10\\ 10\\ 10\\ 10\\ 10\\ 10\\ 10\\ 10$  | 53<br>46<br>30<br>30<br>19<br>19<br>9<br>9<br>10<br>23<br>30<br>93<br>30<br>93<br>30<br>93<br>30<br>93<br>30<br>93<br>30<br>93<br>30<br>93<br>30<br>93<br>30<br>93<br>30<br>93<br>30<br>93<br>30<br>93<br>30<br>93<br>30<br>93<br>30<br>93<br>30<br>93<br>30<br>93<br>30<br>93<br>30<br>93<br>30<br>93<br>30<br>93<br>30<br>93<br>30<br>93<br>30<br>93<br>30<br>93<br>30<br>93<br>30<br>93<br>30<br>93<br>30<br>93<br>30<br>93<br>30<br>93<br>30<br>93<br>30<br>93<br>30<br>93<br>30<br>93<br>30<br>93<br>30<br>93<br>30<br>93<br>30<br>93<br>30<br>93<br>30<br>93<br>30<br>93<br>30<br>93<br>30<br>93<br>30<br>93<br>30<br>93<br>30<br>93<br>30<br>93<br>30<br>93<br>30<br>93<br>30<br>93<br>30<br>93<br>30<br>93<br>30<br>82<br>23<br>30<br>84<br>400<br>22<br>30<br>84<br>400<br>22<br>33<br>52<br>55<br>118<br>21<br>23<br>30<br>84<br>400<br>22<br>33<br>55<br>15<br>23<br>35<br>15<br>23<br>35<br>15<br>23<br>35<br>15<br>23<br>35<br>15<br>23<br>35<br>15<br>23<br>35<br>15<br>23<br>35<br>15<br>23<br>35<br>15<br>25<br>15<br>25<br>15<br>25<br>15<br>25<br>15<br>25<br>15<br>25<br>15<br>25<br>15<br>25<br>15<br>25<br>15<br>25<br>15<br>25<br>15<br>25<br>15<br>25<br>15<br>25<br>15<br>25<br>15<br>25<br>15<br>25<br>15<br>25<br>15<br>25<br>15<br>25<br>15<br>25<br>15<br>25<br>15<br>25<br>15<br>25<br>15<br>25<br>15<br>25<br>15<br>25<br>15<br>25<br>15<br>25<br>15<br>25<br>15<br>25<br>15<br>25<br>15<br>15<br>15<br>15<br>15<br>15<br>15<br>15<br>15<br>1  |            | 23<br>15<br>15<br>15<br>15<br>15<br>15<br>15<br>15<br>15<br>18<br>18<br>18<br>18<br>18<br>18<br>18<br>18<br>18<br>18  | 28<br>13<br>7<br>4<br>3<br>4<br>4<br>6<br>5<br>3<br>6<br>5<br>3<br>6<br>5<br>3<br>6<br>5<br>3<br>7<br>0<br>3<br>6<br>5<br>3<br>7<br>7<br>2<br>3<br>3<br>4<br>6<br>5<br>3<br>7<br>7<br>2<br>3<br>3<br>4<br>6<br>5<br>3<br>7<br>7<br>2<br>3<br>3<br>4<br>6<br>5<br>3<br>7<br>7<br>2<br>3<br>3<br>4<br>6<br>5<br>3<br>7<br>7<br>4<br>6<br>5<br>3<br>7<br>7<br>4<br>6<br>5<br>3<br>7<br>7<br>4<br>6<br>5<br>3<br>7<br>7<br>2<br>3<br>3<br>6<br>7<br>7<br>7<br>7<br>7<br>7<br>7<br>7<br>7<br>7<br>7<br>7<br>7<br>7<br>7<br>7<br>7   | 36<br>17<br>10<br>6<br>7<br>5<br>5<br>5<br>5<br>5<br>5<br>5<br>5<br>5<br>5<br>5<br>5<br>5  | 5<br>U<br>2<br>5<br>5<br>9<br>9<br>4<br>4      | 4<br>2<br>1<br>1<br>1<br>2<br>2<br>1<br>1<br>1<br>1<br>1<br>1<br>2<br>2<br>4<br>4<br>1<br>1<br>1<br>2<br>2<br>4<br>4<br>3<br>4<br>4<br>1<br>1<br>1<br>2<br>2<br>4<br>4<br>4<br>4<br>1<br>1<br>1<br>2<br>2<br>4<br>4<br>4<br>4<br>4<br>1<br>1<br>1<br>2<br>2<br>4<br>4<br>4<br>4<br>4<br>1<br>1<br>1<br>2<br>2<br>4<br>4<br>4<br>4<br>4<br>1<br>1<br>1<br>2<br>2<br>4<br>4<br>4<br>4<br>1<br>1<br>1<br>2<br>2<br>4<br>4<br>4<br>4<br>1<br>1<br>1<br>2<br>2<br>4<br>4<br>4<br>1<br>1<br>1<br>2<br>2<br>4<br>4<br>4<br>1<br>1<br>1<br>2<br>2<br>4<br>4<br>4<br>1<br>1<br>1<br>2<br>2<br>4<br>4<br>4<br>1<br>1<br>1<br>2<br>2<br>4<br>4<br>5<br>5<br>5<br>5<br>5<br>5<br>5<br>5<br>5<br>5<br>5<br>5<br>5   | PC 20 9 8 8 9 12 9 9 14 14 23 9 10 14 23 9 10 14 23 9 10 14 23 15 10 10 12 23 36 98 98 98 98 98 98 98 98 98 98 98 98 98   |                   | RNSYS<br>36<br>29<br>30<br>22<br>23<br>35<br>49<br>55<br>55<br>55<br>55<br>55<br>55<br>55<br>55<br>55<br>5   | 115776655555555555555555555555555555555   |
| F1<br>62<br>40<br>33<br>26<br>11<br>4<br>4<br>7<br>20<br>31<br>52<br>29<br>95<br>52<br>29<br>95<br>129<br>95<br>129<br>136<br>170<br>136<br>170<br>97<br>90<br>95<br>129<br>15<br>59<br>44<br>4<br>11<br>138<br>112<br>85<br>59<br>44<br>4<br>15<br>20<br>15<br>20<br>15<br>20<br>111<br>136<br>112<br>136<br>112<br>136<br>112<br>136<br>112<br>136<br>112<br>136<br>112<br>136<br>112<br>136<br>112<br>136<br>112<br>136<br>112<br>136<br>112<br>136<br>112<br>136<br>112<br>136<br>112<br>136<br>112<br>136<br>112<br>136<br>112<br>136<br>112<br>136<br>112<br>136<br>112<br>136<br>112<br>136<br>112<br>136<br>112<br>136<br>112<br>136<br>112<br>136<br>112<br>136<br>112<br>136<br>112<br>136<br>112<br>136<br>112<br>136<br>112<br>136<br>112<br>136<br>112<br>136<br>112<br>136<br>112<br>136<br>112<br>136<br>112<br>136<br>112<br>136<br>112<br>136<br>112<br>136<br>112<br>136<br>112<br>136<br>112<br>136<br>112<br>136<br>112<br>136<br>112<br>136<br>112<br>136<br>112<br>136<br>112<br>136<br>112<br>136<br>112<br>136<br>112<br>136<br>112<br>136<br>112<br>136<br>112<br>136<br>15<br>15<br>15<br>15<br>15<br>15<br>15<br>15<br>15<br>15 | F2<br>98<br>59<br>80<br>64<br>55<br>187<br>1944<br>149<br>159<br>78<br>33<br>354<br>74<br>78<br>354<br>74<br>78<br>354<br>74<br>78<br>354<br>74<br>78<br>354<br>74<br>78<br>354<br>74<br>78<br>354<br>78<br>354<br>78<br>356<br>154<br>47<br>117<br>117<br>117<br>117<br>117<br>117<br>117<br>117<br>117  |          | 53<br>53<br>52<br>54<br>55<br>56<br>57<br>57<br>57<br>57<br>57<br>57<br>57<br>57<br>57<br>57  | 23<br>15<br>10<br>5<br>4<br>4<br>3<br>4<br>4<br>7<br>7<br>7<br>7<br>3<br>4<br>4<br>4<br>7<br>7<br>7<br>7<br>3<br>3<br>3<br>3   | 53<br>46<br>30<br>30<br>19<br>19<br>9<br>9<br>10<br>23<br>30<br>93<br>30<br>93<br>30<br>93<br>30<br>93<br>30<br>93<br>30<br>93<br>30<br>93<br>30<br>93<br>30<br>93<br>30<br>93<br>30<br>93<br>30<br>93<br>30<br>93<br>30<br>93<br>30<br>93<br>30<br>93<br>30<br>93<br>30<br>93<br>30<br>93<br>30<br>93<br>30<br>93<br>30<br>93<br>30<br>93<br>30<br>93<br>30<br>93<br>30<br>93<br>30<br>93<br>30<br>93<br>30<br>93<br>30<br>93<br>30<br>93<br>30<br>93<br>30<br>93<br>30<br>93<br>30<br>93<br>30<br>93<br>30<br>93<br>30<br>93<br>30<br>93<br>30<br>93<br>30<br>93<br>30<br>93<br>30<br>93<br>30<br>93<br>30<br>93<br>30<br>93<br>30<br>93<br>30<br>93<br>30<br>93<br>30<br>93<br>30<br>93<br>30<br>93<br>30<br>93<br>30<br>82<br>23<br>30<br>84<br>400<br>22<br>30<br>84<br>400<br>22<br>33<br>52<br>55<br>118<br>21<br>23<br>30<br>84<br>400<br>22<br>33<br>55<br>15<br>23<br>35<br>15<br>23<br>35<br>15<br>23<br>35<br>15<br>23<br>35<br>15<br>23<br>35<br>15<br>23<br>35<br>15<br>23<br>35<br>15<br>23<br>35<br>15<br>25<br>15<br>25<br>15<br>25<br>15<br>25<br>15<br>25<br>15<br>25<br>15<br>25<br>15<br>25<br>15<br>25<br>15<br>25<br>15<br>25<br>15<br>25<br>15<br>25<br>15<br>25<br>15<br>25<br>15<br>25<br>15<br>25<br>15<br>25<br>15<br>25<br>15<br>25<br>15<br>25<br>15<br>25<br>15<br>25<br>15<br>25<br>15<br>25<br>15<br>25<br>15<br>25<br>15<br>25<br>15<br>25<br>15<br>25<br>15<br>25<br>15<br>25<br>15<br>15<br>15<br>15<br>15<br>15<br>15<br>15<br>15<br>1  |            | 23<br>15<br>7<br>15<br>7<br>15<br>15<br>15<br>15<br>18<br>18<br>18<br>18<br>18<br>18<br>18<br>18<br>18<br>18  | 28<br>13<br>4<br>4<br>5<br>30<br>30<br>4<br>4<br>6<br>5<br>30<br>32<br>33<br>33<br>40<br>5<br>3<br>32<br>33<br>33<br>40<br>77<br>140<br>128<br>33<br>340<br>77<br>140<br>128<br>33<br>340<br>77<br>9<br>144<br>128<br>33<br>33<br>46<br>53<br>77<br>14<br>10<br>10<br>30<br>32<br>33<br>33<br>34<br>46<br>53<br>70<br>32<br>33<br>33<br>34<br>46<br>53<br>70<br>70<br>32<br>33<br>33<br>32<br>33<br>33<br>32<br>33<br>33<br>32<br>33<br>33<br>32<br>70<br>32<br>33<br>33<br>32<br>33<br>33<br>32<br>70<br>32<br>70<br>32<br>70<br>32<br>70<br>32<br>70<br>32<br>70<br>32<br>70<br>32<br>70<br>32<br>70<br>32<br>70<br>32<br>70<br>32<br>70<br>32<br>70<br>32<br>70<br>32<br>70<br>32<br>70<br>32<br>70<br>32<br>70<br>32<br>70<br>32<br>70<br>32<br>70<br>32<br>70<br>32<br>70<br>32<br>70<br>32<br>70<br>32<br>70<br>32<br>70<br>70<br>70<br>70<br>70<br>70<br>70<br>70<br>70<br>70<br>70<br>70<br>70   | 36<br>36<br>10<br>5<br>5<br>5<br>5<br>5<br>5<br>5<br>5<br>5<br>5<br>5<br>5<br>5  | 5  | 4<br>2<br>2<br>1<br>1<br>1<br>1<br>1<br>1<br>2<br>2<br>4<br>4<br>1<br>1<br>1<br>1<br>2<br>2<br>4<br>4<br>4<br>4<br>4<br>4<br>4<br>4<br>4<br>4<br>4<br>4<br>4   | PC 20 9 8 8 8 12 9 9 14 14 23 36 66 108 98 98 130 110 112 133 130 110 82 46 99 91 92 46 91 93 84 141 276 276 233 331 242 187 276 233 333 242 187 276 233 333 242 187 276 276 233 333 242 187 276 276 233 333 242 187 276 276 233 333 242 187 276 276 233 333 242 187 276 276 23 233 232 187 276 23 23 23 1 2 1 2 1 2 1 2 1 2 1 2 1 2 1  |                   | RNSYS<br>36<br>29<br>29<br>29<br>20<br>20<br>20<br>20<br>20<br>20<br>20<br>20<br>20<br>20  |   |
| F1<br>62<br>40<br>33<br>26<br>11<br>4<br>7<br>20<br>11<br>4<br>4<br>7<br>20<br>31<br>52<br>29<br>31<br>55<br>60<br>95<br>60<br>95<br>129<br>136<br>172<br>172<br>172<br>172<br>173<br>171<br>4<br>4<br>7<br>20<br>31<br>26<br>171<br>4<br>4<br>7<br>20<br>26<br>171<br>4<br>4<br>7<br>20<br>20<br>20<br>20<br>20<br>20<br>20<br>20<br>20<br>20   | F2<br>98<br>59<br>84<br>55<br>78<br>187<br>194<br>149<br>159<br>78<br>33<br>54<br>79<br>39<br>78<br>39<br>78<br>39<br>78<br>39<br>78<br>39<br>78<br>39<br>78<br>39<br>78<br>39<br>78<br>39<br>78<br>39<br>78<br>39<br>71<br>79<br>39<br>70<br>39<br>70<br>70<br>70<br>70<br>70<br>70<br>70<br>70<br>70<br>70<br>70<br>70<br>70  |          | 53<br>33<br>34<br>35<br>36<br>37<br>37<br>37<br>37<br>37<br>37<br>37<br>37<br>37<br>37  | $\begin{array}{c} 23\\ 15\\ 10\\ 5\\ 10\\ 2\\ 10\\ 10\\ 10\\ 10\\ 10\\ 10\\ 10\\ 10\\ 10\\ 10$   | 63<br>46<br>46<br>30<br>25<br>30<br>25<br>30<br>30<br>30<br>39<br>30<br>39<br>30<br>39<br>30<br>39<br>30<br>39<br>30<br>30<br>39<br>30<br>39<br>30<br>30<br>30<br>30<br>30<br>30<br>30<br>30<br>30<br>30   |            | 23<br>15<br>15<br>15<br>15<br>15<br>15<br>15<br>15<br>15<br>18<br>18<br>18<br>18<br>18<br>18<br>18<br>18<br>18<br>18  | 28<br>13<br>7<br>4<br>3<br>4<br>4<br>6<br>5<br>3<br>6<br>5<br>3<br>6<br>5<br>3<br>6<br>5<br>3<br>7<br>0<br>3<br>6<br>5<br>3<br>7<br>7<br>2<br>3<br>3<br>4<br>6<br>5<br>3<br>7<br>7<br>2<br>3<br>3<br>4<br>6<br>5<br>3<br>7<br>7<br>2<br>3<br>3<br>4<br>6<br>5<br>3<br>7<br>7<br>2<br>3<br>3<br>4<br>6<br>5<br>3<br>7<br>7<br>4<br>6<br>5<br>3<br>7<br>7<br>4<br>6<br>5<br>3<br>7<br>7<br>4<br>6<br>5<br>3<br>7<br>7<br>2<br>3<br>3<br>6<br>7<br>7<br>7<br>7<br>7<br>7<br>7<br>7<br>7<br>7<br>7<br>7<br>7<br>7<br>7<br>7<br>7   | 36<br>37<br>10<br>36<br>37<br>33<br>36<br>57<br>50<br>57<br>40<br>57<br>40<br>57<br>40<br>57<br>40<br>57<br>40<br>57<br>40<br>57<br>40<br>57<br>40<br>57<br>40<br>57<br>40<br>57<br>40<br>57<br>40<br>57<br>40<br>57<br>40<br>57<br>40<br>57<br>40<br>57<br>40<br>57<br>40<br>57<br>40<br>57<br>40<br>57<br>40<br>57<br>40<br>57<br>40<br>57<br>40<br>57<br>40<br>57<br>40<br>57<br>40<br>57<br>40<br>57<br>40<br>57<br>40<br>57<br>40<br>57<br>40<br>57<br>40<br>57<br>40<br>57<br>40<br>57<br>40<br>57<br>40<br>57<br>40<br>57<br>40<br>57<br>40<br>57<br>40<br>57<br>40<br>57<br>40<br>57<br>40<br>57<br>57<br>40<br>57<br>57<br>40<br>57<br>57<br>40<br>57<br>57<br>57<br>57<br>57<br>57<br>57<br>57<br>57<br>57 | 5<br>U<br>2<br>5<br>5<br>9<br>9<br>4<br>4      | 4<br>2<br>1<br>1<br>1<br>2<br>2<br>1<br>1<br>1<br>1<br>1<br>1<br>2<br>2<br>4<br>4<br>1<br>1<br>1<br>2<br>2<br>4<br>4<br>3<br>4<br>4<br>1<br>1<br>1<br>2<br>2<br>4<br>4<br>4<br>4<br>1<br>1<br>1<br>2<br>2<br>4<br>4<br>4<br>4<br>4<br>1<br>1<br>1<br>2<br>2<br>4<br>4<br>4<br>4<br>4<br>1<br>1<br>1<br>2<br>2<br>4<br>4<br>4<br>4<br>4<br>1<br>1<br>1<br>2<br>2<br>4<br>4<br>4<br>4<br>1<br>1<br>1<br>2<br>2<br>4<br>4<br>4<br>4<br>1<br>1<br>1<br>2<br>2<br>4<br>4<br>4<br>1<br>1<br>1<br>2<br>2<br>4<br>4<br>4<br>1<br>1<br>1<br>2<br>2<br>4<br>4<br>4<br>1<br>1<br>1<br>2<br>2<br>4<br>4<br>4<br>1<br>1<br>1<br>2<br>2<br>4<br>4<br>5<br>5<br>5<br>5<br>5<br>5<br>5<br>5<br>5<br>5<br>5<br>5<br>5   | PC 20 9 8 8 9 12 9 9 14 14 23 9 10 14 23 9 10 14 23 9 10 14 23 15 10 10 12 23 36 98 98 98 98 98 98 98 98 98 98 98 98 98   |                   | RNSYS<br>36<br>29<br>29<br>29<br>20<br>20<br>20<br>20<br>20<br>20<br>20<br>20<br>20<br>20  |   |
| F1<br>62<br>40<br>45<br>33<br>26<br>11<br>4<br>4<br>7<br>20<br>21<br>31<br>52<br>29<br>55<br>55<br>80<br>95<br>55<br>95<br>128<br>170<br>87<br>99<br>128<br>112<br>84<br>172<br>172<br>172<br>172<br>172<br>172<br>172<br>172  | F2 98 98 10 64 55 187 194 144 199 159 159 154 79 39 54 79 39 47 149 117 115 286 367 205 205 205 168 168 164 195 119 82 447 31 185 1195 119 82 447 31 185 112 115 115  |          | 53<br>53<br>53<br>54<br>55<br>55<br>55<br>55<br>55<br>55<br>55<br>55<br>55  | $\begin{array}{c} 23\\ 15\\ 10\\ 10\\ 10\\ 10\\ 10\\ 10\\ 10\\ 10\\ 10\\ 10$   | 53           46           300           19           9           9           10           23           300           93           111           284           3111           221           325           75           111           221           336           402           233           152           135           161           152           334           17           17           13           34           17           21           135           34           17           21           25           34           17           21           25           40   |            | 23<br>15<br>7<br>3<br>5<br>5<br>4<br>4<br>4<br>4<br>4<br>4<br>8<br>3<br>5<br>5<br>4<br>4<br>8<br>8<br>18<br>8<br>8<br>13<br>16<br>18<br>8<br>8<br>13<br>16<br>18<br>8<br>8<br>13<br>16<br>18<br>8<br>8<br>13<br>16<br>18<br>18<br>18<br>18<br>18<br>18<br>18<br>18<br>18<br>18  | 28<br>13<br>7<br>4<br>3<br>4<br>4<br>5<br>3<br>3<br>4<br>5<br>3<br>3<br>3<br>6<br>5<br>3<br>7<br>10<br>3<br>3<br>6<br>5<br>3<br>7<br>7<br>12<br>3<br>3<br>3<br>4<br>5<br>3<br>7<br>7<br>14<br>12<br>8<br>3<br>4<br>5<br>3<br>7<br>7<br>12<br>8<br>3<br>4<br>5<br>3<br>7<br>7<br>9<br>7<br>7<br>9<br>7<br>7<br>9<br>7<br>7<br>9<br>7<br>7<br>9<br>7<br>7<br>9<br>7<br>9<br>7<br>7<br>9<br>7<br>7<br>9<br>7<br>9<br>7<br>7<br>9<br>7<br>9<br>7<br>9<br>7<br>9<br>7<br>9<br>7<br>9<br>7<br>9<br>7<br>9<br>7<br>9<br>7<br>9<br>7<br>9<br>7<br>9<br>7<br>9<br>7<br>9<br>7<br>9<br>7<br>9<br>7<br>9<br>7<br>9<br>7<br>9<br>7<br>9<br>7<br>9<br>7<br>9<br>7<br>9<br>7<br>9<br>7<br>9<br>7<br>9<br>7<br>9<br>7<br>9<br>7<br>9<br>7<br>9<br>7<br>9<br>7<br>9<br>7<br>9<br>7<br>9<br>7<br>9<br>7<br>9<br>7<br>9<br>7<br>9<br>7<br>9<br>7<br>9<br>7<br>9<br>7<br>9<br>7<br>9<br>7<br>9<br>7<br>9<br>7<br>9<br>7<br>9<br>7<br>9<br>7<br>9<br>7<br>9<br>7<br>9<br>7<br>9<br>7<br>9<br>7<br>9<br>7<br>9<br>7<br>9<br>7<br>9<br>7<br>9<br>7<br>9<br>7<br>9<br>7<br>9<br>7<br>9<br>7<br>9<br>7<br>9<br>7<br>9<br>7<br>9<br>7<br>7<br>9<br>7<br>9<br>7<br>9<br>7<br>9<br>7<br>9<br>7<br>9<br>7<br>9<br>7<br>9<br>7<br>9<br>7<br>9<br>7<br>9<br>7<br>9<br>7<br>9<br>7<br>9<br>7<br>9<br>7<br>9<br>7<br>9<br>7<br>7<br>9<br>7<br>7<br>9<br>7<br>9<br>7<br>9<br>7<br>7<br>9<br>7<br>9<br>7<br>7<br>9<br>7<br>9<br>7<br>7<br>9<br>7<br>9<br>7<br>9<br>7<br>7<br>9<br>7<br>9<br>7<br>7<br>9<br>7<br>9<br>7<br>9<br>7<br>7<br>7<br>9<br>7<br>9<br>7<br>9<br>7<br>7<br>9<br>7<br>7<br>9<br>7<br>7<br>9<br>7<br>7<br>9<br>7<br>9<br>7<br>7<br>9<br>7<br>7<br>7<br>7<br>9<br>7<br>7<br>7<br>7<br>9<br>7<br>7<br>7<br>7<br>7<br>7<br>7<br>9<br>7<br>7<br>7<br>7<br>7<br>7<br>7<br>7<br>7<br>7<br>7<br>7<br>7<br>7<br>7<br>7<br>7<br>7<br>7<br>7 | 36<br>17<br>10<br>17<br>17<br>17<br>17<br>17<br>17<br>14<br>14<br>57<br>57<br>40<br>57<br>40<br>57<br>40<br>57<br>40<br>57<br>40<br>57<br>47<br>47<br>57<br>19<br>27<br>47<br>47<br>57<br>11<br>10<br>10<br>10<br>10<br>10<br>10<br>10<br>10<br>10   | 5<br>U<br>2<br>5<br>9<br>9<br>4                | 4<br>2<br>1<br>1<br>1<br>1<br>1<br>1<br>1<br>1<br>1<br>1<br>1<br>1<br>1  | PC 20 9 8 8 9 12 9 9 14 14 23 9 10 14 23 9 10 14 23 9 10 14 23 13 11 1 1 1 2 2 1 3 1 11 1 1 2 2 4 1 3 1 1 1 1 1 2 2 4 1 3 1 1 1 1 1 2 2 4 1 3 1 1 1 1 1 2 2 4 1 3 1 1 1 1 1 2 2 4 1 3 1 1 1 1 1 1 2 2 4 1 3 1 1 1 1 1 1 1 1 1 1 1 1 1 1 1 1 1   |                   | RNSYS<br>36<br>29<br>29<br>20<br>20<br>20<br>20<br>20<br>20<br>20<br>20<br>20<br>20  | 1<br>5<br>7<br>7<br>6<br>5<br>5<br>5<br>5<br>5<br>5<br>5<br>5<br>5<br>5<br>5<br>5<br>5<br>5<br>5<br>5 |
| F1<br>62<br>40<br>33<br>26<br>11<br>4<br>7<br>20<br>11<br>4<br>7<br>20<br>31<br>52<br>55<br>60<br>95<br>55<br>60<br>95<br>129<br>136<br>172<br>9<br>129<br>137<br>55<br>87<br>170<br>171<br>4<br>4<br>7<br>20<br>9<br>55<br>60<br>171<br>171<br>4<br>4<br>7<br>20<br>9<br>55<br>60<br>171<br>172<br>171<br>4<br>4<br>7<br>20<br>9<br>55<br>60<br>171<br>172<br>172<br>172<br>171<br>171<br>171<br>172<br>172   | F2 98 98 10 64 55 187 194 144 199 159 159 159 164 159 159 16 159 16 20 5 20 5 20 5 20 5 20 5 20 5 20 5 20   |          | 53<br>53<br>22<br>20<br>26<br>51<br>27<br>20<br>26<br>27<br>27<br>27<br>20<br>27<br>20<br>27<br>20<br>20<br>20<br>20<br>20<br>20<br>20<br>20<br>20<br>20  | $\begin{array}{c} 23\\ 15\\ 10\\ 5\\ 10\\ 10\\ 10\\ 10\\ 10\\ 10\\ 10\\ 10\\ 10\\ 10$  | 53           46           300           19           9           9           10           23           300           93           111           217           75           75           75           75           111           221           308           402           233           152           101           118           158           152           152           334           17           142           34           17           13           24           34           17           21           25           40           54           84           98   |            | 23<br>15<br>7<br>7<br>15<br>7<br>15<br>15<br>15<br>16<br>18<br>18<br>18<br>18<br>18<br>18<br>18<br>18<br>18<br>18   | 28<br>13<br>4<br>4<br>5<br>34<br>4<br>6<br>53<br>34<br>53<br>35<br>35<br>35<br>35<br>35<br>35<br>35<br>35<br>35<br>35<br>35<br>35  | 36<br>37<br>10<br>36<br>37<br>33<br>36<br>57<br>50<br>57<br>40<br>57<br>40<br>57<br>40<br>57<br>40<br>57<br>40<br>57<br>40<br>57<br>40<br>57<br>40<br>57<br>40<br>57<br>40<br>57<br>40<br>57<br>40<br>57<br>40<br>57<br>40<br>57<br>40<br>57<br>40<br>57<br>40<br>57<br>40<br>57<br>40<br>57<br>40<br>57<br>40<br>57<br>40<br>57<br>40<br>57<br>40<br>57<br>40<br>57<br>40<br>57<br>40<br>57<br>40<br>57<br>40<br>57<br>40<br>57<br>40<br>57<br>40<br>57<br>40<br>57<br>40<br>57<br>40<br>57<br>40<br>57<br>40<br>57<br>40<br>57<br>40<br>57<br>40<br>57<br>40<br>57<br>40<br>57<br>40<br>57<br>40<br>57<br>57<br>40<br>57<br>57<br>40<br>57<br>57<br>40<br>57<br>57<br>57<br>57<br>57<br>57<br>57<br>57<br>57<br>57 | 5<br>U<br>2<br>5<br>9<br>9<br>4                | 4<br>2<br>2<br>1<br>1<br>2<br>2<br>2<br>1<br>1<br>1<br>2<br>2<br>2<br>1<br>1<br>1<br>1<br>2<br>2<br>2<br>4<br>3<br>4<br>1<br>1<br>1<br>1<br>2<br>2<br>2<br>4<br>3<br>4<br>1<br>1<br>1<br>1<br>2<br>2<br>4<br>3<br>4<br>4<br>1<br>1<br>1<br>1<br>2<br>2<br>4<br>3<br>4<br>4<br>1<br>1<br>1<br>1<br>1<br>2<br>2<br>4<br>3<br>4<br>4<br>1<br>1<br>1<br>1<br>1<br>1<br>1<br>1<br>1<br>1<br>1<br>1<br>1   | PC 20 9 8 8 8 9 12 9 9 14 14 23 66 6 108 98 98 130 110 110 110 110 110 110 110 110 110  |                   | RNSYS<br>36<br>29<br>29<br>29<br>20<br>20<br>20<br>20<br>20<br>20<br>20<br>20<br>20<br>20  |   |
| F1<br>62<br>40<br>33<br>26<br>11<br>4<br>7<br>9<br>20<br>31<br>52<br>29<br>31<br>52<br>29<br>32<br>29<br>55<br>60<br>95<br>55<br>60<br>95<br>129<br>136<br>172<br>9<br>95<br>129<br>139<br>129<br>139<br>129<br>139<br>129<br>139<br>129<br>139<br>129<br>139<br>129<br>139<br>129<br>139<br>129<br>139<br>129<br>139<br>129<br>136<br>172<br>14<br>129<br>129<br>136<br>172<br>14<br>129<br>129<br>139<br>129<br>136<br>172<br>14<br>129<br>129<br>136<br>172<br>179<br>179<br>170<br>179<br>170<br>179<br>170<br>179<br>170<br>179<br>170<br>170<br>179<br>170<br>170<br>170<br>170<br>170<br>170<br>170<br>170  | F2 98 59 80 64 55 187 194 144 199 159 78 33 54 79 39 47 149 17 115 286 367 279 221 205 168 154 195 279 227 18 154 195 168 154 195 279 279 227 18 197 197 197 115 102 117 170 170 117  |          | 53<br>53<br>53<br>54<br>55<br>56<br>57<br>57<br>57<br>57<br>57<br>57<br>57<br>57<br>57<br>57  | $\begin{array}{c} 23\\ 15\\ 10\\ 10\\ 10\\ 10\\ 10\\ 10\\ 10\\ 10\\ 10\\ 10$   | 63 6 6 6 6 7 6 6 7 6 7 6 7 6 7 6 7 6 7 6   |            | 23<br>15<br>7<br>15<br>7<br>15<br>15<br>15<br>15<br>16<br>18<br>18<br>18<br>18<br>18<br>18<br>18<br>18<br>18<br>18  | 28<br>13<br>4<br>4<br>5<br>30<br>30<br>53<br>53<br>32<br>33<br>34<br>53<br>32<br>33<br>34<br>53<br>32<br>33<br>34<br>53<br>32<br>33<br>34<br>53<br>32<br>33<br>34<br>53<br>32<br>33<br>34<br>53<br>32<br>33<br>34<br>53<br>32<br>33<br>34<br>53<br>22<br>33<br>34<br>53<br>22<br>33<br>34<br>53<br>22<br>33<br>34<br>53<br>22<br>33<br>32<br>33<br>32<br>33<br>32<br>33<br>32<br>33<br>32<br>33<br>32<br>33<br>32<br>33<br>32<br>33<br>32<br>33<br>32<br>33<br>32<br>33<br>32<br>33<br>32<br>33<br>32<br>33<br>32<br>33<br>32<br>33<br>32<br>33<br>32<br>33<br>32<br>33<br>32<br>33<br>32<br>33<br>32<br>33<br>32<br>33<br>32<br>33<br>32<br>33<br>32<br>33<br>32<br>33<br>32<br>33<br>32<br>33<br>32<br>33<br>32<br>33<br>32<br>33<br>32<br>33<br>32<br>33<br>33  | 36<br>37<br>36<br>36<br>37<br>33<br>36<br>37<br>37<br>37<br>37<br>37<br>37<br>37<br>37<br>37<br>37   | 5<br>U<br>2<br>5<br>9<br>9<br>4<br>4           | 4<br>2<br>1<br>1<br>1<br>1<br>1<br>1<br>1<br>1<br>1<br>1<br>1<br>1<br>1  | PC 20 9 8 8 8 12 9 9 14 14 23 36 66 108 98 98 12 133 130 112 133 130 112 133 130 110 82 98 91 96 96 98 4 1 276 276 233 331 233 233 232 187 276 27 129 129 129 129 129 129 129 129 129 129   |                   | RNSYS<br>36<br>29<br>29<br>29<br>20<br>20<br>20<br>20<br>20<br>20<br>20<br>20<br>20<br>20  | 1<br>5<br>5<br>5<br>5<br>5<br>5<br>5<br>5<br>5<br>5<br>5<br>5<br>5<br>5<br>5<br>5<br>5<br>5<br>5      |

Note: Red indicates exceedence of swimming criteria (mean >200), yellow denotes "questionable" water quality, (mean <200, but one or more samples >400), green indicates compliance with criteria.



June 2006).

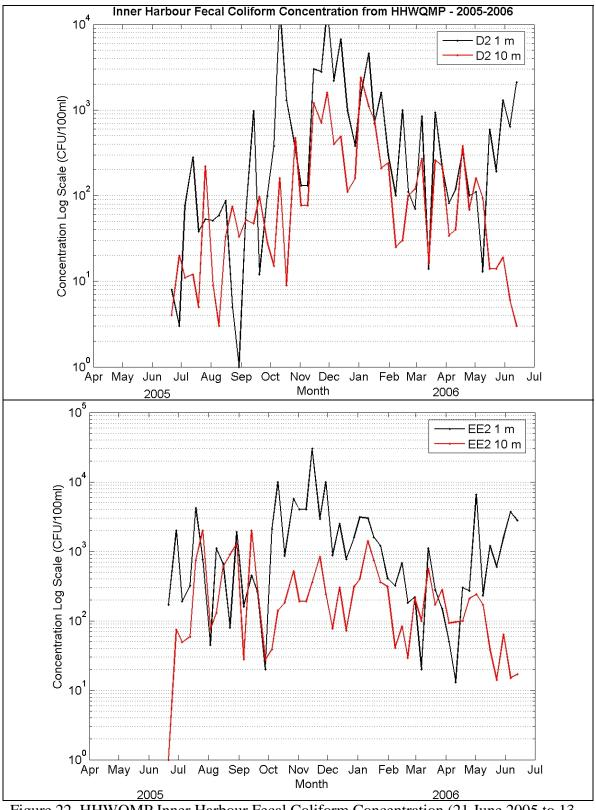


Figure 22. HHWQMP Inner Harbour Fecal Coliform Concentration (21 June 2005 to 13 June 2006).

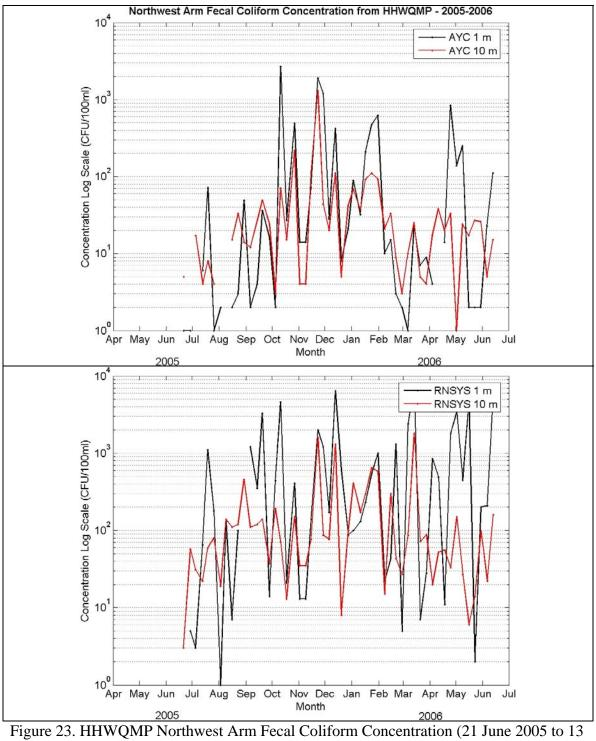


Figure 23. HHWQMP Northwest Arm Fecal Coliform Concentration (21 June 2005 to 13 June 2006).

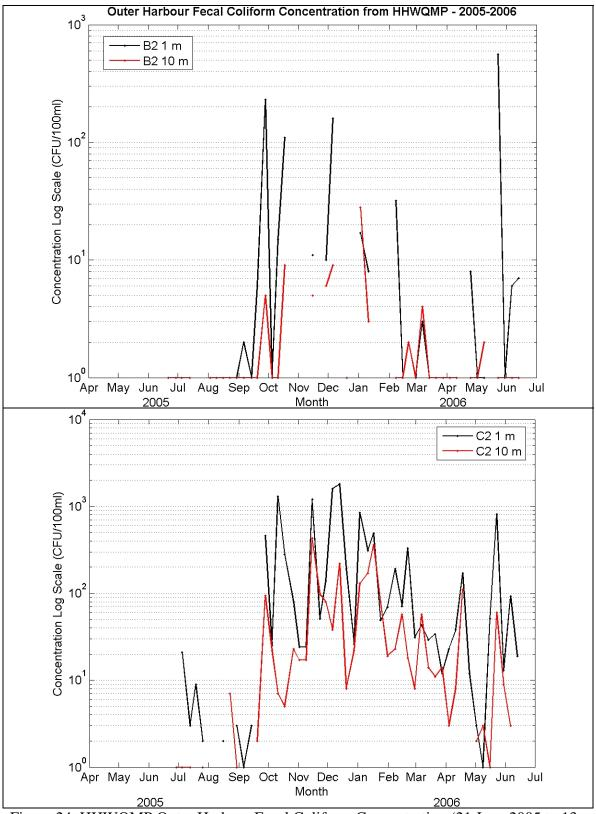


Figure 24. HHWQMP Outer Harbour Fecal Coliform Concentration (21 June 2005 to 13 June 2006).

## 5.5 Ammonia Nitrogen

The measured values of ammonia nitrogen over the entire second year are presented in Tables 9 and 10. Samples that were below the EQL of 0.05 mg/L have been assigned values of 0.025 (EQL/2) for statistical purposes, and are shaded green. Overall there were 358 samples analyzed of which 209 (58%) had detectable values of ammonia nitrogen. The values cover a relatively limited range around the detection limit, with most values less than 0.10 mg/L and only 5 above 0.20 mg/L. There was essentially no difference in the number of detectable values between the 1 and 10 m samples, nor is there a significant difference in the magnitude of the average concentrations. While there are spatial (site to site) variations, there is not a readily discernable pattern, except that the concentrations at B2 (Outer Harbour) are lowest of any site.

There is temporal variability, which appears to be inversely related to phytoplankton activity (fluorescence). The lowest values occur around a period of apparently low flushing and extended phytoplankton activity (August 2005) and spring bloom (March 2006). There appears to be a similar pattern in the TSS data, discussed below. This behaviour seems to be nearly opposite the pattern observed in the first year. Overall the values this year are 30% higher, on average, than last year.

| 1 m       | B2     | D2    | EE2   | E2    | F2    | G2    | H2    | mean  | max   |
|-----------|--------|-------|-------|-------|-------|-------|-------|-------|-------|
| 21-Jun-05 | 0.025  | 0.025 | 0.09  | 0.025 | 0.05  | 0.08  | 0.08  | 0.075 | 0.09  |
| 5-Jul-05  | 0.08   | 0.19  | 0.1   | 0.13  | 0.025 | 0.025 | 0.06  | 0.112 | 0.19  |
| 19-Jul-05 | 0.025  | 0.025 | 0.025 | 0.025 | 0.025 | 0.025 | 0.025 | 0.025 | 0.025 |
| 3-Aug-05  | 0.025  | 0.025 | 0.025 | 0.025 | 0.025 | 0.025 | 0.025 | 0.025 | 0.025 |
| 16-Aug-05 | 0.025  | 0.025 | 0.025 | 0.025 | 0.025 | 0.025 | 0.09  | 0.090 | 0.09  |
| 30-Aug-05 | 0.025  | 0.025 | 0.025 | 0.11  | 0.05  | 0.09  | 0.025 | 0.083 | 0.11  |
| 14-Sep-05 | 0.025  | 0.025 | 0.025 | 0.025 | 0.025 | 0.025 | 0.025 | 0.025 | 0.025 |
| 28-Sep-05 | 0.025  | 0.08  | 0.025 | 0.025 | 0.025 | 0.025 | 0.025 | 0.03  | 0.08  |
| 11-Oct-05 | 0.025  | 0.09  | 0.12  | 0.07  | 0.14  | 0.13  | 0.12  | 0.10  | 0.14  |
| 27-Oct-05 | 0.025  | 0.06  | 0.08  | 0.12  | 0.11  | 0.13  | 0.13  | 0.09  | 0.13  |
| 9-Nov-05  | 0.025  | 0.09  | 0.09  | 0.11  | 0.10  | 0.09  | 0.10  | 0.09  | 0.11  |
| 23-Nov-05 | missed | 0.08  | 0.08  | 0.17  | 0.08  | 0.20  | 0.18  | 0.13  | 0.20  |
| 6-Dec-05  | 0.06   | 0.1   | 0.08  | 0.12  | 0.12  | 0.12  | 0.12  | 0.10  | 0.12  |
| 20-Dec-05 | 0.025  | 0.08  | 0.09  | 0.07  | 0.08  | 0.05  | 0.09  | 0.07  | 0.09  |
| 3-Jan-06  | 0.06   | 0.05  | 0.14  | 0.09  | 0.09  | 0.08  | 0.06  | 0.08  | 0.14  |
| 17-Jan-06 | missed | 0.07  | 0.09  | 0.15  | 0.11  | 0.09  | 0.13  | 0.11  | 0.15  |
| 31-Jan-06 | missed | 0.025 | 0.12  | 0.025 | 0.08  | 0.07  | 0.09  | 0.07  | 0.12  |
| 15-Feb-06 | 0.07   | 0.07  | 0.08  | 0.07  | 0.07  | 0.08  | 0.08  | 0.07  | 0.08  |
| 28-Feb-06 | 0.025  | 0.025 | 0.025 | 0.06  | 0.025 | 0.05  | 0.05  | 0.04  | 0.06  |
| 14-Mar-06 | 0.06   | 0.025 | 0.05  | 0.025 | 0.025 | 0.025 | 0.025 | 0.03  | 0.06  |
| 28-Mar-06 | 0.025  | 0.025 | 0.025 | 0.025 | 0.025 | 0.025 | 0.025 | 0.03  | 0.03  |
| 11-Apr-06 | 0.025  | 0.025 | 0.08  | 0.025 | 0.025 | 0.025 | 0.025 | 0.03  | 0.08  |
| 25-Apr-06 | 0.08   | 0.08  | 0.12  | 0.14  | 0.11  | 0.14  | 0.11  | 0.11  | 0.14  |
| 9-May-06  | 0.06   | 0.09  | 0.06  | 0.11  | 0.05  | 0.06  | 0.05  | 0.07  | 0.11  |
| 23-May-06 | 0.09   | 0.07  | 0.06  | 0.14  | 0.12  | 0.11  | 0.18  | 0.11  | 0.18  |
| 6-Jun-06  | 0.025  | 0.025 | 0.025 | 0.025 | 0.06  | 0.08  | 0.025 | 0.04  | 0.08  |
| mean      | 0.02   | 0.06  | 0.07  | 0.07  | 0.06  | 0.07  | 0.07  | 0.07  |       |
| max       | 0.09   | 0.19  | 0.14  | 0.17  | 0.14  | 0.20  | 0.18  |       | 0.20  |

Table 9. Annual Summary of 1 m Ammonia Nitrogen

| 10 m      | B2     | D2    | EE2   | E2    | F2    | G2    | H2    | mean | max  |
|-----------|--------|-------|-------|-------|-------|-------|-------|------|------|
| 21-Jun-05 | 0.05   | 0.06  | 0.05  | 0.025 | 0.19  | 0.025 | 0.025 | 0.06 | 0.19 |
| 5-Jul-05  | 0.11   | 0.05  | 0.18  | 0.12  | 0.025 | 0.025 | 0.06  | 0.08 | 0.18 |
| 19-Jul-05 | 0.025  | 0.025 | 0.025 | 0.025 | 0.11  | 0.025 | 0.025 | 0.04 | 0.11 |
| 3-Aug-05  | 0.025  | 0.025 | 0.025 | 0.025 | 0.025 | 0.025 | 0.09  | 0.03 | 0.09 |
| 16-Aug-05 | 0.05   | 0.025 | 0.025 | 0.025 | 0.025 | 0.025 | 0.025 | 0.03 | 0.05 |
| 30-Aug-05 | 0.025  | 0.025 | 0.025 | 0.025 | 0.025 | 0.025 | 0.12  | 0.04 | 0.12 |
| 14-Sep-05 | 0.025  | 0.025 | 0.14  | 0.025 | 0.14  | 0.11  | 0.14  | 0.09 | 0.14 |
| 28-Sep-05 | 0.06   | 0.025 | 0.025 | 0.025 | 0.07  | 0.025 | 0.05  | 0.04 | 0.07 |
| 11-Oct-05 | 0.025  | 0.06  | 0.08  | 0.1   | 0.09  | 0.12  | 0.1   | 0.08 | 0.12 |
| 27-Oct-05 | 0.025  | 0.025 | 0.06  | 0.11  | 0.11  | 0.13  | 0.13  | 0.08 | 0.13 |
| 9-Nov-05  | 0.025  | 0.10  | 0.08  | 0.09  | 0.13  | 0.10  | 0.10  | 0.09 | 0.13 |
| 23-Nov-05 | missed | 0.07  | 0.07  | 0.13  | 0.09  | 0.14  | 0.12  | 0.10 | 0.14 |
| 6-Dec-05  | 0.94   | 0.06  | 0.06  | 0.11  | 0.14  | 0.13  | 0.12  | 0.22 | 0.94 |
| 20-Dec-05 | 0.05   | 0.05  | 0.07  | 0.09  | 0.025 | 0.025 | 0.06  | 0.05 | 0.09 |
| 3-Jan-06  | 0.07   | 0.08  | 0.05  | 0.025 | 0.07  | 0.025 | 0.08  | 0.06 | 0.08 |
| 17-Jan-06 | missed | 0.10  | 0.08  | 0.09  | 0.09  | 0.12  | 0.07  | 0.09 | 0.12 |
| 31-Jan-06 | missed | 0.025 | 0.06  | 0.025 | 0.07  | 0.06  | 0.18  | 0.07 | 0.18 |
| 15-Feb-06 | 0.025  | 0.025 | 0.09  | 0.12  | 0.15  | 0.08  | 0.08  | 0.08 | 0.15 |
| 28-Feb-06 | 0.025  | 0.025 | 0.07  | 0.025 | 0.025 | 0.025 | 0.025 | 0.03 | 0.07 |
| 14-Mar-06 | 0.06   | 0.07  | 0.49  | 0.025 | 0.025 | 0.025 | 0.07  | 0.11 | 0.49 |
| 28-Mar-06 | 0.025  | 0.025 | 0.025 | 0.025 | 0.025 | 0.025 | 0.025 | 0.03 | 0.03 |
| 11-Apr-06 | 0.025  | 0.025 | 0.025 | 0.025 | 0.05  | 0.025 | 0.025 | 0.03 | 0.05 |
| 25-Apr-06 | 0.08   | 0.11  | 0.10  | 0.21  | 0.13  | 0.18  | 0.23  | 0.15 | 0.23 |
| 9-May-06  | 0.06   | 0.07  | 0.08  | 0.11  | 0.06  | 0.08  | 0.025 | 0.07 | 0.11 |
| 23-May-06 | 0.025  | 0.18  | 0.08  | 0.09  | 0.11  | 0.11  | 0.11  | 0.10 | 0.18 |
| 6-Jun-06  | 0.025  | 0.07  | 0.07  | 0.08  | 0.025 | 0.05  | 0.06  | 0.05 | 0.08 |
| mean      | 0.06   | 0.07  | 0.10  | 0.09  | 0.07  | 0.08  | 0.10  | 0.08 |      |
| max       | 0.94   | 0.18  | 0.49  | 0.21  | 0.19  | 0.18  | 0.23  |      | 0.94 |

Table 10. Annual Summary of 10 m Ammonia Nitrogen

### 5.6 Total Suspended Solids

The measured values of TSS over the entire year are presented in Tables 11 and 12. The EQL for the analysis is 1 mg/L (or sometimes 2 mg/L if the sample is split in the lab for duplicate analysis). Samples which were below the EQL have been assigned values of (EQL/2), either 0.5 or 1.0 as appropriate) for statistical purposes, and are shaded green. Throughout the year there were 5 of 358 samples that were below EQL. These were all at station B2 in the Outer Harbour.

Overall, the TSS values decreases from quarter to quarter. This is exactly the opposite trend seen in the first year of the study. The mean over all samples in the fifth quarter (summer) was approximately 11.1 mg/L, which compares to approximately 9.5 mg/L in the sixth quarter (fall), 7.4 mg/L in the seventh quarter (winter), and 5.1 mg/L in the

eighth (summer) quarter. There were some elevated values associated with the spring bloom in March but the values were not as high as those experienced in August. The August high values appear to be associated with a period of relatively low flushing (dry weather with relatively light wind), and increased productivity as seen in the fluorescence data.

There appears to be some evidence of coherent spatial variability. On average, the lowest values tend to occur in the Outer Harbour at B2 and the highest values in the Narrows and southern Basin. For this year the site mean values indicate that the highest values were at F2 (9.8 mg/L) with the second highest at EE2 (9.1 mg/L). This compares with the first year where max values were at E2 and H2. However there is quite a bit of variability. The survey maximum values have occurred at every site. On average, the concentrations are lower at B2 (6.1 mg/L), but there are weeks where the B2 values are amongst the highest in the survey. A preliminary look suggests that high values at B2 may be associated with wind events.

| 1 m       | B2     | D2   | EE2  | E2   | F2   | G2   | H2   | mean | max  |
|-----------|--------|------|------|------|------|------|------|------|------|
| 21-Jun-05 | 8.7    | 3.8  | 8.8  | 6.8  | 12.0 | 17.0 | 12.0 | 9.9  | 17.0 |
| 5-Jul-05  | 7.2    | 4.4  | 15.0 | 3.2  | 13.0 | 9.3  | 12.0 | 9.2  | 15.0 |
| 19-Jul-05 | 1.0    | 9.5  | 14.0 | 8.8  | 9.0  | 7.7  | 15.0 | 10.7 | 15.0 |
| 3-Aug-05  | 10.0   | 8.4  | 13.0 | 11   | 22.0 | 12.0 | 13.0 | 12.8 | 22.0 |
| 16-Aug-05 | 8.4    | 17.0 | 13.0 | 14   | 17.0 | 16.0 | 4.2  | 12.8 | 17.0 |
| 30-Aug-05 | 4.4    | 11.0 | 14.0 | 10   | 13.0 | 13.0 | 14.0 | 11.3 | 14.0 |
| 14-Sep-05 | 6.6    | 14.0 | 11.0 | 13   | 8.3  | 9.1  | 11.0 | 10.4 | 14.0 |
| 28-Sep-05 | 13.0   | 12.0 | 11.0 | 13.0 | 6.0  | 5.0  | 7.0  | 9.6  | 13.0 |
| 11-Oct-05 | 10.0   | 10.0 | 6.0  | 7.0  | 10.0 | 13.0 | 11.0 | 9.6  | 13.0 |
| 27-Oct-05 | 1.0    | 6.0  | 18.0 | 9.0  | 16.0 | 10.0 | 8.0  | 9.7  | 18.0 |
| 9-Nov-05  | 14.0   | 9.0  | 11.0 | 14.0 | 35.0 | 1.0  | 7.0  | 13.0 | 35.0 |
| 23-Nov-05 | missed | 9.0  | 10.0 | 5.0  | 6.0  | 6.0  | 12.0 | 8.0  | 12.0 |
| 6-Dec-05  | 2.0    | 8.0  | 4.0  | 8.0  | 5.0  | 4.0  | 5.0  | 5.1  | 8.0  |
| 20-Dec-05 | 9.0    | 6.0  | 5.0  | 7.0  | 6.0  | 8.0  | 5.0  | 6.6  | 9.0  |
| 3-Jan-06  | 4.0    | 7.0  | 8.0  | 5.0  | 6.0  | 9.0  | 8.0  | 6.7  | 9.0  |
| 17-Jan-06 | missed | 3.0  | 6.0  | 7.0  | 7.0  | 8.0  | 8.0  | 6.5  | 8.0  |
| 31-Jan-06 | missed | 3.0  | 4.0  | 7.0  | 11.0 | 9.0  | 7.0  | 6.8  | 11.0 |
| 15-Feb-06 | 4.0    | 3.0  | 6.0  | 6.0  | 5.0  | 7.0  | 6.0  | 5.3  | 7.0  |
| 28-Feb-06 | 5.0    | 6.0  | 9.0  | 5.0  | 8.0  | 9.0  | 7.0  | 7.0  | 9.0  |
| 14-Mar-06 | 8.0    | 12.0 | 13.0 | 4.0  | 14.0 | 14.0 | 13.0 | 11.1 | 14.0 |
| 28 Mar 06 | 3.0    | 5.0  | 8.0  | 6.0  | 7.0  | 8.0  | 10.0 | 6.7  | 10.0 |
| 11 Apr 06 | 5.0    | 4.0  | 7.0  | 7.0  | 7.0  | 6.0  | 8.0  | 6.3  | 8.0  |
| 25 Apr 06 | 0.5    | 9.0  | 7.0  | 4.0  | 7.0  | 1.0  | 5.0  | 4.8  | 9.0  |
| 9 May 06  | 0.5    | 1.0  | 2.0  | 4.0  | 5.0  | 6.0  | 4.0  | 3.2  | 6.0  |
| 23 May 06 | 3.0    | 4.0  | 1.0  | 4.0  | 1.0  | 2.0  | 3.0  | 2.6  | 4.0  |
| 6 Jun 06  | 6.0    | 11.0 | 7.0  | 5.0  | 6.0  | 5.0  | 10.0 | 7.1  | 11.0 |
| mean      | 5.8    | 7.5  | 8.9  | 7.5  | 10.1 | 8.3  | 8.7  | 8.1  |      |
| max       | 14.0   | 17.0 | 18.0 | 14.0 | 35.0 | 17.0 | 15.0 |      | 35.0 |

Table 11. Annual summary of 1 m TSS values

| 10 m      | B2     | D2   | EE2  | E2   | F2   | G2   | H2   | mean | max  |
|-----------|--------|------|------|------|------|------|------|------|------|
| 21-Jun-05 | 4.9    | 8.1  | 9.3  | 9.2  | 7.8  | 9.3  | 5.3  | 7.7  | 9.3  |
| 05-Jul-05 | 5.4    | 6.4  | 9.7  | 14.0 | 5.4  | 7.1  | 8.9  | 8.1  | 14.0 |
| 19-Jul-05 | 1.0    | 26.0 | 13.0 | 5.4  | 8.2  | 18.0 | 16.0 | 14.4 | 26.0 |
| 03-Aug-05 | 9.6    | 12.0 | 14.0 | 25.0 | 20.0 | 12.0 | 8.6  | 14.5 | 25.0 |
| 16-Aug-05 | 9.8    | 6.3  | 18.0 | 9.4  | 10.0 | 17.0 | 16.0 | 12.4 | 18.0 |
| 30-Aug-05 | 6.8    | 11.0 | 8.4  | 12.0 | 12.0 | 14.0 | 16.0 | 11.5 | 16.0 |
| 14-Sep-05 | 9.7    | 11.0 | 9.0  | 8.8  | 7.5  | 16.0 | 7.3  | 9.9  | 16.0 |
| 28-Sep-05 | 14.0   | 14.0 | 4.0  | 1.0  | 5.0  | 9.0  | 8.0  | 7.9  | 14.0 |
| 11-Oct-05 | 7.0    | 4.0  | 14.0 | 10.0 | 11.0 | 9.0  | 10.0 | 9.3  | 14.0 |
| 27-Oct-05 | 1.0    | 10.0 | 19.0 | 5.0  | 17.0 | 8.0  | 8.0  | 9.7  | 19.0 |
| 09-Nov-05 | 18.0   | 10.0 | 9.0  | 33.0 | 37.0 | 11.0 | 10.0 | 18.3 | 37.0 |
| 23-Nov-05 | missed | 9.0  | 10.0 | 8.0  | 5.0  | 8.0  | 6.0  | 7.7  | 10.0 |
| 06-Dec-05 | 5.0    | 7.0  | 5.0  | 4.0  | 8.0  | 6.0  | 8.0  | 6.1  | 8.0  |
| 20-Dec-05 | 5.0    | 4.0  | 6.0  | 7.0  | 8.0  | 7.0  | 6.0  | 6.1  | 8.0  |
| 03-Jan-06 | 8.0    | 4.0  | 10.0 | 6.0  | 10.0 | 6.0  | 10.0 | 7.7  | 10.0 |
| 17-Jan-06 | missed | 4.0  | 6.0  | 6.0  | 9.0  | 8.0  | 7.0  | 6.7  | 9.0  |
| 31-Jan-06 | missed | 7.0  | 6.0  | 6.0  | 14.0 | 8.0  | 9.0  | 8.3  | 14.0 |
| 15-Feb-06 | 4.0    | 4.0  | 5.0  | 7.0  | 6.0  | 8.0  | 7.0  | 5.9  | 8.0  |
| 28-Feb-06 | 7.0    | 7.0  | 9.0  | 7.0  | 11.0 | 9.0  | 7.0  | 8.1  | 11.0 |
| 14-Mar-06 | 10.0   | 10.0 | 16.0 | 13.0 | 9.0  | 11.0 | 10.0 | 11.3 | 16.0 |
| 28-Mar-06 | 4.0    | 7.0  | 10.0 | 9.0  | 9.0  | 8.0  | 6.0  | 7.6  | 10.0 |
| 11-Apr-06 | 7.0    | 8.0  | 10.0 | 7.0  | 4.0  | 10.0 | 7.0  | 7.6  | 10.0 |
| 25-Apr-06 | 4.0    | 5.0  | 2.0  | 5.0  | 6.0  | 6.0  | 7.0  | 5.0  | 7.0  |
| 09-May-06 | 0.5    | 4.0  | 4.0  | 3.0  | 5.0  | 4.0  | 4.0  | 3.5  | 5.0  |
| 23-May-06 | 1.0    | 2.0  | 2.0  | 2.0  | 1.0  | 2.0  | 4.0  | 2.0  | 4.0  |
| 06-Jun-06 | 3.0    | 3.0  | 14.0 | 4.0  | 3.0  | 3.0  | 3.0  | 4.7  | 14.0 |
| mean      | 6.3    | 7.8  | 9.3  | 8.7  | 9.6  | 9.0  | 8.3  | 8.5  |      |
| max       | 18.0   | 26.0 | 19.0 | 33.0 | 37.0 | 18.0 | 16.0 |      | 37.0 |

Table 12. Annual summary of 10 m TSS values

#### 5.7 Metals

In the sixth quarter (survey 73, 23 November) the low level metals scan was discontinued. This was in response to recommendations made in Quarterly Report 4. The analysis was inadequately resolving metals concentrations in the harbour and an alternative procedure with higher resolution is being developed. Therefore, in this year, metals data exist for only the fifth quarter and the first four of the six detailed ("chem") surveys in the sixth quarter. The metal scan analysis includes a suite of 25 metals (Table 1). There are eight of these with guidelines established by the Halifax Harbour Task Force, these are: cadmium, chromium, copper, lead, manganese, mercury, nickel and zinc. While mercury has a HHTF guideline it is not measured in the metal scan, so there are seven metals discussed here. In addition, two of the seven metals, copper (EQL  $20\mu g/L$ , guideline 2.9  $\mu g/L$ ) and nickel (EQL  $20 \mu g/L$ , guideline 8.3  $\mu g/L$ ) have EQL

values greater than the guidelines so concentrations in excess of the guidelines could go undetected.

In the period sampled there have been a total of 1043 independent determinations of metals concentrations of interest. Of these 78 have resulted in detectable concentrations for an overall data return of approximately 7.5%. This rate is significantly higher than in the first year of sampling. All seven metals have been detected in at least one sample in year two. A summary of the metal scan results is presented in Tables 13 through 17. Any value that exceeds the guideline in the tables is highlighted in red. Overall there are 6 values in excess of the applicable guidelines, three for zinc and one each for copper, lead and nickel. Note that the detection limits for copper and nickel are much higher than the applicable water quality guideline, so any detectable value exceeds the guideline.

There were three "events" of note during the sampling period. These are discussed in quarterly reports 4 and 5. Two were individual surveys with relatively elevated metals concentration. The first (16 August 2005) had some elevated metals, including two guideline exceedences, with a hint of a potential point source. The second (11 October 2005) had high metals primarily located in the Narrows, generally associated with a freshwater lens, the result of an extremely large rainfall event. In addition to these individual surveys, almost all samples in the four surveys from 14 September thru 27 October 2005 had uniformly high zinc values. Over the whole observation period (149 zinc samples) there were 54 detectable levels or 36% (Table 13). Over the four surveys with elevated zinc 87.5% of samples had detectable levels. For comparison, in the first year 3% of samples had detectable zinc levels. The values are generally just above the detection limit of 50 ug/L and there were only three exceedences of the 86 ug/L guideline. There is nothing obvious in the spatial distribution of zinc to indicate a hotspot. This would be expected if there were a point source. There is also nothing in the other data sets, including the analysis for other metal constituents, to indicate anything particularly unusual oceanographically or with overall sewage loads. There is no known reason for this large scale extended increase in zinc levels but it seems that there must have been some, heretofore undefined, extraordinary source of zinc. Large scale addition of cathodic protection (addition of zinc anodes) on some harbour structures might be investigated.

| Zinc        | $EQL = 50 \mu g/L$ : Guidel | ine=86 µg/L |          |
|-------------|-----------------------------|-------------|----------|
| Survey Date | Concentration (µg/L)        | Site        | Depth(m) |
| 16-Aug-05   | 68                          | B2          | 10       |
|             | 180                         | D2          | 1        |
| 14-Sep-05   | 53                          | B2          | 1        |
|             | 55                          | B2          | 10       |
|             | 54                          | D2          | 1        |
|             | 51                          | D2          | 10       |
|             | 53                          | EE2         | 1        |
|             | 56                          | EE2         | 10       |
|             | 62                          | E2          | 1        |
|             | 54                          | E2          | 10       |
|             | 51                          | F2          | 1        |
|             | 61                          | G2          | 1        |
|             | 57                          | H2          | 1        |
| 28-Sep-05   | 56                          | B2          | 1        |
|             | 53                          | B2          | 10       |
|             | 50                          | D2          | 1        |
|             | 60                          | D2          | 10       |
|             | 51                          | E2          | 1        |
|             | 54                          | E2          | 10       |
|             | 54                          | EE2         | 1        |
|             | 57                          | EE2         | 10       |
|             | 58                          | F2          | 1        |
|             | 63                          | F2          | 10       |
|             | 57                          | G2          | 1        |
|             | 56                          | G2          | 10       |
|             | 70                          | H2          | 1        |
|             | 53                          | H2<br>H2    | 10       |
|             | 53                          | DC          | 1        |
|             | 53                          | DC (DUP)    | 1        |
|             | 57                          | F2(QA/QC)   | 1        |
| 11-Oct-05   | 57                          | B2          | 1        |
| 11 000 00   | 53                          | B2<br>B2    | 10       |
|             | 57                          | D2          | 1        |
|             | 50                          | D2          | 10       |
|             | 68                          | E2          | 1        |
|             | 55                          | E2          | 10       |
|             | 62                          | EE2         | 1        |
|             | 52                          | F2          | 1        |
|             | 52                          | F2          | 10       |
|             | 51                          | G2          | 1        |
|             | 53                          | H2          | 1        |
|             | 51                          | H2<br>H2    | 10       |
|             | 51                          | H2 (QA/QC)  | 1        |
| 27-Oct-05   | 72                          | D2          | 10       |
| 27-001-05   | 99                          | D2<br>D2    | 1        |
|             | 86                          | E2          | 10       |
|             | 58                          | E2          | 1        |
|             | 68                          | EE2         | 10       |
|             | 57                          | EE2         | 10       |
|             | 71                          | F2          | 10       |
|             | 62                          | F2          | 1        |
|             | 60                          | G2          | 10       |
|             | 72                          | G2<br>G2    | 1        |
| Ţ           | 1 72                        | 02          | I *      |

Table 13. Zinc levels in quarters five and six (until 23 November 2006). Zinc EOL = 50 ug/L: Guideline=86 ug/L

| <b>Zinc</b> EQL = $50 \mu g/L$ : Guideline= $86 \mu g/L$ |                      |            |          |  |  |  |
|--|----------------------|------------|----------|--|--|--|
| Survey Date  | Concentration (µg/L) | Site       | Depth(m) |  |  |  |
|  | 68                   | H2         | 1        |  |  |  |
|  | 64                   | H2 (dup)   | 1        |  |  |  |
|  | 51                   | E2 (QA/QC) | 1        |  |  |  |
| 9-Nov-05   | 67                   | D2         | 1        |  |  |  |
|  | 51                   | EE2        | 10       |  |  |  |
|  | 56                   | H2         | 1        |  |  |  |

Aside from zinc, the most frequently detected metal is manganese (Table 14), which has an EQL of 20  $\mu$ g/L. There was manganese detected in 14 out of 149 independent samples, or in 9.4% of samples. The values generally range from 20-40  $\mu$ g/L, except for two higher values on the 11 October 2005 survey. All observations are below the guideline of 100  $\mu$ g/L.

Table 14. Manganese levels in quarters five and six (until 23 November 2006). **Manganese** EOL = 20 ug/L: Guideline=100 ug/L

| Survey DateConcentration ( $\mu$ g/L)SiteDepth(m)5-Jul-0532F213-Aug-0521D21032F2116-Aug-0533E21021EE2130G21044E2 (QA/QC)111-Oct-0560E2134EE2122G2129H2127-Oct-0532EE21032E2 (QA/QC)19-Nov-0525D2124EE210  | wianganese  | <b>Manganese</b> EQL = $20 \mu g/L$ : Guideline=100 $\mu g/L$ |            |          |  |  |  |
|---|-------------|---|------------|----------|--|--|--|
| $\begin{array}{c c c c c c c c c c c c c c c c c c c $  | Survey Date | Concentration (µg/L)  | Site       | Depth(m) |  |  |  |
| $\begin{array}{c c c c c c c c c c c c c c c c c c c $  | 5-Jul-05    | 32  | F2         | 1        |  |  |  |
| $\begin{array}{c ccccccccccccccccccccccccccccccccccc$   | 3-Aug-05    | 21  | D2         | 10       |  |  |  |
| 21         EE2         1           30         G2         10           44         E2 (QA/QC)         1           11-Oct-05         60         E2         1           34         EE2         1           43         F2         1           22         G2         1           29         H2         1           27-Oct-05         32         EE2         10           32         E2 (QA/QC)         1           9-Nov-05         25         D2         1 | _           | 32  | F2         | 1        |  |  |  |
| $\begin{array}{ c c c c c c c c c c c c c c c c c c c$  | 16-Aug-05   | 33  | E2         | 10       |  |  |  |
| 44         E2 (QA/QC)         1           11-Oct-05         60         E2         1           34         EE2         1           43         F2         1           22         G2         1           29         H2         1           27-Oct-05         32         EE2         10           32         E2 (QA/QC)         1           9-Nov-05         25         D2         1   |             | 21  | EE2        | 1        |  |  |  |
| 11-Oct-05         60         E2         1           34         EE2         1           43         F2         1           22         G2         1           29         H2         1           27-Oct-05         32         EE2         10           32         E2 (QA/QC)         1         1           9-Nov-05         25         D2         1   |             | 30  | G2         | 10       |  |  |  |
| 34         EE2         1           43         F2         1           22         G2         1           29         H2         1           27-Oct-05         32         EE2         10           32         E2 (QA/QC)         1         1           9-Nov-05         25         D2         1   |             | 44  | E2 (QA/QC) | 1        |  |  |  |
| 43         F2         1           22         G2         1           29         H2         1           27-Oct-05         32         EE2         10           32         E2 (QA/QC)         1           9-Nov-05         25         D2         1  | 11-Oct-05   | 60  | E2         | 1        |  |  |  |
| 22         G2         1           29         H2         1           27-Oct-05         32         EE2         10           32         E2 (QA/QC)         1           9-Nov-05         25         D2         1  |             | 34  | EE2        | 1        |  |  |  |
| 29         H2         1           27-Oct-05         32         EE2         10           32         E2 (QA/QC)         1           9-Nov-05         25         D2         1  |             | 43  | F2         | 1        |  |  |  |
| 27-Oct-05         32         EE2         10           32         E2 (QA/QC)         1           9-Nov-05         25         D2         1  |             | 22  | G2         | 1        |  |  |  |
| 32         E2 (QA/QC)         1           9-Nov-05         25         D2         1  |             | 29  | H2         | 1        |  |  |  |
| 9-Nov-05 25 D2 1  | 27-Oct-05   | 32  | EE2        | 10       |  |  |  |
|   |             | 32  | E2 (QA/QC) | 1        |  |  |  |
| 24 EE2 10   | 9-Nov-05    | 25  | D2         | 1        |  |  |  |
|   |             | 24  | EE2        | 10       |  |  |  |

Overall there were six samples with detectable levels of chromium (>20  $\mu$ g/L), five of which occurred on the unusual 16 August and 11 October surveys. The values were generally between 20-30  $\mu$ g/L with no values above the guideline level of 50  $\mu$ g/L.

Table 15. Chromium levels in quarters five and six (until 23 November 2006). Chromium EQL = 20 ug/L: Guideline=50 ug/L

| Chronnum    | $LQL = 20 \ \mu g/L$ . Outdefine=. | σμε  |          |
|-------------|------------------------------------|------|----------|
| Survey Date | Concentration (µg/L)               | Site | Depth(m) |
| 19-Jul-05   | 21                                 | D2   | 1        |
| 16-Aug-05   | 31                                 | D2   | 1        |
|             | 30                                 | D2   | 10       |
|             | 32                                 | E2   | 1        |
| 11-Oct-05   | 23                                 | E2   | 1        |
|             | 22                                 | E2   | 10       |

Cadmium, copper, lead and nickel all had detectable levels in single samples. The values of copper, lead and nickel all exceeded guidelines.

Table 16. Cadmium levels in guarters five and six (until 23 November 2006). Cadmium FOL 3 ug/I · Guideline-9 3 ug/I

| Cauimum     | EQL $5 \mu g/L$ . Outdefine $-9.5$ | µg/L |          |
|-------------|------------------------------------|------|----------|
| Survey Date | Concentration (µg/L)               | Site | Depth(m) |
| 11-Oct-05   | 4                                  | E2   | 1        |

Table 17. Copper levels in quarters five and six (until 23 November 2006).  $EOL = 20 \mu g/L$ : Guideline=2.9  $\mu g/L$ Conner

| Copper      | $LQL = 20 \mu g/L$ . Outdoning | <i>C=2.7</i> μ <i>G</i> /L |          |
|-------------|--------------------------------|----------------------------|----------|
| Survey Date | Concentration (µg/L)           | Site                       | Depth(m) |
| 16 Aug 05   | 22                             | D2                         | 1        |

Table 18. Lead levels in quarters five and six (until 23 November 2006).

| Lead        | EQL = 5 $\mu$ g/L: Guideline=5.6 $\mu$ g/L |      |          |  |
|-------------|--|------|----------|--|
| Survey Date | Concentration (µg/L)                       | Site | Depth(m) |  |
| 11-Oct-05   | 6  | E2   | 1        |  |

Table 19. Nickel levels in guarters five and six (until 23 November 2006).

| Nickel      | $EQL = 20 \ \mu g/L$ : Guideline | e=8.3 µg/L |          |
|-------------|----------------------------------|------------|----------|
| Survey Date | Concentration (µg/L)             | Site       | Depth(m) |
| 14-Sep-05   | 20                               | G2         | 10       |

Copper has been identified as a "key" contaminant (i.e. the concentration in the sewage effluent is the highest compared to the environmental guideline, so it is most likely to be violated by sewage contamination) and is under-resolved by the current analysis. This, and the general under-resolution of metals concentrations, has lead to ongoing discussion. As input to this discussion, three test samples were taken at a depth of 1 m on 30 August. These were analyzed with a more detailed scan having an EQL of  $1 \mu g/L$ . These results are shown in Table 20. Of the three samples only one had a detectable level of copper  $(1.3 \mu g/L)$  at G2. This is relatively consistent with previous observations in the Harbour (Dalziel et al., 1989), though the maximum observed in that survey is  $0.9 \ \mu g/L$ .

| L L         | 11  | - ·  | 0 /      |
|-------------|---|------|----------|
| HR Copper   | $EQL = 1 \mu g/L$ : Guideline=2.9 $\mu g/L$ |      |          |
| Survey Date | Concentration (µg/L)                        | Site | Depth(m) |
| 30-Aug-05   | 1.3   | G2   | 1        |
|             | <1  | B2   | 1        |
|             | <1  | EE2  | 1        |

Table 20. High resolution Copper analysis (30 August 2005) Cuidal

The remaining metals for which no guidelines exist include boron, lithium, strontium, titanium and uranium. These metals are regularly detected, and have quite consistent concentrations across all samples and all surveys. Typical concentrations are: boron (4000  $\mu$ g/L), lithium (180  $\mu$ g/L), strontium (6300  $\mu$ g/L), titanium (70  $\mu$ g/L), and uranium  $(3.2 \mu g/L)$ . Other metals show up sporadically, these are documented in the weekly reports/data files.

The resolution of metals concentrations in the harbour has been recognized as an issue and options for modifying the program to obtain higher resolution are bring developed.

# 6 Summary and Action Items

For each item, a brief statement of summary is provided along with any changes that occurred during the quarter, and action items resulting from discussions of the issues with the Harbour Solution Project Team. These items reflect issues arising in this quarter as well as issues carried forward from previous quarterly reports. Issues from previous reports are identified as "ongoing", and are listed with the number of the quarterly report in which they first occurred. These issues may include issues deferred until a later date, items in progress but not completed, or longer term items requiring continuing consideration.

### 6.1 Reporting

### Weekly Reports

*Summary Statement* – The weekly report analysis/presentation has been refined and is essentially in final form. There may be periodic changes required to accommodate any changes in data collection.

### Changes None

*Action* Continued review/adjustment of reports to reflect program changes.

### Quarterly Reports

*Summary Statement* – The quarterly report discussion is limited to the data of that quarter. Every fourth quarterly report includes a section reviewing the data over the last year. There remains a future reporting issue of comparison of data between years. The documentation of sampling/sample handling/lab procedures/ data analysis remains incomplete.

### Changes - None

Action

- 1. Continued development of quarterly report content and format, with respect to project requirements.
- 2. Consideration of reporting implication of inter-annual data comparison.
- 3. Outstanding item (QR#1): Complete documentation of sampling and analysis methods along with QA/QC procedures for inclusion in the project binder.

## 6.2 Sampling Program

*Summary Statement* – Sampling continues as per the end of the seventh quarter. There is a potential bias being introduced in the NW Arm based on selection of sampling routes.

Changes -- none

Action

- 1. Continued analysis of sampling scheme with respect to sample bias versus boat travel time with adjustment of scheduling to improve efficiency as dictated. Particularly with respect to sample scheduling in the NW Arm.
- 2. Continued consideration of modification to the analysis suite to include/improve/remove some parameters (see sections on measured parameters below).
- 3. Outstanding item (QR#3): Consider additional/or substituted sampling sites to address Herring Cove (Hospital Point) STP and Tribune Head outfall and/or recreational area issues. Additional sampling around Hospital Point will begin next quarter, closer to the commissioning of the STP (last of the three plants to be commissioned).

## 6.3 Water Quality Parameters

## Fecal Coliform

*Summary Statement* – The existing variable sample resolution scheme resulted one outof-range value in week 98 (2 May) at E2 at 1 m for this quarter. The seasonally adjusted variable resolution scheme discussed last quarter has been rejected based on the potential loss of resolution on the lower detection limit.

The current CCME guidelines recommend enterococci over fecal coliform as a tracer of human waste contamination in salt water. There are several practical reasons for continuing to monitor fecal coliform including historical continuity, and consistency with WWTP monitoring procedures. The trend toward enterococci will likely continue and the monitoring program should recognize that at some level.

Changes - None.

Action

Ongoing (QR#1): Consider inclusion of enterococci as an alternate and/or additional tracer.

## <u>Ammonia Nitrogen</u>

*Summary Statement* – There was 100% data return for this quarter. Ammonia Nitrogen has consistently been present at levels that are is at or slightly above the detection limit of

0.05 mg/L. There are periodic higher measurements that are up to about 10 times the detection limit. Overall, in this quarter, 59 % of samples had detectable levels of ammonium. Ammonia Nitrogen is an attractive tracer as it is routinely monitored in sewage treatment facilities and, therefore, has quantifiable source strength in sewage. Recognizing nitrogen as the key nutrient in marine systems, and the potential importance that nutrients have in the Harbour oxygen dynamics, additional species of nitrogen continue to be considered for monitoring.

The BBPMP monitors nutrients at their site in Bedford Basin, including nitrate, silicate and phosphate. There were discussions about collecting samples throughout the harbour for additional nutrients, however, BBPMP did not have the resources for this analysis.

Changes – None.

Action

1. Ongoing (QR#1): Consider monitoring more nitrogen species.

## CBOD<sub>5</sub>

Summary Statement – Based on recommendations in QR#2,  $CBOD_5$  was dropped from regular analysis on 25 May 2005. Until that time there was an insignificant number of regular samples with detectable  $CBOD_5$  at the 5 mg/L level.  $CBOD_5$  has been retained as a tracer for the supplemental sampling program.

Changes - None

Action - None

### **Total Suspended Solids**

Summary Statement – The survey averaged TSS concentrations ranged from 2.3-7.1 mg/L over the quarter. In total there were three values below the current detection limit of 1 mg/L at site B2, in the Outer Harbour.

Changes – None

Action – None

### **Total Oils and Grease**

*Summary Statement* — Based on recommendations in QR #5, Total Oils and Grease was dropped from regular analysis on 23 November 2005, survey #75, due to lack of detection. It is retained in supplemental sample analysis.

Changes - None

Action - None

## <u>Metals</u>

*Summary Statement* – Based on recommendations in QR #2, the low resolution metals scan was dropped from regular analysis on 23 November 2006, survey #75, due to lack of detection.

Changes – None

Action – Develop a modified sampling protocol for metals based on previously discussed modifications (QR#2, Section 4.6). This aim is to resolve the existing metals concentrations in the Harbour (Dalziel et al. 1989) at a resolution in time and space compatible with the scope of the project. As of this writing, a modified metals analysis has been instituted starting on survey 111 (29 August 2006).

### **Fluorescence**

*Summary Statement* - Uncalibrated fluorescence provides a relative measure of chlorophyll and hence phytoplankton activity throughout the Harbour, but the absolute quantification of phytoplankton mass requires lab analysis of water samples. Phytoplankton dynamics is an important piece of the overall oxygen budget in the Harbour. The BBPMP collects water samples at their site in Bedford Basin and performs the required lab analyses to extend the utility of the fluorescence data. Discussions to investigate cooperation with the BBPMP to have chlorophyll analysis performed at selected HHWQMP sites throughout the Harbour, were not productive, due to lack of resources for the BBPMP. The HHWQMP data allows for the gross identification of phytoplankton activity and is particularly useful in the interpretation of the DO data. The fluorescence data remains a very useful supplement to the BBPMP phytoplankton/chlorophyll data, as it gives an idea of spatial distribution of identified phytoplankton blooms.

Changes - None

Action – None

### **Dissolved Oxygen**

*Summary Statement* – To date, including this quarter, oxygen levels as measured in the program, are relatively high in surface waters, and chronically low in the deep water of Bedford Basin. This is consistent with the existing understanding that Bedford Basin is a fjord, in which depressed oxygen in bottom water is typical. The DO levels, except for the deep Basin water, with relatively rare exceptions, meet the guidelines set by the Harbour Task Force (Halifax Harbour Task Force. 1990).

In situ oxygen measurements are particularly sensitive to a variety of factors and there is some discrepancy between the HHWQMP profile data and data collected from other sources (i.e. other instruments deployed by HHWQMP, periodic water samples analyzed by Winkler titration, and the monitoring data of BBPMP in Bedford Basin). In general, the measured DO profiles have been somewhat lower than data obtained with other instruments and by Winkler titration; however there are significant uncertainties associated with those values as well. In previously analyses the HHWQMP data was reported as being somewhat higher than the BBPMP data. However in this quarter, the HHWQMP data corresponds reasonably well with, but is slightly lower than, the BBPMP data. This likely reflects the fact that the BBPMP data is now corrected to reflect its ground truth samples, raising questions about the previous comparisons with seemingly uncorrected data. Given this uncertainty and the fact that dissolved oxygen is perhaps the most important indicator of the health of a water body, it is important to insure the quality of the collected data. If sewage load is contributing significantly to oxygen depression in the Harbour it will be a critical parameter in future waste management decisions.

#### Changes - none

Action

- 1. Ongoing (QR#3) Continue dialogue with BIO (BBPMP) to coordinate sampling and maximize cross comparison of data for ground truth purposes.
- 2. Ongoing (QR#1) Consider alternate ground-truthing procedures, including Winkler titration or laboratory instruments.
- 3. Institute discussions with other parties (e.g. Dalhousie Oceanography) regarding potential calibration/verification procedures.

## 7 References

- CCME, 1999. Canadian water quality guidelines for the protection of aquatic life: In: Canadian environmental quality guidelines, 1999, Canadian Council of Ministers of the Environment, Winnipeg.
- Dalziel, J.A., P.A. Yeats and D.H. Loring (1989). Dissolved and particulate trace metal distributions in Halifax Harbour, In: H.B. Nicholls (ed.), Investigations of Marine Environmental Quality in Halifax Harbour. Can. Tech. Rep. Fish. Aquat. Sci. 1693.
- Halifax Harbour Task Force. (1990). Halifax Harbour Task Force Final Report. Prepared for Nova Scotia Department of Environment, R. Fournier ed.

Health and Welfare Canada (1992). Guidelines for Canadian Recreational Water Quality.

Hurlbut, S., A. Isenor, J.M. MacNeil and B. Taylor (1990). Residual Circulation in Halifax Inlet and its Impact on Water Quality, report prepared by ASA Consulting Ltd. for Nova Scotia Department of the Environment.

Jordan, F. (1972), Oceanographic Data of Halifax Inlet", BIO data series, B1-D-72-8.

- JWL and COA (2004 2005). Halifax Harbour Waster Quality Monitoring Program, Weekly and Quarterly Reports 2004 to 2008, report to the Halifax Regional Municipality, Harbour Solutions Project. <u>http://www.halifax.ca/harboursol/waterqualitydata.html</u>
- USEPA (1985). <u>Rates Constants, and Kinetics Formulations in Surface Water Quality</u> <u>Modeling</u> (Second Edition). EPA 600385040.